

Document Title	Specification of Memory Mapping	
Document Owner	AUTOSAR	
Document Responsibility	AUTOSAR	
Document Identification No	128	
Document Classification	Standard	

Document Version	1.2.1
Document Status	Final
Part of Release	3.2
Revision	1

Document Change History		
		Change Description
1.2.1	AUTOSAR Administration	Legal disclaimer revised
1.2.0	AUTOSAR Administration	 MEMMAP003 changed: Application hint added for the handling of INLINE code implementation. Legal disclaimer revised
1.1.1	AUTOSAR Administration	Legal disclaimer revised
1.1.0	AUTOSAR Administration	 In MEMMAP004, all size postfixes for memory segment names were listed, the keyword 'BOOLEAN was added, taking into account the particular cases where boolean data need to be mapped in a particular segment. In MEMMAP004 and MEMMAP021, tables are defining the mapping segments associated to #pragmas instructions, adding some new segments to take into account some implementation cases Document meta information extended Small layout adaptations made
1.0.0	AUTOSAR Administration	Initial release
	1.2.1 1.2.0 1.1.1 1.1.0	1.2.1 AUTOSAR Administration 1.2.0 AUTOSAR Administration 1.1.1 AUTOSAR Administration 1.1.0 AUTOSAR Administration 1.1.0 AUTOSAR Administration



Disclaimer

This specification and the material contained in it, as released by AUTOSAR is for the purpose of information only. AUTOSAR and the companies that have contributed to it shall not be liable for any use of the specification.

The material contained in this specification is protected by copyright and other types of Intellectual Property Rights. The commercial exploitation of the material contained in this specification requires a license to such Intellectual Property Rights.

This specification may be utilized or reproduced without any modification, in any form or by any means, for informational purposes only.

For any other purpose, no part of the specification may be utilized or reproduced, in any form or by any means, without permission in writing from the publisher.

The AUTOSAR specifications have been developed for automotive applications only. They have neither been developed, nor tested for non-automotive applications.

The word AUTOSAR and the AUTOSAR logo are registered trademarks.

Advice for users

AUTOSAR Specification Documents may contain exemplary items (exemplary reference models, "use cases", and/or references to exemplary technical solutions, devices, processes or software).

Any such exemplary items are contained in the Specification Documents for illustration purposes only, and they themselves are not part of the AUTOSAR Standard. Neither their presence in such Specification Documents, nor any later documentation of AUTOSAR conformance of products actually implementing such exemplary items, imply that intellectual property rights covering such exemplary items are licensed under the same rules as applicable to the AUTOSAR Standard.



Table of Contents

1	Intro	oduction and functional overview	. 4
2	Acro	onyms and abbreviations	. 5
3	Rela	ated documentation	. 6
	3.1 3.2	Input documentsRelated standards and norms	
4	Cor	straints and assumptions	. 7
	4.1 4.2 4.3	Limitations Applicability to car domains Applicability to safety related environments	. 7
5	Dep	endencies to other modules	. 8
	5.1 5.1. 5.1.		. 8
6	Rec	uirements traceability	. 9
7	Ana	lysis	15
	7.1 7.2 7.3	Memory allocation of variables Memory allocation of constant variables Memory allocation of code	16
8	Fun	ctional specification	19
	8.1 8.2 8.2. 8.2.		19 19
9	API	specification	26
1(0 S	equence diagrams2	27
1	1 C	onfiguration specification	28
	11 1	Published Information	28



1 Introduction and functional overview

This document specifies mechanisms for the mapping of code and data to specific memory sections via memory mapping file. For many ECUs and microcontroller platforms it is of utmost necessity to be able to map code, variables and constants module wise to specific memory sections. Selection of important use cases:

Avoidance of waste of RAM

If different variables (8, 16 and 32 bit) are used within different modules on a 32 bit platform, the linker will leave gaps in RAM when allocating the variables in the RAM. This is because the microcontroller platform requires a specific alignment of variables and some linkers do not allow an optimization of variable allocation.

This waste of memory can be circumvented if the variables are mapped to specific memory sections depending on their size. This minimizes unused space in RAM.

Usage of specific RAM properties

Some variables (e.g. the RAM mirrors of the NVRAM Manager) must not be initialized after a power-on reset. It shall be possible to map them to a RAM section that is not initialized after a reset.

For some variables (e.g. variables that are accessed via bit masks) it improves both performance and code size if they are located within a RAM section that allows for bit manipulation instructions of the compiler. Those RAM sections are usually known as 'Near Page' or 'Zero Page'.

Usage of specific ROM properties

In large ECUs with external flash memory there is the requirement to map modules with functions that are called very often to the internal flash memory that allows for fast access and thus higher performance. Modules with functions that are called rarely or that have lower performance requirements are mapped to external flash memory that has slower access.

Usage of the same source code of a module for boot loader and application

If a module shall be used both in boot loader and application, it is necessary to allow the mapping of code and data to different memory sections.

A mechanism for mapping of code and data to memory sections that is supported by all compilers listed in chapter 3.1 is the usage of pragmas. As pragmas are very compiler specific, a mechanism that makes use of those pragmas in a standardized way has to be specified.

Support of Memory Protection

 The usage of hardware memory protection requires a separation of the modules variables into different memory areas. Internal variables are mapped into protected memory, buffers for data exchange are mapped into unprotected memory.



2 Acronyms and abbreviations

Abbreviation / Acronym:	Description:
BSW	Basic Software
ISR	Interrupt Service Routine
NVRAM	Non-Volatile RAM



3 Related documentation

3.1 Input documents

- [1] List of Basic Software Modules, AUTOSAR_BasicSoftwareModules.pdf
- [2] General Requirements on Basic Software Modules, AUTOSAR_SRS_General.pdf
- [3] AUTOSAR Basic Software Module Description Template, AUTOSAR_BSW_Module_Description.pdf
- [4] Cosmic C Cross Compiler User's Guide for Motorola MC68HC12, V4.5
- [5] ARM ADS compiler manual
- [6] GreenHills MULTI for V850 V4.0.5: Building Applications for Embedded V800, V4.0, 30.1.2004
- [7] TASKING for ST10 V8.5: C166/ST10 v8.5 C Cross-Compiler User's Manual, V5.16 C166/ST10 v8.5 C Cross-Assembler, Linker/Locator, Utilities User's Manual, V5.16
- [8] Wind River (Diab Data) for PowerPC Version 5.2.1: Wind River Compiler for Power PC - Getting Started, Edition 2, 8.5.2004 Wind River Compiler for Power PC - User's Guide, Edition 2, 11.5.2004
- [9] TASKING for TriCore TC1796 V2.0R1:TriCore v2.0 C Cross-Compiler, Assembler, Linker User's Guide, V1.2
- [10] Metrowerks CodeWarrior 4.0 for Freescale HC9S12X/XGATE (V5.0.25): Motorola HC12 Assembler, 2.6.2004 Motorola HC12 Compiler, 2.6.2004 Smart Linker, 2.4.2004

3.2 Related standards and norms

Not applicable.



4 Constraints and assumptions

4.1 Limitations

During specification of abstraction and validation of concept the compilers listed in chapter 3.1 have been considered. If any other compiler requires keywords that cannot be mapped to the mechanisms described in this specification this compiler will not be supported by AUTOSAR. In this case, the compiler vendor has to adapt its compiler.

The concepts described in this document do only apply to C compilers. C++ is not in scope of this version.

A dedicated pack-control of structures is not supported. Hence global set-up passed via compiler / linker parameters has to be used.

A dedicated alignment control of code, variables and constants is not supported. Hence affected objects shall be assigned to different sections or a global setting passed via compiler / linker parameters has to be used.

4.2 Applicability to car domains

No restrictions.

4.3 Applicability to safety related environments

No restrictions. The memory mapping file does not implement any functionality, only symbols and macros.

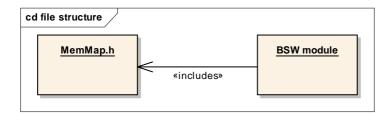


5 Dependencies to other modules

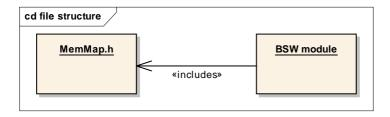
MEMMAP020: The SWS Memory Mapping is applicable for each AUTOSAR software module. Therefore the implementation of memory mapping file shall fulfil the implementation and configuration specific needs of each software module in a specific build scenario. See also <u>MEMMAP004</u>, <u>MEMMAP003</u>, <u>MEMMAP018</u> and <u>MEMMAP001MEMMAP008</u>.

5.1 File structure

5.1.1 Code file structure



5.1.2 Header file structure





6 Requirements traceability

Document: AUTOSAR General Requirements on Basic Software Modules

Requirement	Satisfied by
•	Not applicable
[BSW00344] Reference to link-time configuration	(Memory Mapping is specific per build
i a con j a con con con ga and	scenario)
	Not applicable
[BSW00404] Reference to post build time configuration	(Memory Mapping is specific per build
[DOVVOO+O+] Reference to post balla time configuration	scenario)
	Not applicable
[BSW00405] Reference to multiple configuration sets	(Memory Mapping is specific per build
[B57700405] Reference to multiple configuration sets	
	scenario)
IDOMOGO 451 Day as a sails time a saif as said as	Not applicable
[BSW00345] Pre-compile-time configuration	(Memory Mapping is specific per build
	scenario)
	Not applicable
[BSW159] Tool-based configuration	(Memory Mapping is specific per build
	scenario)
	Not applicable
[BSW167] Static configuration checking	(Memory Mapping is specific per build
	scenario)
	Not applicable
[BSW171] Configurability of optional functionality	(Memory Mapping is specific per build
	scenario)
	Not applicable
[BSW170] Data for reconfiguration of AUTOSAR SW-	(Memory Mapping is specific per build
Components	scenario)
	Not applicable
[BSW00380] Separate C-Files for configuration	(Memory Mapping is specific per build
parameters [approved]	scenario)
	Not applicable
[BSW00419] Separate C-Files for pre-compile time	
configuration parameters	(Memory Mapping is specific per build
	scenario)
[BSW00381] Separate configuration header file for pre-	Not applicable
compile time parameters	(Memory Mapping is specific per build
	scenario)
[BSW00412] Separate H-File for configuration	Not applicable
parameters	(Memory Mapping is specific per build
paramotoro	scenario)
	Not applicable
[BSW00383] List dependencies of configuration files	(Memory Mapping is specific per build
	scenario)
[BSW00384] List dependencies to other modules	MEMMAP020
	Not applicable
[BSW00387] Specify the configuration class of callback	(Memory Mapping is specific per build
function	scenario)
	Not applicable
[BSW00388] Introduce containers	(Memory Mapping is specific per build
[scenario)
	Not applicable
[RSW00380] Containers shall have names	
[BSW00389] Containers shall have names	(Memory Mapping is specific per build
IDOW/00001 Description and the field of the little of the	scenario)
[BSW00390] Parameter content shall be unique within	Not applicable
the module	(Memory Mapping is specific per build



Requirement	Satisfied by
•	scenario)
	Not applicable
[BSW00391] Parameter shall have unique names	(Memory Mapping is specific per build
	scenario)
	Not applicable
[BSW00392] Parameters shall have a type	(Memory Mapping is specific per build
[Betteroos] Faramotore shall have a type	scenario)
	Not applicable
[BSW00393] Parameters shall have a range	(Memory Mapping is specific per build
[DOW00095] Farameters shall have a range	scenario)
	Not applicable
[BSW00394] Specify the scope of the parameters	(Memory Mapping is specific per build
[b3vv00394] Specify the scope of the parameters	
	scenario)
[BSW00395] List the required parameters (per	Not applicable
parameter)	(Memory Mapping is specific per build
	scenario)
(DOMESSES) O. (1)	Not applicable
[BSW00396] Configuration classes	(Memory Mapping is specific per build
	scenario)
	Not applicable
[BSW00397] Pre-compile-time parameters	(Memory Mapping is specific per build
	scenario)
	Not applicable
[BSW00398] Link-time parameters	(Memory Mapping is specific per build
	scenario)
	Not applicable
[BSW00399] Loadable Post-build time parameters	(Memory Mapping is specific per build
•	scenario)
	Not applicable
[BSW00400] Selectable Post-build time parameters	(Memory Mapping is specific per build
	scenario)
[BSW00402] Published information	MEMMAP019
•	Not applicable
[BSW00375] Notification of wake-up reason	(Memory Mapping is not a BSW module)
	Not applicable
[BSW101] Initialization interface	(Memory Mapping is not a BSW module)
	Not applicable
[BSW00416] Sequence of Initialization	(Memory Mapping is not a BSW module)
	Not applicable
[BSW00406] Check module initialization	(Memory Mapping is not a BSW module)
	Not applicable
[BSW168] Diagnostic Interface of SW components	(Memory Mapping is not a BSW module)
[BSW00407] Function to read out published parameters	Not applicable (Memory Mapping is not a RSW module)
	(Memory Mapping is not a BSW module)
[BSW00423] Usage of SW-C template to describe BSW	Not applicable
modules with AUTOSAR Interfaces	(Memory Mapping is not a BSW module)
[BSW00424] BSW main processing function task	Not applicable
allocation	(Memory Mapping is not a BSW module)
[BSW00425] Trigger conditions for schedulable objects	Not applicable
[20.733 123] Trigger Schalastic for Schodalable Objects	(Memory Mapping is not a BSW module)
[BSW00426] Exclusive areas in BSW modules	Not applicable
[DOTTOOTZO] ENGLOSIVE AIGAS III DOTT IIIOUUIGS	(Memory Mapping is not a BSW module)
[PS\\\\00427] ISP description for PS\\\\ modules	Not applicable
[BSW00427] ISR description for BSW modules	(Memory Mapping is not a BSW module)
[BSW00428] Execution order dependencies of main	Not applicable
processing functions	(Memory Mapping is not a BSW module)
•	Not applicable
[BSW00429] Restricted BSW OS functionality access	(Memory Mapping is not a BSW module)
	1 (



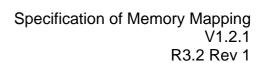
Requirement	Satisfied by
[BSW00431] The BSW Scheduler module implements	Not applicable
task bodies	(Memory Mapping is not a BSW module)
[BSW00432] Modules should have separate main	
processing functions for read/receive and write/transmit	Not applicable
data path	(Memory Mapping is not a BSW module)
	Not applicable
[BSW00433] Calling of main processing functions	(Memory Mapping is not a BSW module)
[BSW00434] The Schedule Module shall provide an API	Not applicable
for exclusive areas	(Memory Mapping is not a BSW module)
[DOMOGOGO Chartelesses interfere	Not applicable
[BSW00336] Shutdown interface	(Memory Mapping is not a BSW module)
IDCM/002271 Classification of arrors	Not applicable
[BSW00337] Classification of errors	(Memory Mapping is not a BSW module)
[BSW00338] Detection and Reporting of development	Not applicable
errors	(Memory Mapping is not a BSW module)
[BSW00369] Do not return development error codes via	Not applicable
API	(Memory Mapping is not a BSW module)
[BSW00339] Reporting of production relevant error	Not applicable
status	(Memory Mapping is not a BSW module)
[BSW00421] Reporting of production relevant error	Not applicable
events	(Memory Mapping is not a BSW module)
[BSW00422] Debouncing of production relevant error	Not applicable
status	(Memory Mapping is not a BSW module)
[BSW00420] Production relevant error event rate	Not applicable
detection	(Memory Mapping is not a BSW module)
[BSW00417] Reporting of Error Events by Non-Basic	Not applicable,
Software	(Memory Mapping does not report errors)
[BSW00323] API parameter checking	Not applicable
1 1	(Memory Mapping is not a BSW module)
[BSW004] Version check	Not applicable
	(Memory Mapping is not a BSW module)
[BSW00409] Header files for production code error IDs	Not applicable
	(Memory Mapping is not a BSW module) Not applicable
[BSW00385] List possible error notifications	(Memory Mapping is not a BSW module)
	Not applicable
[BSW00386] Configuration for detecting an error	(Memory Mapping is not a BSW module)
	Not applicable
[BSW161] Microcontroller abstraction	(non-functional requirement)
	Not applicable
[BSW162] ECU layout abstraction	(non-functional requirement)
	Not applicable
[BSW00324] Do not use HIS I/O Library	(non-functional requirement)
[BSW005] No hard coded horizontal interfaces within	Not applicable
MCAL	(non-functional requirement)
	Not applicable
[BSW00415] User dependent include files	(non-functional requirement)
IDC/M/4C/11 Insurance and atting of intermediate and income and in	Not applicable
[BSW164] Implementation of interrupt service routines	(non-functional requirement)
[DCW00205] Duntime of interment consider resultings	Not applicable
[BSW00325] Runtime of interrupt service routines	(Memory Mapping is not a BSW module)
	Not applicable
[RSW/00226] Transition from ISBs to OS tooks	
[BSW00326] Transition from ISRs to OS tasks	(Memory Mapping is not a BSW module)
[BSW00326] Transition from ISRs to OS tasks [BSW00342] Usage of source code and object code	(Memory Mapping is not a BSW module) Not applicable (non-functional requirement)



Requirement	Satisfied by
•	Not applicable
[BSW00343] Specification and configuration of time	(Memory Mapping is not a BSW module)
[PCW160] Human readable configuration data	Not applicable
[BSW160] Human-readable configuration data	(Memory Mapping is not a BSW module)
	Not applicable,
[BSW007] HIS MISRA C	(Memory Mapping is the C-language
	extension header)
	Not applicable
[BSW00300] Module naming convention	(Memory Mapping is not a BSW module)
	Not applicable
[BSW00413] Accessing instances of BSW modules	(Memory Mapping is not a BSW module)
[BSW00347] Naming separation of different instances	Not applicable
of BSW drivers	(Memory Mapping is not a BSW module)
	Not applicable
[BSW00305] Self-defined data types naming convention	(Memory Mapping is not a BSW module)
	Not applicable
[BSW00307] Global variables naming convention	(Memory Mapping is not a BSW module)
	Not applicable
[BSW00310] API naming convention	(Memory Mapping is not a BSW module)
[BSW00373] Main processing function naming	Not applicable
convention	(Memory Mapping is not a BSW module)
Convention	Not applicable
[BSW00327] Error values naming convention	
	(Memory Mapping is not a BSW module) Not applicable
[BSW00335] Status values naming convention	
	(Memory Mapping is not a BSW module)
[BSW00350] Development error detection keyword	Not applicable
IDC/MO04001 Configuration normator naming	(Memory Mapping is not a BSW module) Not applicable
[BSW00408] Configuration parameter naming	• •
convention [BSW00410] Compiler switches shall have defined	(Memory Mapping is not a BSW module) Not applicable
values	(Memory Mapping is not a BSW module)
	Not applicable
[BSW00411] Get version info keyword	(Memory Mapping is not a BSW module)
	Not applicable
[BSW00346] Basic set of module files	(Memory Mapping is not a BSW module)
[BSW158] Separation of configuration from	Not applicable
implementation	(Memory Mapping is not a BSW module)
[BSW00314] Separation of interrupt frames and service	Not applicable
routines	(Memory Mapping is not a BSW module)
	Not applicable
[BSW00370] Separation of callback interface from API	(Memory Mapping is not a BSW module)
	Not applicable
BSW00348] Standard type header	(Memory Mapping is not a BSW module)
	Not applicable
[BSW00353] Platform specific type header	(Memory Mapping is a C-language
[2000000] Flamonin opcomo typo moduci	extension header)
[BSW00361] Compiler specific language extension	,
header	MEMMAP002
	Not applicable
[BSW00301] Limit imported information	(Memory Mapping is not a BSW module)
IDOWOOOOI Limit our out of information	Not applicable
[BSW00302] Limit exported information	(Memory Mapping is not a BSW module)
(DOMOSOS) A	supported by:
[BSW00328] Avoid duplication of code	MEMMAP001, MEMMAP005
(DOMOSO 401 OL	Not applicable
[BSW00312] Shared code shall be reentrant	(Memory Mapping is not a BSW module)
[BSW006] Platform independency	supported by:
r =1:	i Pilozona a a An



Requirement	Satisfied by
•	MEMMAP010, MEMMAP004,
	MEMMAP003, MEMMAP005,
	MEMMAP006, MEMMAP007,
	MEMMAP011, MEMMAP013
[DCM/002F7] Chandard ADI rations time	Not applicable
[BSW00357] Standard API return type	(Memory Mapping is not a BSW module)
IDCM/002771 Madula anacific ADI return tunca	Not applicable
[BSW00377] Module specific API return types	(Memory Mapping is not a BSW module)
IDOMOGGO 41 ALITOCAD into mon doto tomog	Not applicable
[BSW00304] AUTOSAR integer data types	(Memory Mapping is not a BSW module)
[BSW00355] Do not redefine AUTOSAR integer data	Not applicable
types	(Memory Mapping is not a BSW module)
	Not applicable
[BSW00378] AUTOSAR boolean type	(Memory Mapping is not a BSW module)
	supported by:
IDOMOGOGO A sideline of second least of second	MEMMAP010, MEMMAP004,
[BSW00306] Avoid direct use of compiler and platform	MEMMAP003, MEMMAP005,
specific keywords	MEMMAP006, MEMMAP007,
	MEMMAP011, MEMMAP013
IDOMICOCOL Deficielle en et elektriche	Not applicable
[BSW00308] Definition of global data	(Memory Mapping is not a BSW module)
[DOMOGOO] Olah al data with mand anh constraint	Not applicable
[BSW00309] Global data with read-only constraint	(Memory Mapping is not a BSW module)
[DOM/00074] D	Not applicable
[BSW00371] Do not pass function pointers via API	(Memory Mapping is not a BSW module)
IDOMICOCECI D	Not applicable
[BSW00358] Return type of init() functions	(Memory Mapping is not a BSW module)
IDOMOGAAAI Dawaaataa afiinit fi wation	Not applicable
[BSW00414] Parameter of init function	(Memory Mapping is not a BSW module)
IDOMOGAAAI Dawaasaa afiinii fi waati aa	Not applicable
[BSW00414] Parameter of init function	(Memory Mapping is not a BSW module)
IDOM/000E01 Deturations of callbridge for extraor	Not applicable
[BSW00359] Return type of callback functions	(Memory Mapping is not a BSW module)
IDOM/000001 Developed of callbridge for attack	Not applicable
[BSW00360] Parameters of callback functions	(Memory Mapping is not a BSW module)
IDOM/000001 Avaidance of accordinists force	Not applicable
[BSW00329] Avoidance of generic interfaces	(Memory Mapping is not a BSW module)
[BSW00330] Usage of macros / inline functions instead	Not applicable
of functions	(Memory Mapping is not a BSW module)
IDOM/002041 Consenting of arranged status values	Not applicable
[BSW00331] Separation of error and status values	(Memory Mapping is not a BSW module)
[DCW/000] Madula Haar Dagumantation	Not applicable
[BSW009] Module User Documentation	(Memory Mapping is not a BSW module)
[BSW00401] Documentation of multiple instances of	Not applicable
configuration parameters	(Memory Mapping is not a BSW module)
[BSW172] Compatibility and documentation of	Not applicable
scheduling strategy	(Memory Mapping is not a BSW module)
[PSW010] Momory resource decumentation	Not applicable
[BSW010] Memory resource documentation	(Memory Mapping is not a BSW module)
[BSW00333] Documentation of callback function	Not applicable
context	(Memory Mapping is not a BSW module)
[BSW00374] Module vendor identification	MEMMAP019
[BSW00379] Module identification	MEMMAP019
[BSW003] Version identification	MEMMAP019
[BSW00318] Format of module version numbers	MEMMAP019
	I ————





Requirement	Satisfied by
[BSW00321] Enumeration of module version numbers	MEMMAP019
[BSW00341] Microcontroller compatibility	Not applicable
documentation	(Memory Mapping is not a BSW module)
[BSW00334] Provision of XML file	Not applicable
	(Memory Mapping is not a BSW module)



7 Analysis

This chapter does not contain requirements. It just gives an overview to used keywords and their syntax within different compilers. This analysis is required for a correct and complete specification of methods and keywords.

7.1 Memory allocation of variables

Compiler analysis for starting/stopping a memory section for variables:

Compiler	Required syntax
Cosmic, S12X	Initialized variables:
	<pre>#pragma section {name}</pre>
	<pre>#pragma section {}</pre>
	Non Initialized variables:
	<pre>#pragma section [name]</pre>
	<pre>#pragma section []</pre>
Metrowerks, S12X	<pre>#pragma DATA_SEG" (<modif> <name> "DEFAULT")</name></modif></pre>
	<modif>: Some of the following strings may be used:</modif>
	SHORT,SHORT_SEG,
	DIRECT,DIRECT_SEG,
	NEAR,NEAR_SEG,
	FAR,FAR_SEG,
	DPAGE,DPAGE_SEG,
	RPAGE,RPAGE_SEG
	Pragma shall be used in definition and declaration.
Tasking, ST10	<pre>#pragma class mem=name</pre>
	#pragma combine mem=ctype
	<pre>#pragma align mem=atype</pre>
	#pragma noclear
	<pre>#pragma default_attributes #pragma clear</pre>
	#pragma Crear
	atype is one of the following align types:
	B Byte alignment
	W Word alignment
	P Page alignment
	S Segment alignment
	C PEC addressable
	I IRAM addressable
	ctype is one of the following combine types:
	L private ('Local')
	P Public `
	C Common
	G Global
	S Sysstack
	U Úsrstack
	A address Absolute section AT constant address
	(decimal, octal or hexadecimal number)
Tasking, TC1796	#pragma pack 0 / 2
	packing of structs. Shall be visible at type declaration



Compiler	Required syntax
	<pre>#pragma section type "string" #pragma noclear</pre>
	#pragma clear
	<pre>#pragma for_extern_data_use_memory #pragma for_initialized_data_use_memory #pragma for_uninitialized_data_use_memory</pre>
GreenHills, V850	<pre>#pragma align (n) #pragma alignvar (n) #pragma ghs section sect="name" #pragma ghs section sect =default</pre>
	Section Keyword: data, sdata, tdata, zdata, bss, sbss, zbss
ADS, ST30	<pre>#pragma arm section [sort_type[[=]"name"]] [,sort_type="name"]* sort_type="rwdata, zidata alignment control via key words: packed,align()</pre>
DIABDATA, MPC5554	<pre>#pragma section class_name [init_name] [uninit_name] [address_mode] [access] #pragma section class_name Pragma shall be used before declaration. class_name for variables:</pre>

7.2 Memory allocation of constant variables

Compiler analysis for starting/stopping a memory section for constant variables:

Compiler	Required syntax	
Cosmic, S12X	<pre>#pragma section const {name}</pre>	
	<pre>#pragma section const {}</pre>	
Metrowerks, S12X	<pre>#pragma CONST_SEG" (<modif> <name> "DEFAULT")</name></modif></pre>	
	<modif>: Some of the following strings may be used:</modif>	
	PPAGE,PPAGE_SEG,	
	GPAGE,GPAGE_SEG	
	Pragma shall be used in definition and declaration.	
Tasking, ST10	#pragma class mem=name	
	#pragma align mem=atype	
	#pragma combine mem=ctype	
	<pre>#pragma default_attributes</pre>	
	atype is one of the following align types: B Byte alignment W Word alignment P Page alignment S Segment alignment C PEC addressable I IRAM addressable ctype is one of the following combine types: L private ('Local')	
	P Public C Common	



Compiler	Required syntax	
	G Global	
	S Sysstack	
	U Úsrstack	
	A address Absolute section AT constant address	
	(decimal, octal or hexadecimal number)	
Tasking, TC1796	#pragma pack 0 / 2	
	Packing of structs. Shall be visible at type declaration	
	#pragma section type "string"	
	<pre>#pragma for_constant_data_use_memory</pre>	
GreenHills, V850	#pragma ghs section sect="name"	
	#pragma ghs section sect =default	
	Section Keyword: rodata, rozdata, rosdata	
ADS, ST30	<pre>#pragma arm section [sort_type[[=]"name"]]</pre>	
	[,sort_type="name"]*	
	sort_type="rodata	
	alignment control via key words:	
	packed,align()	
DIABDATA, MPC5554	<pre>#pragma section class_name [init_name]</pre>	
	[uninit_name] [address_mode] [access]	
	<pre>#pragma section class_name</pre>	
	Pragma shall be used before declaration.	
	class_name for constant variables:	
	CONST, SCONST, STRING	

7.3 Memory allocation of code

Compiler analysis for starting/stopping a memory section for code::

Compiler	Required syntax		
Cosmic, S12X	<pre>#pragma section (name)</pre>		
	<pre>#pragma section ()</pre>		
Metrowerks, S12X	<pre>#pragma CODE_SEG" (<modif> <name> "DEFAULT")</name></modif></pre>		
	<modif>: Some of the following strings may be used:</modif>		
	DIRECT,DIRECT_SEG,		
	NEAR,NEAR_SEG,		
	CODE,CODE_SEG,		
	FAR,FAR_SEG,		
	PPAGE,PPAGE_SEG,		
	PIC,PIC_SEG		
	Pragma shall be used in definition and declaration.		
Tasking, ST10	#pragma class mem=name		
	#pragma combine mem=ctype		
	<pre>#pragma default_attributes</pre>		
	ctype is one of the following combine types:		
	L private ('Local')		
	P Public		
	C Common		
	G Global		
	S Sysstack		
	U Usrstack		
	A address Absolute section AT constant address		



Compiler	Required syntax
Tasking, TC1796	#pragma section code "string"
	<pre>#pragma section code_init</pre>
	<pre>#pragma section const_init</pre>
	<pre>#pragma section vector_init</pre>
	#pragma section data_overlay
	<pre>#pragma section type[=]"name"</pre>
	#pragma section all
GreenHills, V850	#pragma ghs section sect="name"
	#pragma ghs section sect =default
	Section Keyword: text
ADS, ST30	<pre>#pragma arm section [sort_type[[=]"name"]]</pre>
	[,sort_type="name"]*
	sort_type="code"
DIABDATA, MPC5554	<pre>#pragma section class_name [init_name]</pre>
	[uninit_name] [address_mode] [access]
	<pre>#pragma section class_name</pre>
	Pragma shall be used before declaration.
	class_name for code:
	CODE



8 Functional specification

8.1 General issues

The memory mapping file includes the compiler and linker specific keywords for memory allocation into header and source files. These keywords control the assignment of variables and functions to specific sections. Thereby implementations are independent from compiler and microcontroller specific properties.

The assignment of the sections to dedicated memory areas / address ranges is not the scope of the memory mapping file and is typically done via linker control files.

MEMMAP001: For each build scenario (e.g. Boot loader, ECU Application) an own memory mapping file has to be provided.

MEMMAP002: The memory mapping file name shall be 'MemMap.h'.

MEMMAP010: If a compiler/linker does not require or support requisite functionality of SWS Memory Mapping, the memory allocation keyword defines shall be undefined without further effect.

For instance:

8.2 Mapping of variables and code

8.2.1 Requirements on implementations using MemMap.h

MEMMAP004: Each AUTOSAR software module shall support the configuration of at least the following different memory types. It is allowed to add module specific sections as they are mapped and thus are configurable within the module's configuration file. The shortcut 'MSN' means 'module short name of BSW module list', e.g. 'EEP' or 'CAN'.

The shortcut 'SIZE' means the variable size. Possible SIZE postfixes are

BOOLEAN, used for variables and constants of size 1 bit 8BIT, used for variables and constants of size 8 bit 16BIT, used for variables and constants of size 16 bit 32BIT, used for variables and constants of size 32 bit UNSPECIFIED, used for variables and constants of unknown size

START_<SEGMENT>_START START <SEGMENT> STOP



Memory type	Syntax of memory allocation keyword	Comments
Code	<pre><msn>_START_SEC_CODE </msn></pre>	To be used for mapping code to application block, boot block, external flash etc.
Variables	<pre><msn>_STOP_SEC_CODE <msn>_START_SEC_VAR_NOINIT_<size> <msn>_STOP_SEC_VAR_NOINIT_<size></size></msn></size></msn></msn></pre>	To be used for all global or static variables that are never initialized
Variables	<pre><msn>_START_SEC_VAR_POWER_ON_INIT_< SIZE> </msn></pre> <pre><msn>_STOP_SEC_VAR_POWER_ON_INIT_<s ize=""></s></msn></pre>	To be used for all global or static variables that are initialized only after power on reset
Variables	<pre><msn>_START_SEC_VAR_FAST_<size></size></msn></pre> <pre><msn>_STOP_SEC_VAR_FAST_<size></size></msn></pre>	To be used for all global or static variables that have at least one of the following properties: accessed bitwise frequently used high number of accesses in source code
		Some platforms allow the use of bit instructions for variables located in this specific RAM area as well as shorter addressing instructions. This saves code and runtime.
Variables	<pre><msn>_START_SEC_INTERNAL_VAR_<size> </size></msn></pre>	To be used for global or static variables accessible from a calibration tool.
Variables	<pre><msn>_START_SEC_VAR_SAVED_ZONE<x>_< SIZE> <msn>_STOP_SEC_VAR_SAVED_ZONE<x>_<s ize=""></s></x></msn></x></msn></pre>	To be used for RAM buffers of variables saved in non volatile memory.
Variables	<pre><msn>_START_SEC_VAR_SAVED_RECOVERY_ ZONE<x> <msn>_STOP_SEC_VAR_SAVED_RECOVERY_Z ONE<x></x></msn></x></msn></pre>	To be used for ROM buffers of variables saved in non volatile memory.
Variables	<pre><msn>_START_SEC_VAR_<size> </size></msn></pre> <pre><msn>_STOP_SEC_VAR_<size></size></msn></pre>	To be used for global or static variables that are initialized after every reset (the normal case).
Constants	<pre><msn>_STOP_SEC_VAR_<size> <msn>_START_SEC_CONST_<size> <msn>_STOP_SEC_CONST_<size></size></msn></size></msn></size></msn></pre>	To be used for global or static constants.
Constants	<pre><msn>_START_SEC_CALIB_<size> <msn>_STOP_SEC_CALIB_<size></size></msn></size></msn></pre>	To be used for calibration constants.
Constants	<pre><msn>_START_SEC_CARTO_<size> <msn>_STOP_SEC_CARTO_<size></size></msn></size></msn></pre>	To be used for cartography constants.
Configuration data	<pre><msn>_START_CONFIG_DATA_<size> <msn>_STOP_CONFIG_DATA_<size></size></msn></size></msn></pre>	Constants with attributes that show that they reside in one segment for module configuration.

MEMMAP021: There are different kinds of execution code sections. This code sections shall be identified with dedicated keywords. If a section is not supported by the integrator and micro controller then be aware that the keyword is ignored. The table below defines the keyword to be used for each code section:



Memory type	Syntax of memory allocation keyword	Comments
Fast code	<pre><msn>_START_SEC_CODE_FAST_<num></num></msn></pre>	To be used for code that shall go into
	<pre><msn>_STOP_SEC_CODE_FAST_<num></num></msn></pre>	fast code memory segments.
Slow code	<pre><msn>_START_SEC_CODE_SLOW</msn></pre>	To be used for code that shall go into
	<pre><msn>_STOP_SEC_CODE_SLOW</msn></pre>	slow code memory segments.
Library code	<pre><msn>_START_SEC_CODE_LIB</msn></pre>	To be used for code that shall go into
-	<msn>_STOP_SEC_CODE_LIB</msn>	library segments for <msn> module.</msn>

MEMMAP003: Each AUTOSAR software module shall wrap declaration and definition of code, variables and constants using the following mechanism:

- 1. Definition of start symbol for module memory section
- 2. Inclusion of MemMap.h
- 3. Declaration/definition of code, variables or constants belonging to the specified section
- 4. Definition of stop symbol for module memory section
- 5. Inclusion of MemMap.h

For code which is invariably implemented as inline function the wrapping with Memory Allocation Keywords is not required.

Application hint:

For code which his implemented with the INLINE macro of the "Compiler.h" the wrapping with Memory Allocation Keywords is required at least for the code which is remaining if INLINE is set to empty.

In the case that the INLINE is set to the inline keyword of the compiler the related Memory Allocation Keywords shall not define any linker section assignments or change the addressing behavior because this is already set by the environment of the calling function where the code is inlined. In the case that the INLINE is set to empty the related Memory Allocation Keywords shall be configured like for regular code.

Please note as well that in the Basic Software Module Description the MemorySection related to the used Memory Allocation Keywords has to document the usage of INLINE in the option attribute. For further information see [3]

The inclusion of MemMap.h within the code is a MISRA violation. As neither executable code nor symbols are included (only pragmas) this violation is an approved exception without side effects.

The start and stop symbols for section control are configured with section identifiers defined in "MemMap.h". For details on configuring sections see "Configuration specification"

For instance:

#define EEP_START_SEC_VAR_16BIT
#include "MemMap.h"
static uint16 EepTimer;
static uint16 EepRemainingBytes;
#define EEP_STOP_SEC_VAR_16BIT
#include "MemMap.h"



MEMMAP018: Each AUTOSAR software module shall support the configuration of all C-objects assignable to one of the memory types code, variables and constants.

Application hint:

An implicit assignment of object to default sections is not allowed because properties of default sections are platform and tool depended and therefore these implementations are not platform independed.

8.2.2 Requirements on MemMap.h

MEMMAP005: The file MemMap.h shall provide a mechanism to select different code, variable or constant sections by checking the definition of the module specific memory allocation key words for starting a section (see <u>MEMMAP004</u>). Code, variables or constants declared after this selection shall be mapped to this section.

MEMMAP015: The selected section shall be activated, if the section macro is defined before include of the file "MemMap.h".

MEMMAP016: The selection of a section shall only influence the linkers behaviour for one of the three different object types code, variables or constants concurrently.

Application hint:

On one side the creation of combined sections (for instance code and constants) is not allowed. For the other side the set-up of the compiler / linker must be done in a way, that only the settings of the selected section type is changed. For instance the set-up of the code section shall not influence the configuration of the constant section and other way around.

For instance:

#ifdef EEP_START_SEC_VAR_16BIT



```
#undef EEP_START_SEC_VAR_16BIT
#define START_SECTION_DATA_16BIT
#elif
/*
    additional mappings of modules sections into project
    sections
*/
...
#endif

#ifdef START_SECTION_DATA_16BIT
    #pragma section data "sect_data16"
    #undef START_SECTION_DATA_16BIT
    #undef MEMMAP_ERROR
#elif
/*
    additional statements for switching the project sections
*/
...
#endif
```

Application hint:

Those code or variables sections can be used for the allocation of objects from more than one module.

Those code or variables sections can be used for the allocation of objects from different module specific code or variable sections of one module.

MEMMAP006: The file MemMap.h shall provide a mechanism to deselect different code and variable sections by checking the definition of the module specific memory allocation key words for stopping a section (see MEMMAP004). Code or variables declared after this selection shall be mapped to default section. The selected section shall be deactivated, if the section macro is defined before include of the file "MemMap.h".



For instance:

```
#ifdef EEP_STOP_SEC_CODE
    #undef EEP_STOP_SEC_CODE
    #define STOP SECTION COMMON CODE
#elif
/*
   additional mappings of modules sections into project
   sections
* /
#endif
/* additional module specific mappings */
#ifdef STOP_SECTION_COMMON_CODE
    #pragma section code restore
    #undef STOP_SECTION_COMMON_CODE
    #undef MEMMAP ERROR
#elif
  additional statements for switching the project sections
#endif
```

MEMMAP007: The file MemMap.h shall check if it has been included with a valid memory mapping symbol. This shall be done by a preprocessor check.

For instance:



MEMMAP011: The file MemMap.h shall undefine the module specific memory allocation key words for starting or stopping a section.

For instance:

```
#ifdef EEP_STOP_SEC_CODE
    #undef EEP_STOP_SEC_CODE
```

MEMMAP013: The file MemMap.h shall use if-else structures reducing the compilation effort.

For instance:



9 API specification

Not applicable.



10 Sequence diagrams

Not applicable.



11 Configuration specification

The file MemMap.h is specific for each build scenario. Therefore there is no standardized configuration interface specified.

11.1 Published Information

Published information contains data defined by the implementer of the SW module that does not change when the module is adapted (i.e. configured) to the actual HW/SW environment. It thus contains version and manufacturer information.

The standard common published information like

```
vendorld (<Module>_VENDOR_ID),
moduleId (<Module>_MODULE_ID),
arMajorVersion (<Module>_AR_MAJOR_VERSION),
arMinorVersion (<Module>_AR_MINOR_VERSION),
arPatchVersion (<Module>_AR_PATCH_VERSION),
swMajorVersion (<Module>_SW_MAJOR_VERSION),
swMinorVersion (<Module>_SW_MINOR_VERSION),
swPatchVersion (<Module>_SW_PATCH_VERSION),
vendorApiInfix (<Module>_VENDOR_API_INFIX)
```

is provided in the BSW Module Description Template (see [3] Figure 4.1 and Figure 7.1).

Additional published parameters are listed below if applicable for this module.