

Document Title	Specification of Secure Onboard Communication Protocol
Document Owner	AUTOSAR
Document Responsibility	AUTOSAR
Document Identification No	969

Document Status	published
Part of AUTOSAR Standard	Foundation
Part of Standard Release	R21-11

Document Change History			
Date	Date Release Changed by		Description
2021-11-25	R21-11	AUTOSAR Release Management	no content changes
2020-11-30	R20-11	AUTOSAR Release Management	Initial release



Specification of Secure Onboard Communication Protocol AUTOSAR FO R21-11

Disclaimer

This work (specification and/or software implementation) and the material contained in it, as released by AUTOSAR, is for the purpose of information only. AUTOSAR and the companies that have contributed to it shall not be liable for any use of the work.

The material contained in this work is protected by copyright and other types of intellectual property rights. The commercial exploitation of the material contained in this work requires a license to such intellectual property rights.

This work may be utilized or reproduced without any modification, in any form or by any means, for informational purposes only. For any other purpose, no part of the work may be utilized or reproduced, in any form or by any means, without permission in writing from the publisher.

The work has been developed for automotive applications only. It has neither been developed, nor tested for non-automotive applications.

The word AUTOSAR and the AUTOSAR logo are registered trademarks.



Table of Contents

1	Introduction and overview	4
	1.1 Protocol purpose and objectives	4 5 5 5 6 6 6 6
2	Use Cases	6
3	Protocol Requirements	7
	3.1 Requirements Traceability	7
4	Definition of terms and acronyms	8
	4.1 Acronyms and abbreviations	8
5	Protocol specification	10
	5.1 Specification of the security solution 5.1.1 Basic entities of the security solution 5.1.2 Authentication of I-PDUs 5.1.3 Verification of I-PDUs 5.1.3.1 Successful verification of I-PDUs 5.1.3.2 Skipping Authentication for Secured I-PDUs at SecOC 5.1.3.3 Error handling and discarding of reception 5.2 Initialization 5.3 Error detection 5.4 Security Profiles 5.4.1 Overview of security profiles 5.4.2 SecOC Profile 1 (or 24Bit-CMAC-8Bit-FV) 5.4.3 SecOC Profile 2 (or 24Bit-CMAC-No-FV) 5.4.4 SecOC Profile 3 (or JASPAR)	10 11 14 17 20 21 21 22 22 22 22 23 23
6	Configuration parameters	23
7	Protocol usage and guidelines	27



1 Introduction and overview

Authentication and integrity protection of sensitive data is necessary to protect correct and safe functionality of the vehicle systems - this ensures that received data comes from the right ECU and has the correct value.

The Secoc module as described in this document provides functionality necessary to verify the authenticity and freshness of PDU based communication between ECUs within the vehicle architecture. The approach requires both the sending ECU and the receiving ECU to implement a Secoc module.

To provide message freshness, the Secoc module on the sending and receiving side get freshness from an external Freshness Manager for each uniquely identifiable Secured I-PDU, i.e. for each secured communication link.

On the sender side, the Secoc module creates a Secured I-PDU by adding authentication information to the outgoing Authentic I-PDU. The authentication information comprises of an Authenticator (e.g. Message Authentication Code) and optionally a Freshness Value. Regardless if the Freshness Value is or is not included in the Secure I-PDU payload, the Freshness Value is considered during generation of the Authenticator. When using a Freshness Counter instead of a Timestamp, the Freshness Counter should be incremented by the Freshness Manager prior to providing the authentication information to the receiver side. On the receiver side, the Secoc module checks the freshness and authenticity of the Authentic I-PDU by verifying the authentication information that has been appended by the sending side Secoc module. To verify the authenticity and freshness of an Authentic I-PDU, the Secured I-PDU provided to the receiving side Secoc should be the same Secured I-PDU provided by the sending side Secoc and the receiving side Secoc should have knowledge of the Freshness Value used by the sending side Secoc during creation of the Authenticator.

1.1 Protocol purpose and objectives

The Secoc module aims for resource-efficient and practicable authentication mechanisms for critical data on the level of PDUs. The authentication mechanisms shall be seamlessly integrated with the current AUTOSAR communication systems. The impact with respect to resource consumption should be as small as possible in order to allow protection as add-on for legacy systems. The specification is based on the assumption that mainly symmetric authentication approaches with message authentication codes (MACs) are used. They achieve the same level of security with much smaller keys than asymmetric approaches and can be implemented compactly and efficiently in software and in hardware. However, the specification provides the necessary level of abstraction so that both, symmetric approaches as well as asymmetric authentication approaches can be used.



1.2 Applicability of the protocol

The Secoc protocol is used in all ECUs where secure communication is necessary.

1.2.1 Constraints and assumptions

This chapter has no content.

1.2.2 Limitations

The protocol specification aims to ensure compatibility between AP and CP, and it assumes the communication is realized over ethernet.

Depending of the communication paradigm between AP and CP, the functionality of the protocol is limited. In the case of SOME/IP, the protocol will not support separate transmission of Authentic PDU and Cryptographic PDU and will not support usage of part of the payload as freshness information. (the details are described in the chapter Configuration Parameters.)

1.2.3 Adaptation in case of asymmetric approach

Although this document consequently uses the terms and concepts from symmetric cryptography, the Secoc module can be configured to use both, symmetric as well as asymmetric cryptographic algorithms. In case of an asymmetric approach using digital signatures instead of the MAC-approach described throughout the whole document, some adaptations must be made:

- 1. Instead of a shared secret between sender and (all) receivers, a key pair consisting of public key and secret key is used. The secret (or private) key is used by the sender to generate the signature, the corresponding public keys is used by (all) receiver(s) to verify the signature. The private key must not be feasibly computable from the public key and it shall not be assessable by the receivers.
- 2. In order to verify a message, the receiver needs access to the complete signature / output of the signature generation algorithm. Therefore, a truncation of the signature as proposed in the MAC case is NOT possible. The parameter Seco-CAuthInfoTruncLength has to be set to the complete length of the signature.
- 3. The signature verification uses a different algorithm then the signature generation. So instead of "rebuilding" the MAC on receiver side and comparing it with the received (truncated) MAC as given above, the receiver / verifier performs the verification algorithm using the DataToAuthenticator (including full counter) and the signature as inputs and getting a Boolean value as output, determining whether the verification passed or failed.



1.3 Dependencies

1.3.1 Dependencies to other protocol layers

The interaction of Secoc with the lower layer of the communication stack will depend on the on the platform architecture (AP or CP), and in the case of a CP implementation, it will also depend on the type of transmission: direct transmission, triggered transmission or transport protocol. These design specific dependencies are not part of the protocol specification.

1.3.2 Dependencies to other standards and norms

- [1] IEC 7498-1 The Basic Model, IEC Norm, 1994
- [2] National Institute of Standards and Technology (NIST): FIPS-180-4, Secure Hash Standard (SHS), March 2012, available electronically at http://csrc.nist.gov/publications/fips/fips180-4/fips-180-4.pdf
- [3] FIPS Pub 197: Advanced Encryption Standard (AES), U.S. Department of Commerce, Information Technology Laboratory (ITL), National Institute of Standards and Technology (NIST), Gaithersburg, MD, USA, Federal Information Processing Standards Publication, 2001, electronically available at http://csrc.nist.gov/publications/fips/fips197/fips-197.pdf

1.3.3 Dependencies to the Application Layer

The Secoc protocol does not have dependencies to typical Automotive application. However, it relies on the existence of a software component that provides a freshness information. In addition, there could also be specialized applications that trigger a modification in Secoc behavior (e.g. for development porpoise) or applications that monitor the verification results.

2 Use Cases

ID	Name	Description	
UC_001	SecOC SOME/IP	Secure communication between AP and CP using SOME/IP	
UC_002	SecOC SignalBased	Secure communication between AP and CP using signal-based communication and SignalToService translation	



3 Protocol Requirements

3.1 Requirements Traceability

Requirement	Description	Satisfied by
[RS Main 00510]	AUTOSAR shall support secure	[PRS_SecOc_00101]
	onboard communication	[PRS SecOc 00102]
		[PRS SecOc 00103]
		[PRS SecOc 00104]
		[PRS SecOc 00105]
		[PRS SecOc 00200]
		[PRS SecOc 00201]
		[PRS SecOc 00202]
		[PRS SecOc 00203]
		[PRS_SecOc_00203]
		[PRS SecOc 00205]
		[PRS SecOc 00206]
		[PRS SecOc_00200]
		[PRS SecOc_00207]
		[PRS SecOc_00208]
		[PRS_SecOc_00209]
		[PRS_SecOc_00211]
		[PRS_SecOc_00212]
		[PRS_SecOc_00213]
		[PRS_SecOc_00214]
		[PRS_SecOc_00215]
		[PRS_SecOc_00216]
		[PRS_SecOc_00217]
		[PRS_SecOc_00218]
		[PRS_SecOc_00220]
		[PRS_SecOc_00300]
		[PRS_SecOc_00301]
		[PRS_SecOc_00302]
		[PRS_SecOc_00303] [PRS_SecOc_00304]
		[PRS_SecOc_00304]
		[PRS_SecOc_00306]
		[PRS_SecOc_00306]
		[PRS_SecOc_00307]
		[PRS SecOc_00310]
		[PRS SecOc_00310]
		[PRS_SecOc_00312]
		[PRS_SecOc_00313] [PRS_SecOc_00314]
		[PRS_SecOc_00314]
		[PRS_SecOc_00315]
		[PRS_SecOc_00316]
		[PRS_SecOc_00317]
		[PRS_SecOc_00316]
		[PRS_SecOc_00320]
		[PRS_SecOc_00341]
		[PRS SecOc_00342]
		[PRS_SecOc_00400]
		[1 110_06000_00000]



Requirement	Description	Satisfied by
		[PRS_SecOc_00610]
		[PRS_SecOc_00620]
		[PRS_SecOc_00630]
[SRS_BSW_00101]	The Basic Software Module shall	[PRS_SecOc_00401]
	be able to initialize variables and	
	hardware in a separate	
	initialization function	
[SRS_BSW_00171]	Optional functionality of a	[PRS_SecOc_00100]
	Basic-SW component that is not	
	required in the ECU shall be	
	configurable at pre-compile-time	
[SRS_BSW_00337]	Classification of development	[PRS_SecOc_00500]
	errors	
[SRS_BSW_00350]	All AUTOSAR Basic Software	[PRS_SecOc_00500]
	Modules shall allow the	
	enabling/disabling of detection	
	and reporting of development	
	errors.	
[SRS_BSW_00385]	List possible error notifications	[PRS_SecOc_00330]
	·	[PRS_SecOc_00340]
		[PRS_SecOc_00341]
		[PRS_SecOc_00500]
[SRS_BSW_00426]	BSW Modules shall ensure data	[PRS_SecOc_00219]
	consistency of data which is	
	shared between BSW modules	
[SRS_BSW_00450]	A Main function of a	[PRS_SecOc_00500]
	un-initialized module shall return	_
	immediately	

4 Definition of terms and acronyms

4.1 Acronyms and abbreviations

Abbreviation / Acronym:	Description:
SecOC	Secure Onboard Communication
MAC	Message Authentication Code
FV	Freshness Value
FM	Freshness Manager

4.2 Definition of terms

Terms:	Description:
Authentic I-PDU	An Authentic I-PDU is an arbitrary AUTOSAR I-PDU the content
	of which is secured during network transmission by means of the
	Secured I-PDU. The secured content comprises the complete I-
	PDU or a part of the I-PDU.



AUTOSAR Specification of Secure Onboard Communication AUTOSAR FO R21-11

Terms:	Description:
Authentication	Authentication is a service related to identification. This function applies to both entities and information itself. Two parties entering into a communication should identify each other. Information delivered over a channel should be authenticated as to origin, date of origin, data content, time sent, etc. For these reasons, this aspect of cryptography is usually subdivided into two major classes: entity authentication and data origin authentication. Data origin authentication implicitly provides data integrity (for if a message is modified, the source has changed).
Authentication Information	The Authentication Information consists of a Freshness Value (or a part thereof) and an Authenticator (or a part thereof). Authentication Information are the additional pieces of information that are added by SecOC to realize the Secured I-PDU.
Authenticator	Authenticator is data that is used to provide message authentication. In general, the term Message Authentication Code (MAC) is used for symmetric approaches while the term Signature or Digital Signature refers to asymmetric approaches having different properties and constraints.
Data integrity	Data integrity is the property whereby data has not been altered in an unauthorized manner since the time it was created, transmitted, or stored by an authorized source. To assure data integrity, one should have the ability to detect data manipulation by unauthorized parties. Data manipulation includes such things as insertion, deletion, and substitution.
Data origin authentication	Data origin authentication is a type of authentication whereby a party is corroborated as the (original) source of specified data created at some (typically unspecified) time in the past. By definition, data origin authentication includes data integrity.
Distinction unilateral / bilateral authentication	In unilateral authentication, one side proves identity. The requesting side is not even authenticated to the extent of proving that it is allowed to request authentication. In bilateral authentication, the requester is also authenticated at least (see below) to prove the privilege of requesting. There is an efficient and more secure way to authenticate both endpoints, based on the bilateral authentication described above. Along with the authentication (in the second message) requested initially by the receiver (in the first message), the sender also requests an authentication. The receiver sends a third message providing the authentication requested by the sender. This is only three messages (in contrast to four with two unilateral messages).



Terms:	Description:
Entity authentication	Entity authentication is the process whereby one party is assured (through acquisition of corroborative evidence) of the identity of a second party involved in a protocol, and that the second has actually participated (i.e., is active at, or immediately prior to, the time the evidence is acquired).
	Note: Entity authentication means to prove presence and operational readiness of a communication endpoint. This is for example often done by proving access to a cryptographic key and knowledge of a secret. It is necessary to do this without disclosing either key or secret. Entity authentication can be used to prevent record-and-replay attacks. Freshness of messages only complicates them by the need to record a lifetime and corrupt either senders or receivers (real-time) clock. Entity authentication is triggered by the receiver, i.e. the one to be convinced, while the sender has to react by convincing.
	Record and replay attacks on entity authentication are usually prevented by allowing the receiver some control over the authentication process. In order to prevent the receiver from using this control for steering the sender to malicious purposes or from determining a key or a secret ("oracle attack"), the sender can add more randomness. If not only access to a key (implying membership to a privileged group) but also individuality is to be proven, the sender additionally adds and authenticates its unique identification.
Message authentication	Message authentication is a term used analogously with data origin authentication. It provides data origin authentication with respect to the original message source (and data integrity, but no uniqueness and timeliness guarantees).
Secured I-PDU	A Secured I-PDU is an AUTOSAR I-PDU that contains Payload of an Authentic I-PDU supplemented by additional Authentication Information.
Transaction authentication	Transaction authentication denotes message authentication augmented to additionally provide uniqueness and timeliness guarantees on data (thus preventing undetectable message replay).

5 Protocol specification

5.1 Specification of the security solution

The Secoc module as described in this document provides functionality necessary to verify the authenticity and freshness of PDU based communication between ECUs within the vehicle architecture. The approach requires both the sending ECU and the receiving ECU to implement a Secoc module.

To provide message freshness, the Secoc module on the sending and receiving side get freshness from an external Freshness Manager for each uniquely identifiable Secured I-PDU, i.e. for each secured communication link.



On the sender side, the Secoc module creates a Secured I-PDU by adding Authentication Information to the outgoing Authentic I-PDU. The Authentication Information comprises of an Authenticator (e.g. Message Authentication Code) and optionally a Freshness Value. Regardless if the Freshness Value is or is not included in the Secure I-PDU payload, the Freshness Value is considered during generation of the Authenticator. When using a Freshness Counter instead of a Timestamp, the Freshness Counter should be incremented by the Freshness Manager prior to providing the Authentication Information to the receiver side.

On the receiver side, the Secoc module checks the freshness and authenticity of the Authentic I-PDU by verifying the Authentication Information that has been appended by the sending side Secoc module. To verify the authenticity and freshness of an Authentic I-PDU, the Secured I-PDU provided to the receiving side Secoc should be the same Secured I-PDU provided by the sending side Secoc and the receiving side Secoc should have knowledge of the Freshness Value used by the sending side Secoc during creation of the Authenticator.

5.1.1 Basic entities of the security solution

The term Authentic I-PDU refers to an AUTOSAR I-PDU that requires protection against unauthorized manipulation and replay attacks.

The payload of a Secured I-PDU consists of the Authentic I-PDU and an Authenticator (e.g. Message Authentication Code). The payload of a Secured I-PDU may optionally include the Freshness Value used to create the Authenticator (e.g. MAC). The order in which the contents are structured in the Secured I-PDU is compliant with Figure 5.1.

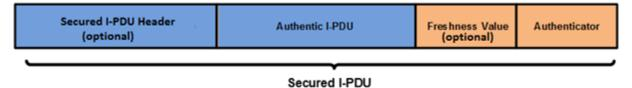


Figure 5.1: Secured I-PDU contents

The length of the Authentic I-PDU, the Freshness Value and the Authenticator within a Secured I-PDU may vary from one uniquely indefinable Secured I-PDU to another.

The Authenticator (e.g. MAC) refers to a unique authentication data string generated using a Key, Data Identifier of the Secured I-PDU, Authentic Payload, and Freshness Value. The Authenticator provides a high level of confidence that the data in an Authentic I-PDU is generated by a legitimate source and is provided to the receiving ECU at the time in which it is intended for.

Depending on the authentication algorithm used to generate the Authenticator, it may be possible to truncate the resulting Authenticator (e.g. in case of a MAC)



generated by the authentication algorithm. Truncation may be desired when the message payload is limited in length and does not have sufficient space to include the full Authenticator.

The Authenticator length contained in a Secured I-PDU (parameter SecOCAuthInfoTruncLength) is specific to a uniquely identifiable Secured I-PDU. This allows provision of flexibility across the system (i.e. two independent unique Secured I-PDUs may have different Authenticator lengths included in the payload of the Secured I-PDU) by providing fine grain configuration of the MAC truncation length for each Secured I-PDU.

If truncation is possible, the Authenticator should only be truncated down to the most significant bits of the resulting Authenticator generated by the authentication algorithm. Figure 5.2 shows an example of the truncation of the Authenticator and the Freshness Values respecting the parameter SecocFreshnessValueTrunclength and SecocAuthInfoTruncLength.

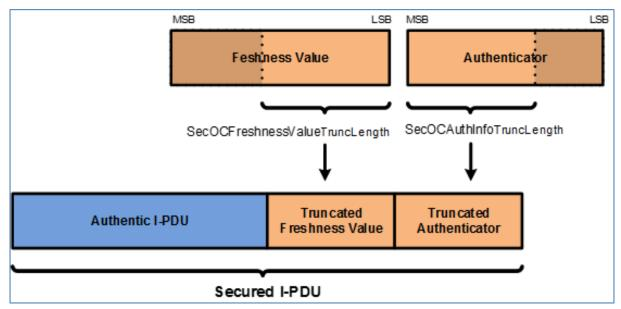
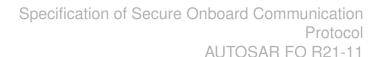


Figure 5.2: An example of Secured I-PDU contents with truncated Freshness Counter and truncated Authenticator (without Secured I-PDU Header)

Note: For the resource constraint embedded use case with static participants, we propose using Message Authentication Codes (MACs) as a basis for authentication (e.g. a CMAC [4] based on AES [3] with an adequate key length).

Note: In case a MAC is used, it is possible to transmit and compare only parts of the MAC. This is known as MAC truncation. However, this results in a lower security level at least for forgery of single MACs. While we propose to always use a key length of at least 128 bits, a MAC truncation can be beneficial. Of course, the actual length of the MAC for each use case has to be chosen carefully. For some guidance, we refer to appendix A of [4]. In general, MAC sizes of 64 bit and above are considered to provide sufficient protection against guessing attacks by NIST. Depending on the use case,





different MAC sizes can be appropriate, but this requires careful judgment by a security expert.

[PRS_SecOc_00100] [The SecOc module shall be implemented so that no other modules depend on it and that it is possible to build a system without the SecOc module if it is not needed. | (SRS_BSW_00171)

[PRS_SecOc_00101] [All SecOC data (e.g. Freshness Value, Authenticator, Data Identifier, SecOC message link data,...) that is directly or indirectly transmitted to the other side of a communication link shall be encoded in Big Endian byte order so that each SecOC module interprets the data in the same way. | (RS_Main_00510)

[PRS_SecOc_00102] [The Secured I-PDU Header shall indicate the length of the Authentic I-PDU in bytes. The length of the Header shall be configurable by the parameter SecOcAuthPduHeaderLength.] (RS_Main_00510)

Each Secured I-PDU is configured with at least one Freshness Value. The Freshness Value refers to a monotonic counter that is used to ensure freshness of the Secured I-PDU. Such a monotonic counter could be realized by means of individual message counters, called Freshness Counter, or by a time stamp value called Freshness Timestamp. Freshness Values are to be derived from a Freshness Manager.

[PRS_SecOc_00103] [If the parameter SecOCFreshnessValueTruncLength is configured to a smaller length than the actual freshness value, SecOC shall include only the least significant bits of the freshness value up to SecOCFreshnessValueTruncLength within the Secured I-PDU.

If the parameter SecocFreshnessValueTruncLength is configured to 0, the freshness value shall not be included in the Secured I-PDU. | (RS_Main_00510)

[PRS_SecOc_00104] [If SecOCUseAuthDataFreshness is set to TRUE, SecOC shall use a part of the Authentic I-PDU as freshness. In this case, SecO-CAuthDataFreshnessStartPosition determines the start position in bits of the freshness inside the Authentic I-PDU and SecOCAuthDataFreshnessLen determines its length in bits. | (RS_Main_00510)

Note: This allows reusing existing freshness values from the payload which are guaranteed to be unique within the validity period of a Freshness Timestamp, e.g. a 4-bit E2E counter. In this case Secoc does not need to generate any additional counter values.

[PRS_SecOc_00105] [The Freshness Manager provides or receives freshness information in interface functions as byte arrays. The freshness is always aligned to the MSB of the first byte in the array. The 15th bit of the freshness is the MSB of the 2nd byte and so on. Unused bits of the freshness array must be set to 0. The associated length information must be given in bits. | (RS_Main_00510)

The data, on which the Authenticator is calculated, consists of the Data Identifier of the Secured I-PDU (parameter SecOCDatald), Authentic I-PDU data, and the Complete Freshness Value. These are concatenated together respectively to make



up the bit array that is passed into the authentication algorithm for Authenticator generation/verification.

DataToAuthenticator = Data Identifier | secured part of the Authentic I-PDU | Complete Freshness Value.

Note: "|" denotes concatenation

5.1.2 Authentication of I-PDUs

[PRS_SecOc_00200] [The creation of a Secured I-PDU and thus the authentication of an Authentic I-PDU consists of the following six steps:

- 1. Prepare Secured I-PDU
- 2. Construct Data for Authenticator
- 3. Generate Authenticator
- 4. Construct Secured I-PDU
- 5. Increment Freshness Counter
- 6. Broadcast Secured I-PDU

(RS_Main_00510)

[PRS_SecOc_00201] [Whenever the DataToAuthenticator is constructed for a specific PDU, SecOC calls Freshness Manager to get a truncated freshness value if SecOCProvideTxTruncatedFreshnessValue is set to TRUE or a full (not truncated) freshness value if SecOCProvideTxTruncatedFreshnessValue is set to FALSE.|(RS_Main_00510)

[PRS_SecOc_00202] [For every transmission request that is queued to SecOC an authentication build counter shall be maintained.] (RS Main 00510)

[PRS_SecOc_00203] [Upon the initial processing of a transmission request of a Secured I-PDU SecOC shall set the authentication build counter to 0.] (RS_Main_-00510)

[PRS_SecOc_00204] [If for the transmitted PDU either the query of the freshness value or the calculation of the authenticator does not return a result (example: a new freshness value could not be provided, or a crypto stack is busy) the authentication build counter shall be incremented. | (RS Main 00510)

[PRS_SecOc_00205] [If building the authentication has failed and the authentication build counter has not yet reached the configuration value SecOcAuthentication—BuildAttempts, the freshness attempt and authenticator calculation shall be retried in the next call to the Tx main function.] (RS_Main_00510)

[PRS_SecOc_00206] [If the authentication build counter has reached the configuration value SecOcAuthenticationBuildAttempts, or the query of the freshness



AUTOSAR FO R21-11

function has returns a non-recoverable error (example: a systematic failure due to freshness value configuration) or the calculation of the authenticator has returns a non-recoverable error (example: a systematic error due to a not configured key), the SecOC module shall use SecOCDefaultAuthenticationInformationPattern for all the bytes of Freshness Value and Authenticator to build the Authentication Information if sending SecOCDefaultAuthenticationInformationPattern is enabled. If sending SecOCDefaultAuthenticationInformationPattern is not enabled, the SecOC module shall remove the Authentic I-PDU from its internal buffer and cancel the transmission request. (RS_Main_00510)

Note:

Example:

SecOCFreshnessValueTxLength = 4bits

SecOCAuthInfoTxLength = 20 bits

SecOCDefaultAuthenticationInformationPattern = 0xA5

The resulting default Authentication Information within the secured PDU would be 0x05 (Truncated Freshness Value) | 0xA5 0xA5 0xA0 (Truncated Authenticator). "|" denotes concatenation.

[PRS_SecOc_00207] [The SecOc module shall prepare the Secured I-PDU. During preparation, SecOc shall allocate the necessary buffers to hold the intermediate and final results of the authentication process.] (RS_Main_00510)

[PRS_SecOc_00208] [The Secoc module shall construct the DataToAuthenticator, i.e. the data that is used to calculate the Authenticator. DataToAuthenticator is formed by concatenating the full 16-bit representation of the Data Id (parameter SecocDataId), the secured part of the Authentic I-PDU and the complete Freshness Value corresponding to SecocFreshnessValueID in the given order. The Data Id and the Freshness Value shall be encoded in Big Endian byte order for that purpose. | (RS Main 00510)

[PRS_SecOc_00209] [The <code>SecOC</code> module shall generate the <code>Authenticator</code> by passing <code>DataToAuthenticator</code>, length of <code>DataToAuthenticator</code> into the Authentication Algorithm corresponding to the configuration of cryptographic service configured. $|(RS_Main_00510)|$

[PRS_SecOc_00210] [The SecOC module shall truncate the resulting Authenticator down to the number of bits specified by SecOCAuthInfoTruncLength.] (RS_-Main 00510)

[PRS_SecOc_00211] [The SecOc module shall construct the Secured I-PDU by adding the Secured I-PDU Header (optional), the Freshness Value (optional) and the Authenticator to the Authentic I-PDU.

The scheme for the Secured I-PDU (includes the order in which the contents are structured in the Secured I-PDU) shall be compliant with below:

SecuredPDU = SecuredIPDUHeader (optional) | AuthenticIPDU | FreshnessValue [SecOCFreshnessValueTruncLength] (optional) | Authenticator [SecOCAuthInfoTruncLength]] (RS_Main_00510)



Note: The Freshness Counter and the Authenticator included as part of the Secured I-PDU may be truncated per configuration specific to the identifier of the Secured I-PDU. Also, Freshness Value may be a part of Authentic I-PDU.

[PRS_SecOc_00212] [The SecOc module shall copy the complete Authentic I--PDU to its internal memory before starting transmission of the corresponding Secured I-PDU.] (RS_Main_00510)

Note: This means there is no dependency between the IF/TP configuration of Up versus Lower PDU interfaces.

[PRS_SecOc_00213] [If SecOCTxSecuredPduCollection is used, then SecOC shall transmit the Secured I-PDU as two messages: The original Authentic I-PDU and a separate Cryptographic I-PDU. The Cryptographic I-PDU shall contain all Authentication Information of the Secured I-PDU, so that the Authentic I-PDU and the Cryptographic I-PDU contain all information necessary to reconstruct the Secured I-PDU.|(RS_Main_00510)

[PRS_SecOc_00214] [SecOC shall transmit an Authentic I-PDU and its corresponding Cryptographic I-PDU within the same main function cycle.] (RS_Main_00510)

[PRS_SecOc_00215] [If SecOCTxSecuredPduCollection is used then SecOC shall repeat a part of the Authentic I-PDU inside the Cryptographic I-PDU as Message Linker and the Cryptographic I-PDU shall be constructed as Cryptographic I-PDU = Authentication Data | Message Linker | (RS_Main_00510)

Note: "|" denotes concatenation

[PRS_SecOc_00216] [If SecOCUseMessageLink is used then SecOC shall use the value at bit position SecOCMessageLinkPos of length SecOCMessageLinkLen bits inside the Authentic I-PDU as the Message Linker. | (RS_Main_00510)

[PRS_SecOc_00217] [The SecOc module shall provide sufficient buffer capacities to store the incoming Authentic I-PDU, the outgoing Secured I-PDU and all intermediate data of the authentication process according to the process described in [PRS_SecOc_00200].] (RS_Main_00510)

[PRS_SecOc_00218] [The Secoc module shall provide separate buffers for the Authentic I-PDU and the Secured I-PDU.] (RS_Main_00510)

[PRS_SecOc_00219] [Any transmission request from the upper layer interfaces of the communication stack shall overwrite the buffer that contains the Authentic I-PDU without affecting the buffer of the respective Secured I-PDU.|(SRS_BSW_00426)

Thus, upper layer updates for Authentic I-PDUs could be processed without affecting ongoing transmission activities of Secured I-PDUs with the lower layer communication module.

[PRS_SecOc_00220] [For a Tx Secured I-PDU with SecOCAuthPduHeader-Length > 0, the SecOC module shall add the Secured I-PDU Header to the Secured I-PDU with the length of the Authentic I-PDU within the Secured I-PDU, to handle dynamic Authentic I-PDU.|(RS Main 00510)



5.1.3 Verification of I-PDUs

[PRS_SecOc_00300] [The verification of a Secured I-PDU consists of the following six steps:

- 1. Parse Authentic I-PDU, Freshness Value and Authenticator
- 2. Get Freshness Value from Freshness Manager
- 3. Construct Data to Authentication
- 4. Verify Authentication Information
- 5. Send Confirmation to Freshness Manager
- 6. Pass Authentic I-PDU to upper layer

(RS Main 00510)

[PRS_SecOc_00301] [For every processed Secured I-PDU within SecOC an authentication build counter and an authentication verify attempt counter shall be maintained.] (RS_Main_00510)

[PRS_SecOc_00302] [Upon the initial processing of a received Secured I-PDU, the authentication build counter and the authentication verify attempt counter shall be set to $0.|(RS_Main_00510)$

[PRS_SecOc_00303] [If the query of the freshness value for the received PDU does not return a result (example: a new freshness value could not be provided) the authentication build counter shall be incremented and no attempt for verification of authentication shall be executed.] (RS_Main_00510)

[PRS_SecOc_00304] [If the verification of the authenticator returns a recoverable error (example: crypto stack is busy), the authentication build counter shall be incremented.] (RS_Main_00510)

[PRS_SecOc_00305] [If the authentication build attempts have failed and the authentication build counter has not yet reached the configuration value, the freshness attempt and the Authenticator verification shall be retried in the next call to the Rx main function.] (RS Main 00510)

[PRS_SecOc_00306] [If the verification of the Authenticator could be successfully executed but the verification failed (e.g. the MAC verification has failed or the key was invalid), the authentication verify attempt counter shall be incremented and the authentication build counter shall be set to $0.\]$ (RS_Main_00510)

Note: Resetting the authentication build counter shall prevent to drop the authentication process too early even though authentication verify attempts are still possible.

[PRS_SecOc_00307] [If the authentication build counter has reached the configuration value SecOCAuthenticationBuildAttempts the SecOC module shall remove the Authentic I-PDU from its internal buffer and shall drop





the received message. The VerificationResultType shall be set to SECOC_AUTHENTICATIONBUILDFAILURE.

If Secoc_VerifyStatusOverride is used, the verification result and I-PDU are handled according to overrideStatus value. (RS Main 00510)

[PRS_SecOc_00308] [If the query of the freshness function returns a non-recoverable error (example: a systematic failure due to freshness value configuration) the SecOC module shall remove the Authentic I-PDU from its internal buffer and shall drop the received message. The VerificationResultType shall be set to $SECOC_FRESHNESSFAILURE.$ (/)

[PRS_SecOc_00309] [If the authentication verify attempt counter has reached the configuration value SecOcAuthenticationVerifyAttempts or the verification of the Authenticator has returned a non-recoverable error (example: a systematic error due to a not configured key) the SecOc module shall remove the Authentic I-PDU from its internal buffer and shall drop the received message. The Verification-ResultType shall be set to SECOC_VERIFICATIONFAILURE. If SecOc_VerifyStatusOverride is used, the verification result and I-PDU are handled according to overrideStatus value.] (RS_Main_00510)

[PRS_SecOc_00310] [If the verification of the Authenticator was successful, the VerificationResultType shall be set to SECOC_VERIFICATIONSUCCESS.] (RS_-Main 00510)

[PRS_SecOc_00311] [The Freshness Management shall use the verification status callout function to get the result of the verification of a Secured I-PDU. This notification can be used as example to synchronize additional freshness attempts or can be used for counter increments.] (RS_Main_00510)

Note: Secoc allows to overwrite the status. Therefore, care must be taken if the Freshness Management relies on the status callout while status overwrite function is also used. This can lead to conflicts in the Freshness Management and may lead to incorrect freshness values.

[PRS_SecOc_00312] [If the Rx freshness request function returns a non-recoverable error (example: a systematic failure due to freshness value configuration) the verification of an Authentic I-PDU is considered to be failed and the authentication retry counter for this PDU shall be incremented. If the number of authentication attempts has reached SecOCAuthenticationVerifyAttempts, the SecOC module shall remove the Authentic I-PDU from its internal buffer. The failure SECOCE_RE_FRESHNESS_FAILURE shall be reported. (RS_Main_00510)

[PRS_SecOc_00313] [If SecOCRxSecuredPduCollection is used, then SecOC shall not perform any verification until it has received both the Authentic I-PDU and Cryptographic I-PDU which make up the Secured I-PDU. Only after both have been received SecOC shall attempt to verify the resulting Secured I-PDU. If SecOC_VerifyStatusOverride is used, the verification result and I-PDU are handled according to overrideStatus value.] (RS_Main_00510)



Specification of Secure Onboard Communication Protocol AUTOSAR FO R21-11

Note: This applies to all instances when a Secured I-PDU is received by SecOC from the lower layer, which happens in parts as described above when SecOCRxSecured-PduCollection is used. There is no further distinction made throughout this document to avoid duplication and clutter.

[PRS_SecOc_00314] [If SecOCRxSecuredPduCollection is used then SecOC shall not attempt to verify the Secured I-PDU until it has received and buffered an Authentic I-PDU and Cryptographic I-PDU with matching Message Linker values. If SecOC_VerifyStatusOverride is used, the verification result and I-PDU are handled according to overrideStatus value. | (RS Main 00510)

Note: If If SecocuseMessageLink has 0 multiplicity, it means If SecocMessageLinkLen is 0 and that Message Linker Values are always matching.

[PRS_SecOc_00315] [Upon reception of a Secured I-PDU, SecOC shall parse the Authentic I-PDU, the Freshness Value and the Authenticator from it.] (RS_-Main_00510)

[PRS_SecOc_00316] [The SecOC module shall construct the data that is used to calculate the Authenticator (DataToAuthenticator) on the receiver side. This data is comprised of SecOCDataId | AuthenticIPDU | FreshnessVerifyValue.] (RS_-Main 00510)

[PRS_SecOc_00317] [The Secoc module shall verify the Authenticator by passing DataToAuthenticator, length of DataToAuthenticator, the Authenticator parsed from Secured I-PDU, and SecocAuthInfoTruncLength into the authentication algorithm corresponding to configured cryptographic service. If Secoc_-VerifyStatusOverride is used, the verification result and I-PDU are handled according to overrideStatus value.] (RS_Main_00510)



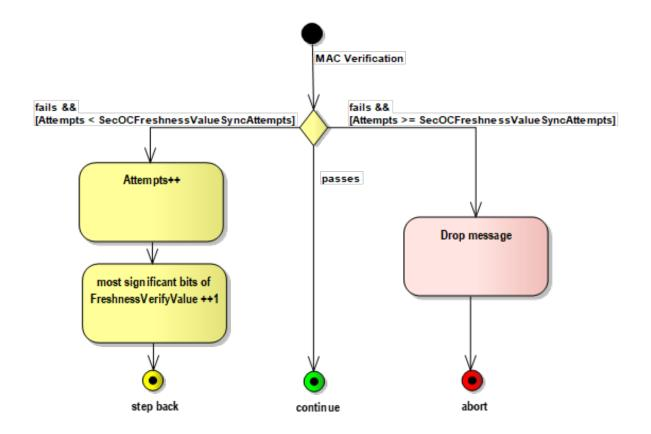


Figure 5.3: Verification of MAC

[PRS_SecOc_00318] [The SecOC module shall report each individual verification status (the final one as well as all intermediate ones) according to its current configuration (see parameter SecOCVerificationStatusPropagationMode).] (RS_Main_-00510)

Note: If the Freshness Manager requires the status of a Secured I-PDU if it was verified successfully or not, e.g. to synchronize time or counter, then this status shall be taken from the VerificationStatus service provided by Secoc.

5.1.3.1 Successful verification of I-PDUs

[PRS_SecOc_00320] [If the verification of a Secured I-PDU was successful or the status override was set accordingly, the SecOC module shall pass the Authentic I--PDU to the upper layer communication modules using the lower layer interfaces of the communication stack.] (RS_Main_00510)



5.1.3.2 Skipping Authentication for Secured I-PDUs at SecOC

[PRS_SecOc_00330] For a Rx Secured I-PDU, there should be a configuration option to skip the verification. In this case the SecOC module shall extract the Authentic I-PDU without Authentication. $|(SRS_BSW_00385)|$

5.1.3.3 Error handling and discarding of reception

[PRS_SecOc_00340] [If the lower layer transport protocol module reports an error during reception of a Secured I-PDU, the SecOC module shall drop the Secured I-PDU and free all corresponding buffers. | (SRS_BSW_00385)

[PRS_SecOc_00341] [If the Crypto module reports an error during verification (verification cannot be performed) of a Secured I-PDU, the SecOC module shall not provide the Authentic I-PDU. It shall keep the Secured I-PDU (if not overwritten by an incoming Secured I-PDU of the same type) and start the verification with the next call of the scheduled main function. | (RS_Main_00510, SRS_BSW_00385)

[PRS_SecOc_00342] [If SecOC has received both an Authentic I-PDU and a Cryptographic PDU and the verification of the resulting Secured I-PDU fails, both the Authentic and Cryptographic I-PDU shall remain buffered and verification shall be reattempted each time new data for any of them is received. | (RS Main 00510)

Note: This and the above requirement ensure that even if either an Authentic I--PDU or a Cryptographic I-PDU is lost in transit, Secoc will still function as expected as soon as an Authentic I-PDU and its corresponding Cryptographic I-PDU are received in direct succession.

5.2 Initialization

The Secoc module provides an initialization function. This function initializes all internal global variables and the buffers to store the Secoc I-PDUs and all intermediate results. The environment of the Secoc shall call the initialization function before calling any other function of the Secoc module except function that return information about Secoc implementation (example: version information). The implementer has to take care of errors that might be returned by calling Secoc functions before initialization.

[PRS_SecOc_00400] [Within SecOC initialization function, the module shall initialize all internal global variables and the buffers of the SecOC I-PDUs.] (RS_Main_00510)

[PRS_SecOc_00401] [The AUTOSAR SecOC module shall fill not used areas of a transmitted Secured PDU with a value determined by configuration parameter SecOCTXPduUnusedAreasDefault e.g. 0xFF.|(SRS_BSW_00101)



5.3 Error detection

[PRS_SecOc_00500] [The Secoc module shall be able to report errors in case the module is called before initialization, in case a freshness value cannot be provided or in case a there is no cryptographic operation configured for the verification check.] (SRS BSW 00337, SRS BSW 00350, SRS BSW 00385, SRS BSW 00450)

5.4 Security Profiles

5.4.1 Overview of security profiles

The specification of the module Secure Onboard Communication allows different configurations for which cryptographic algorithms and modes to use for the MAC calculation and how the truncation of the MAC and freshness value (if applicable) shall be done. The security profiles provide a consistent set of values for a subset of configuration parameters that are relevant for the configuration of Secure Onboard Communication.

[PRS_SecOc_00600] [Each Security Profile shall provide the configuration values for the authentication algorithm (parameter algorithmFamily, algorithmMode and algorithmSecondaryFamily in CryptoServicePrimitive), length of freshness Value, if applicable (parameter SecOCFreshnessValueLength), length of truncated Freshness Value (parameter SecOCFreshnessValueTruncLength), length of truncated MAC (parameter SecOCAuthInfoTruncLength), and a description of the profile. | (RS Main 00510)

5.4.2 SecOC Profile 1 (or 24Bit-CMAC-8Bit-FV)

[PRS_SecOc_00610] [Using the CMAC algorithm based on AES-128 according to NIST SP 800-38B to calculate the MAC, use the eight least significant bit of the freshness value as truncated freshness value and use the 24 most significant bits of the MAC as truncated MAC.] (RS_Main_00510)

Parameter	Configuration value
The algorithm for the MAC (parameter algorithmFamily)	CRYPTO_ALGOFAM_AES
The algorithm mode for the MAC (parameter algorithmMode)	CRYPTO_ALGOMODE_CMAC
Additional algorithm family configuration (parameter algo-	CRYPTO_ALGOFAM_NOT_SET
rithmSecondaryFamily, not used in this profile)	
Length of Freshness Value (parameter SecOCFreshnessVal-	Not Specified
ueLength)	
Length of truncated Freshness Value (parameter SecocFresh-	8 bits
nessValueTruncLength	
Length of truncated MAC (parameter SecOCAuthInfoTrun-	24 bits
cLength)	



5.4.3 SecOC Profile 2 (or 24Bit-CMAC-No-FV)

[PRS_SecOc_00620] [Using the CMAC algorithm based on AES-128 according to NIST SP 800-38B to calculate the MAC, don't use any freshness value at all and use the 24 most significant bits of the MAC as truncated MAC. The profile shall only be used if no synchronized freshness value is established. There is no restriction to a special bus.] (RS_Main_00510)

Parameter	Configuration value
The algorithm for the MAC (parameter algorithmFamily)	CRYPTO_ALGOFAM_AES
The algorithm mode for the MAC (parameter algorithmMode)	CRYPTO_ALGOMODE_CMAC
Additional algorithm family configuration (parameter algo-	CRYPTO_ALGOFAM_NOT_SET
rithmSecondaryFamily, not used in this profile)	
Length of Freshness Value (parameter SecOCFreshnessVal-	0
ueLength)	
Length of truncated Freshness Value (parameter SecocFresh-	0 bits
nessValueTruncLength	
Length of truncated MAC (parameter SecOCAuthInfoTrun-	24 bits
cLength)	

5.4.4 SecOC Profile 3 (or JASPAR)

[PRS_SecOc_00630] [This profile depicts one configuration and usage of the JasPar counter base FV with Master-Slave Synchronization method. It uses the CMAC algorithm based on AES-128 according to NIST SP 800-38B Appendix-A to calculate the MAC. Use the 4 least significant bits of the freshness value as truncated freshness value and use the 28 most significant bits of the MAC as truncated MAC. Freshness Value provided to Secoc shall be constructed as described in the [UC_SecOC_00202]. The profile shall be used for CAN. | (RS Main 00510)

Parameter	Configuration value
The algorithm for the MAC (parameter algorithmFamily)	CRYPTO_ALGOFAM_AES
The algorithm mode for the MAC (parameter algorithmMode)	CRYPTO_ALGOMODE_CMAC
Additional algorithm family configuration (parameter algo-	CRYPTO_ALGOFAM_NOT_SET
rithmSecondaryFamily, not used in this profile)	
Length of Freshness Value (parameter SecOCFreshnessVal-	64 bits
ueLength)	
Length of truncated Freshness Value (parameter SecocFresh-	4 bits
nessValueTruncLength	
Length of truncated MAC (parameter SecOCAuthInfoTrun-	24 bits
cLength)	

6 Configuration parameters

The table below describes the configuration parameters for the protocol. For the communication between AP and CP using SOME/IP network binding or raw data streaming, the protocol has a reduced functionality, therefore some parameters are not available



in AP or they are implementation specific. These are described in column "Applicability to AP SOME/IP network binding". As a consequence, the requirements referring these parameters are not applicable either. The parameters that are not available are because following features are not available:

- It is not possible to use part of the Authentic PDU to construct as freshness information
- It is not possible to separate the Secure PDU in two different PDUs: Authentic and Cryptographic PDUs
- Provision of Freshness value already truncated by FM (the truncation is always done by Secoc)

Parameter	Description	Applicability to AP SOME/IP network binding
SecOCAuthPduHeaderLength	This parameter indicates the length (in bytes) of the Secured I-PDU Header in the Secured I-PDU. The length of zero means there's no header in the PDU.	no
SecOCFreshnessValueTrun- cLength	This parameter defines the length in bits of the Freshness Value to be included in the payload of the Secured I-PDU. This length is specific to the least significant bits of the complete Freshness Counter. If the parameter is 0 no Freshness Value is included in the Secured I-PDU.	yes
SecOCUseAuthDataFreshness	A Boolean value that indicates if a part of the Authentic I-PDU shall be passed on to the SWC that verifies and generates the Freshness. If it is set to TRUE, the values SecocauthDataFreshnessLen must be set to specify the bit position and length within the Authentic I-PDU.	no
SecOCAuthDataFreshnessStart- Position	This value determines the start position in bits (uint16) of the Authentic PDU that shall be passed on to the Freshness SWC.	no





AUTOSAR Specification of Secure Onboard Communication AUTOSAR FO R21-11

\triangle

SecOCAuthDataFreshnessLen	This attribute defines the length in bits of the authentic PDU data that is passed to the SWC that verifies and generates the Freshness.	no
SecOCProvideTxTruncatedFreshnessValue	This parameter specifies if the Tx query freshness function provides the truncated freshness info instead of generating this by Secoc in this case, Secoc shall add this data to the Authentic PDU instead of truncating the freshness value.	no
SecOCAuthenticationBuildAt- tempts	Parameter specifies the number of authentication build attempts.	Implementation specific
SecOCDefaultAuthenticationInformationPattern	The parameter describes the behavior of Secoc when authentication build counter has reached the configuration value SecocAuthenticationBuildattempts, or the query of the freshness function returns non-recoverable error (example: a systematic failure due to freshness value configuration) or the calculation of the Authenticator has returned a non-recoverable error (example: a systematic failure due wrong crypto configuration or missing key). If the configuration parameter is not present, Secoc module shall remove the Authentic I-PDU from its internal buffer and cancel the transmission request If the configuration parameter is present, Secoc will use this value for each byte of Freshness Value and Authenticator when building the Authentication Information, and will not cancel the transmission request.	Implementation specific





AUTOSAR Specification of Secure Onboard Communication AUTOSAR FO R21-11

\triangle

SecOCAuthenticationVerifyAttempts	This parameter specifies the number of authentication verify attempts that are to be carried out when the verification of the authentication information failed for a given Secured I-PDU. If zero is set, then only one authentication verification attempt is done.	Implementation specific
SecOCDatald	TTis parameter defines a unique numerical identifier for the Secured I-PDU.	yes
SecOCFreshnessValueID	This parameter defines the Id of the Freshness Value	yes
SecOCTxAuthServiceConfigRef	This reference is used to define which crypto service function is called for authentication	Implementation specific
SecOCAuthInfoTruncLength	This parameter defines the length in bits of the authentication code to be included in the payload of the Secured I-PDU.	yes
SecOC_VerifyStatusOverride	When this configuration option is set to TRUE then the functionality inside the function Secoc VerifyStatusOverride to send I-PDUs to upper layer independent of the verification result is enabled.	Implementation specific
SecOCTxSecuredPduCollection	Two separate Pdus are transmitted to the lower layer: Authentic I-PDU and Cryptographic I-PDU.	no
SecOCFreshnessValueLength	This parameter defines the complete length in bits of the Freshness Value. As long as the key doesn't change the counter shall not overflow. The length of the counter shall be determined based on the expected lifetime of the corresponding key and frequency of usage of the counter.	yes





 \triangle

SecOCTxPduUnusedAreasDe- fault	The AUTOSAR Secoc module fills not used areas of a transmitted Secured Pdu with this byte pattern. This attribute is mandatory to avoid undefined behavior.	Implementation specific
SecOCUseMessageLink	Secoc links an Authentic I-PDU and Cryptographic I-PDU together by repeating a specific part (Message Linker) of the Authentic I-PDU in the Cryptographic I-PDU.	no
SecOCMessageLinkPos	The position of the Message Linker inside the Authentic I-PDU in bits. The bit counting is done according to 01068 and the bit ordering is done according to TPS_SYST_01069.	no
SecOCMessageLinkLen	Length of the Message Linker inside the Authentic I-PDU in bits.	no
SecOCSecuredRxPduVerification	This parameter defines whether the signature authentication or MAC verification shall be performed on this Secured I-PDU. If set to false, the SecoC module extracts the Authentic I-PDU from the Secured I-PDU without verification.	no

7 Protocol usage and guidelines

This chapter has no content.

References

- [1] IEC: The Basic Model, IEC Norm
- [2] NIST: Secure Hash Standard (SHS) http://csrc.nist.gov/publications/fips/fips180-4/fips-180-4.pdf
- [3] NIST: Announcing the Advanced Encryption Standard (AES) http://csrc.nist.gov/publications/fips/fips197/fips-197.pdf



Specification of Secure Onboard Communication Protocol AUTOSAR FO R21-11

[4] NIST Special Publication 800-38B: Recommendation for Block Cipher Modes of Operation: The CMAC Mode for Authentication http://csrc.nist.gov/publications/nistpubs/800-38B/SP_800-38B.pdf