

<b>Document Title</b>	Specification of Function Inhibition Manager
Document Owner	AUTOSAR
Document Responsibility	AUTOSAR
Document Identification No	82

Document Status	published
Part of AUTOSAR Standard	Classic Platform
Part of Standard Release	R20-11

Document Change History			
Date	Release	Changed by	Description
2020-11-30	R20-11	AUTOSAR Release Management	<ul> <li>requirement SWS_Fim_00010     degraded to explanatory description</li> <li>requirement SWS_Fim_00062     removed</li> </ul>
2019-11-28	R19-11	AUTOSAR Release Management	<ul><li>No content changes</li><li>Changed Document Status from Final to published</li></ul>
2018-10-31	4.4.0	AUTOSAR Release Management	<ul> <li>Editorial changes</li> <li>corrections regarding Dem and Fim interaction during start-up</li> </ul>
2017-12-08	4.3.1	AUTOSAR Release Management	Minor corrections / clarifications / editorial changes; For details please refer to the ChangeDocumentation



2016-11-30	4.3.0	AUTOSAR Release Management	<ul> <li>Renaming of Event Status to Monitor Status following redesign of Dem/DCM interface</li> <li>Changed usage of Dem_GetEventStatus to Dem_GetMonitorStatus and renamed</li> <li>FiM_DemTriggerOnEventStatus to FiM_DemTriggerOnMonitorStatus Interfaces following redesign of Dem/DCM interface</li> <li>Removed requirement SWS_Fim_00073</li> <li>minor corrections / clarifications / editorial changes; For details please refer to the ChangeDocumentation</li> </ul>
2015-07-31	4.2.2	AUTOSAR Release Management	<ul> <li>Fim considers EventAvailbilty/ EventSuppression</li> <li>Modified Initialization Sequence</li> <li>minor corrections / clarifications / editorial changes; For details please refer to the ChangeDocumentation</li> </ul>
2014-10-31	4.2.1	AUTOSAR Release Management	<ul> <li>Simplification of FiM configuration</li> <li>Support of "Monitored Components"</li> <li>Postbuild configuration clean up</li> <li>Editorial changes</li> </ul>
2014-03-31	4.1.3	AUTOSAR Release Management	Revised development error codes     Editorial changes
2013-10-31	4.1.2	AUTOSAR Release Management	<ul> <li>Change containers FiMFID and FiMInhibitationConfiguration</li> <li>Editorial changes</li> <li>Removed chapter(s) on change documentation</li> </ul>



2013-03-15	4.1.1	AUTOSAR Administration	<ul> <li>Apply new requirement format and requirement IDs (leading zeros to reach 5 digits)</li> <li>Move general requirements to AUTOSAR_SWS_BSWGeneral [1]</li> <li>Add formal description of the Standardized AUTOSAR Interface for the Fim service. Types are formalized so that the types generated by the RTE can be used for the Fim APIs.</li> </ul>
2011-12-22	4.0.3	AUTOSAR Administration	<ul> <li>Renaming of FiMCyclicEventEvaluation configuration parameter into FiMEventUpdateTriggeredByDem</li> <li>Reformulation of [SWS_Fim_00070], SWS_Fim_00073</li> <li>Inhibition masks use TestFailed bit instead of TestFailedThisOperationCycle</li> <li>File structure schema changed</li> <li>Initialization sequence diagram added</li> <li>Remove development error FIM_E_EVENTID_OUT_OF_RANGE</li> </ul>
2010-09-30	3.1.5	AUTOSAR Administration	<ul> <li>Intra module checks updated</li> <li>Corrected multiplicity of configuration parameters FiMInhChoicedemRef and FiMInhChoiceSumRef</li> <li>Introduction of ImplementationDataType replacing IntegerType and Boolean</li> <li>Clarification of chapter describing interaction between Dem and FiM 7.2.2.3</li> <li>Relocation of [SWS_Fim_00067] explaining evaluation by the FiM of Dem events</li> <li>Addition of a new requirement describing the standardized AUTOSAR interface [SWS_Fim_00090]</li> </ul>



2010-02-02	3.1.4	AUTOSAR Administration	Legal disclaimer revised
2008-08-13	3.1.1	AUTOSAR Administration	<ul> <li>OBD related chapter added 7.2.3</li> <li>Corrected error description</li> <li>Legal disclaimer revised</li> </ul>
2007-12-21	3.0.1	AUTOSAR Administration	<ul> <li>Error classification extended to report invocation with NULL pointer</li> <li>Corrected InternalBehavior of FiM to fit to API's reentrant behavior</li> <li>Minimum value of parameter FimMaxSummaryLinks fixed</li> <li>Document meta information extended</li> <li>Small layout adaptations made</li> </ul>
2007-01-24	2.1.15	AUTOSAR Administration	<ul><li> "Advice for users" revised</li><li> "Revision Information" added</li></ul>
	2.1.14	AUTOSAR Administration	<ul> <li>Modification of the FiM data structure: Several summarized events can be assigned to the FimInhibition-Configuration</li> <li>Inserted corrected sequence charts for FiM initialization phase and FiM_DemTriggerOnEventStatus</li> <li>Added file MemMap.h to header file structure</li> <li>Added requirement for extended header file structure (Schedule Manager)</li> <li>Added SchM_FiM.h to header file structure</li> <li>Legal disclaimer revised</li> </ul>
2006-05-16	2.0	AUTOSAR Administration	Initial Release



#### **Disclaimer**

This work (specification and/or software implementation) and the material contained in it, as released by AUTOSAR, is for the purpose of information only. AUTOSAR and the companies that have contributed to it shall not be liable for any use of the work.

The material contained in this work is protected by copyright and other types of intellectual property rights. The commercial exploitation of the material contained in this work requires a license to such intellectual property rights.

This work may be utilized or reproduced without any modification, in any form or by any means, for informational purposes only. For any other purpose, no part of the work may be utilized or reproduced, in any form or by any means, without permission in writing from the publisher.

The work has been developed for automotive applications only. It has neither been developed, nor tested for non-automotive applications.

The word AUTOSAR and the AUTOSAR logo are registered trademarks.



# **Table of Contents**

1	Introduction and functional overview	9	
2	Acronyms and abbreviations	10	
3	Related documentation		
	3.1 Input documents	11 12 12	
4	Constraints and assumptions	13	
	4.1 Limitations	13 13	
5	Dependencies on other modules	14	
	5.1         Requirements	14 14	
6	Requirements traceability	16	
7	Functional specification	20	
	7.1 Background & Rationale 7.2 Requirements 7.2.1 FiM core variables 7.2.1.1 Definition of 'Diagnostic Event' 7.2.1.2 Definition of 'Monitor Status' 7.2.1.3 Definition of 'Monitored Component' 7.2.1.4 Definition of 'Summarized Event' 7.2.1.5 Definition of 'Function Identifier' 7.2.1.6 Definition of 'Function Identifier permission state' 7.2.2 FiM core functionalities 7.2.2.1 Initialization 7.2.2.2 FiM Data Structure 7.2.2.3 Interaction between Dem and Function Inhibition Manager (FiM) 7.2.2.4 Interaction between SW-Components and Function Inhibition Manager (FiM)	20 20 20 20 21 21 23 23 24 25	
		28 29	
	7.2.3.1 In-Use-Monitor Performance Ratio (IUMPR) Support  7.3 Error classification	29 30 30 30 30 30	



	7.4	Configuration Co	onstraints	30
8	API	specification		31
	8.1	Imported types		31
	8.2			
			onfigType	
	8.3		ons	
			ce ECUState Manager <-> FiM	
		8.3.1.1	FiM Init	
		8.3.2 Interfac	ce SW-Components <-> FiM	32
		8.3.2.1	FiM_GetFunctionPermission	32
		8.3.2.2	FiM_SetFunctionAvailable	33
		8.3.3 Interfac	ce Dem <-> FiM	
		8.3.3.1	FiM_DemTriggerOnMonitorStatus	34
		8.3.3.2	FiM_ DemTriggerOnComponentStatus	35
		8.3.3.3	FiM_DemInit	35
		8.3.3.4	FiM_GetVersionInfo	36
		8.3.4 Call-ba	ack notifications	36
		8.3.5 Schedu	uled functions	37
		8.3.5.1	FiM_MainFunction	37
		8.3.6 Expect	ted Interfaces	37
		8.3.6.1	Mandatory Interfaces	38
		8.3.6.2	Optional Interfaces	38
	8.4		es	38
		8.4.1 Client-	Server-Interfaces	38
		8.4.1.1	FiM_FunctionInhibition	38
		8.4.1.2	FiM_ControlFunctionAvailable	39
		8.4.2 Implem	nentation Data Types	
		8.4.2.1	<del>_</del>	
		8.4.4 Interna	al Behavior	41
9	Sequ	uence diagrams		42
	9.1	Initialization sequ	uence of FiM	42
	9.2	-	rOnMonitorStatus	42
10	Conf	iguration specifica		44
	10.1	How to read this	chapter	44
	10.2		configuration parameters	44
				44
			eneral	45
			nfigSet	50
			D	51
			nibitionConfiguration	52
			mmaryEvent	57
	10.3		nation	





A Not applicable requirements

58



# 1 Introduction and functional overview

The Function Inhibition Manager is responsible for providing a control mechanism for software components and the functionality therein. In this context, a functionality can be built up of the contents of one, several or parts of runnable entities with the same set of permission / inhibit conditions. By means of the FiM, inhibiting ( deactivation of application function) these functionalities can be configured and even modified during runtime (post-built configuration).

Functionality and runnable entity are different and independent types of classifications. Runnable entities are mainly characterized by their scheduling requirements. In contrast to that, functionalities are classified by their inhibit conditions. The services of the FiM focus on functionalities in SW-Cs, however, they are not limited to them. Functionalities of the BSW can also use the FiM services.

The functionalities are assigned to an identifier (FID - function identifier) along with the inhibit conditions for that particular identifier. The functionalities poll for the permission state of their respective FIDs before execution. If an inhibit condition comes true for a particular identifier, the corresponding functionality shall not be executed anymore.

The FiM is closely related to the Dem since diagnostic events and their status information are supported as inhibit conditions. Hence, functionality which needs to be stopped in case of a failure, e.g. of a certain sensor, can be represented by a particular identifier. If the failure is detected and the event is reported to the Dem, the FiM then inhibits the FID and therefore the corresponding functionality.

In order to handle the relation of functionality and linked events, the identifier and inhibit conditions of the functionality have been introduced into the SW-C template (equivalence for BSW) and during configuration, data structures are built up to deal with the sensitiveness of the identifiers against certain events

Software components can be integrated into a new environment as a collection of events which can be configured without big effort. Furthermore, system analysis is supported when questions as, for example, "Which functionality is inhibited if a particular event is detected?" arise. The data basis of the FiM serves as documentation of the configured relations between events and the SW-C to be inhibited.

In AUTOSAR, the RTE deals with SW-C in terms of their interfaces and scheduling requirements. In contrast to that, the FiM deals with inhibit conditions and provides supporting mechanisms for controlling functionalities via respective identifiers (FID). Therefore, the FiM concept and RTE concept do not interfere with each other.

The basic targets of the FiM specification document are:

- Standardization of APIs
- Introduction of possible implementation approaches
- Provide the ability for a common approach of OEM and supplier



# 2 Acronyms and abbreviations

Abbreviation / Acronym:	Description:	
Activity state	The activity state is the status of a software component being executed. The activity state results from the permission state as a precondition and physical enable condition, too. It is not calculated by the FiM and not available as a status variable. It can only be derived from local information within a software component. For further details, see chapter 7.2.1.6.	
API	Application Programming Interface	
BSW	Basic Software	
Dem	Diagnostic Event Manager	
ECU	Electronic Control Unit	
FID	Function Identifier	
FiM	Function Inhibition Manager	
Functionality	Functionality comprises User-visible and User-non-visible functional aspects of a system (AUTOSAR_Glossary.pdf [2]).	
	In addition to that - in the FiM context - a functionality can be built up of the contents of one, several or parts of runnable entities with the same set of permission / inhibit conditions. By means of the FiM, the inhibition of these functionalities can be configured and even modified by calibration. Each functionality is represented by a unique FunctionId. A functionality is characterized by a specific set of inhibit condition in contrast to runnable entities having specific scheduling conditions.	
HW	Hardware	
ID	Identification/Identifier	
Inhibition Condition	The relation between one FID, an inhibition mask and the status of a Dem event/component. (see FiMInhibitionConfiguration)	
ISO	International Standardization Organization	
MIL	Malfunction Indication Light	
Monitoring function	Part of the Software Component.	
	<ul> <li>Mechanism to monitor and finally to detect a fault of a certain sensor, actuator or could be a plausibility check</li> </ul>	
	<ul> <li>Reports states about events from internal processing of a SW-C or from further processing of return values of other basic software modules.</li> </ul>	
	See also AUTOSAR_SWS_DiagnosticEventManager [3]	
NVRAM	Non volatile Memory	
OBD	On-board Diagnostics	
OBDII	Emission-related On-board Diagnostics	
OEM	Original Equipment Manufacturer	
OS	Operating System	
Permission state	The permission state contains the information whether a functionality, represented by its FID, can be executed or whether it shall not run. The state is controlled by the FiM based on reported events. For further details, see chapter 7.2.1.6.	
RAM	Random Access Memory	
ROM	Read-only Memory	
RTE	Runtime Environment	
Runnable entity	A Runnable Entity is a part of an Atomic Software-Component, which can be executed and scheduled independently from the other Runnable Entities of this Atomic Software-Component. It is described by a sequence of instructions that can be started by the RTE. Each runnable entity is associated with exactly one EntryPoint.	
SW-C	Software Component	
UDS	Unified Diagnostic Services	
WP	Autosar Work Package	





 $\triangle$ 

Abbreviation / Acronym:	Description:
Xxx_	Placeholder for an API provider

**Table 2.1: Abbreviations and Acronyms** 

# 3 Related documentation

# 3.1 Input documents

- [1] General Specification of Basic Software Modules AUTOSAR\_SWS\_BSWGeneral
- [2] Glossary
  AUTOSAR\_TR\_Glossary
- [3] Specification of Diagnostic Event Manager AUTOSAR\_SWS\_DiagnosticEventManager
- [4] Requirements on Function Inhibition Manager AUTOSAR\_SRS\_FunctionInhibitionManager
- [5] Virtual Functional Bus AUTOSAR\_EXP\_VFB
- [6] Software Component Template AUTOSAR\_TPS\_SoftwareComponentTemplate



## 3.2 Related standards and norms

- [13] IEC 7498-1 The Basic Model, IEC Norm, 1994
- [14] D1.5-General Architecture; ITEA/EAST-EEA, Version 1.0; chapter 3, page 72 et seq.
- [15] D2.1-Embedded Basic Software Structure Requirements; ITEA/EAST-EEA, Version 1.0 or higher
- [16] D2.2-Description of existing solutions; ITEA/EAST-EEA, Version 1.0 or higher.

# 3.3 Related specification

AUTOSAR provides a General Specification on Basic Software modules [1, SWS BSW General], which is also valid for Function Inhibition Manager.

Thus, the specification SWS BSW General shall be considered as additional and required specification for Function Inhibition Manager.



# 4 Constraints and assumptions

[SWS Fim 00007] [FID numbers shall be unique per FiM.] (SRS Fim 04701)

Since communication between software components and basic software is limited to one ECU, the FiM can only control FIDs being located on the same ECU. Note that the RTE does currently not support communication between basic software and software components located on different ECUs.

# 4.1 Limitations

Timing constrains have to be considered for the whole system. Note that the process and response times strongly depend on the implementation of the FiM module. Hence, if there are explicit needs for faster responses of the FiM than the cycle (time slice of the task) these needs have to be considered by the FiM implementation specifically by the affected application. Special measures have to be implemented by the FiM which are not explicitly specified in this AUTOSAR document, since here, the implementation is - on purpose - not prescribed.

[SWS\_Fim\_00043] [The FiM shall compute the permission of a FID independently of the state of other FIDs. | (SRS\_Fim\_04706)

Interdependencies between FIDs are not supported by the FiM. That means an FID does not influence another FID.

# 4.2 Applicability to car domains

The FiM is designed to fulfill the design demands for ECUs with respect to a central handling of reactions of the system upon detected malfunctions, e.g. open circuit or shortcut. Therefore, the immediate domain of applicability of the FiM is currently body, chassis and powertrain ECUs. However, there is no reason that the FiM cannot be used in implementations of ECUs for other car domains as, for example, infotainment.

One major constraint is that the FiM alone will NOT be able to handle SW-Components that are:

- 1. time critical They might be too slow for local reconfigurations (fast backup reaction in case of e.g. invalid signals).
- 2. physically interactive They might not be sufficiently flexible.
- 3. safety critical They might not have sufficient software integrity.



# 5 Dependencies on other modules

[SWS\_Fim\_00044] [The AUTOSAR Function Inhibition Manager (FiM) has interfaces and dependencies on the Diagnostic Event Manager (Dem), the Software Components (SW-C) with FID interface, the ECU State Manager, the RTE and the BSW modules supposed to be inhibited by the FiM.] (SRS\_BSW\_00384)

- The Diagnostic Event Manager (Dem) is in charge of handling detected malfunctions denoted as events and reported by monitoring functions. The Dem informs and updates the Function Inhibition Manager (FiM) upon changes of the monitor status in order to stop or release functionalities according to assigned dependencies.
- SW-Components (SW-C) with FID interface query for permission to execute functionality identified by an FID at the FiM. The FIDs have to be provided by the SW components.
- **ECU State manager** is responsible for the basic initialization and de-initialization of BSW-components.
- BSW module(s) that are supposed to be inhibited by the FiM shall use the Fi
  M interface to ask for permission. Therefore, the affected BSW modules have
  to provide the corresponding configuration data (EventID FID Inhibition mask
  relation) at configuration time realized by using a template similar to the SWcomponent template. The interface handling for BSW modules corresponds to
  the interface handling for SW-components.
- The RTE implements scheduling mechanisms for BSW, e.g. assigns priority and memory protection to each BSW module used in an ECU.

# 5.1 Requirements

There are three sources of requirements for this specification:

- The requirements for the functionality of the FiM service are specified in [4]. In order to model the VFB view of the Service, the chapter on AUTOSAR Services of the VFB specification [5] has to be considered as an additional requirement.
- For the formal description of the SW-C attributes [6] gives the requirements.

#### 5.1.1 Use Cases

On each ECU, typically one instance of the FiM Service and several Atomic Software Component instances using this Service are employed. The Atomic Software Components are named "clients" further on in this document.



Additionally, there are parts of the basic software, which either control the FiM Manager (e.g. the ECUState Manager for initialization and shutdown) or need to query the FiM for execution permission themselves.



# 6 Requirements traceability

Requirement	Description	Satisfied by
[SRS_BSW_00301]	All AUTOSAR Basic Software	[SWS_Fim_00999]
	Modules shall only import the	
1000 00111 000001	necessary information	roug Ei cocci
[SRS_BSW_00302]	All AUTOSAR Basic Software	[SWS_Fim_00999]
	Modules shall only export	
	information needed by other modules	
[SRS BSW 00304]	All AUTOSAR Basic Software	[SWS_Fim_00027]
[3N3_B3W_00304]	Modules shall use the following	[3W3_FIII_00027]
	data types instead of native C	
	data types	
[SRS_BSW_00305]	Data types naming convention	[SWS_Fim_00027]
[SRS_BSW_00306]	AUTOSAR Basic Software	[SWS_Fim_00999]
	Modules shall be compiler and	,
	platform independent	
[SRS_BSW_00307]	Global variables naming	[SWS_Fim_00999]
	convention	
[SRS_BSW_00308]	AUTOSAR Basic Software	[SWS_Fim_00999]
	Modules shall not define global	
	data in their header files, but in	
1000 0011 000001	the C file	FOUND E. COOCCI
[SRS_BSW_00309]	All AUTOSAR Basic Software	[SWS_Fim_00999]
	Modules shall indicate all global data with read-only purposes by	
	explicitly assigning the const	
	keyword	
[SRS_BSW_00310]	API naming convention	[SWS_Fim_00006] [SWS_Fim_00011]
. – – .	3	[SWS_Fim_00021]
[SRS_BSW_00312]	Shared code shall be reentrant	[SWS_Fim_00011] [SWS_Fim_00021]
[SRS_BSW_00314]	All internal driver modules shall	[SWS_Fim_00999]
	separate the interrupt frame	
	definition from the service	
1000 0000	routine	roug El cocco
[SRS_BSW_00323]	All AUTOSAR Basic Software	[SWS_Fim_00999]
	Modules shall check passed API	
[SRS_BSW_00325]	parameters for validity  The runtime of interrupt service	[SWS Fim 00999]
[303_534/_00325]	routines and functions that are	[0440_1 1111_00999]
	running in interrupt context shall	
	be kept short	
[SRS_BSW_00328]	All AUTOSAR Basic Software	[SWS_Fim_00999]
	Modules shall avoid the	
	duplication of code	
[SRS_BSW_00330]	It shall be allowed to use macros	[SWS_Fim_00999]
	instead of functions where	
	source code is used and runtime	
IODO DOW 000041	is critical	FOMO Fire 000451
[SRS_BSW_00331]	All Basic Software Modules shall	[SWS_Fim_00015]
	strictly separate error and status information	
	imormation	



Requirement	Description	Satisfied by
[SRS_BSW_00333]	For each callback function it	[SWS_Fim_00999]
	shall be specified if it is called	
	from interrupt context or not	
[SRS_BSW_00334]	All Basic Software Modules shall	[SWS_Fim_00999]
	provide an XML file that contains	
	the meta data	
[SRS_BSW_00336]	Basic SW module shall be able	[SWS_Fim_00999]
	to shutdown	
[SRS_BSW_00342]	It shall be possible to create an	[SWS_Fim_00999]
	AUTOSAR ECU out of modules	
	provided as source code and	
	modules provided as object code, even mixed	
[SRS_BSW_00343]	The unit of time for specification	[SWS_Fim_00999]
[303_63W_00343]	and configuration of Basic SW	[2442_FIII_00999]
	modules shall be preferably in	
	physical time unit	
[SRS BSW 00344]	BSW Modules shall support	[SWS Fim 00013]
	link-time configuration	
[SRS_BSW_00345]	BSW Modules shall support	[SWS_Fim_00013]
	pre-compile configuration	
[SRS_BSW_00347]	A Naming seperation of different	[SWS_Fim_00999]
	instances of BSW drivers shall	
	be in place	
[SRS_BSW_00353]	All integer type definitions of	[SWS_Fim_00999]
	target and compiler specific	
	scope shall be placed and	
	organized in a single type header	
[SRS_BSW_00357]	For success/failure of an API call	[SWS_Fim_00999]
[Sn3_bSW_00397]	a standard return type shall be	[2W2_FIIII_00999]
	defined	
[SRS BSW 00358]	The return type of init() functions	[SWS Fim 00006] [SWS Fim 00045]
[0.10_2011_00000]	implemented by AUTOSAR	[SWS Fim 00059]
	Basic Software Modules shall be	[15 5]
	void	
[SRS_BSW_00359]	All AUTOSAR Basic Software	[SWS_Fim_00999]
	Modules callback functions shall	
	avoid return types other than	
	void if possible	
[SRS_BSW_00360]	AUTOSAR Basic Software	[SWS_Fim_00999]
	Modules callback functions are	
ICDC DCW 000641	allowed to have parameters	[SWS Eim 00000]
[SRS_BSW_00361]	All mappings of not standardized keywords of compiler specific	[SWS_Fim_00999]
	scope shall be placed and	
	organized in a compiler specific	
	type and keyword header	
[SRS_BSW_00373]	The main processing function of	[SWS_Fim_00060]
[]	each AUTOSAR Basic Software	[
	Module shall be named	
	according the defined	
	convention	



Requirement	Description	Satisfied by
[SRS_BSW_00375]	Basic Software Modules shall	[SWS_Fim_00999]
	report wake-up reasons	
[SRS_BSW_00377]	A Basic Software Module can	[SWS_Fim_00027]
1000 DOW 000701	return a module specific types	FOUND E: 000001
[SRS_BSW_00378]	AUTOSAR shall provide a boolean type	[SWS_Fim_00999]
[SRS_BSW_00384]	The Basic Software Module	[SWS_Fim_00044]
[505_554_00504]	specifications shall specify at	[3443_1 IIII_00044]
	least in the description which	
	other modules they require	
[SRS_BSW_00386]	The BSW shall specify the	[SWS_Fim_00999]
. – – .	configuration for detecting an	
	error	
[SRS_BSW_00404]	BSW Modules shall support	[SWS_Fim_00092]
	post-build configuration	
[SRS_BSW_00405]	BSW Modules shall support	[SWS_Fim_00092]
1000 0000 0000	multiple configuration sets	TOWN TIL BOOK TO TOWN TO THE TOWN
[SRS_BSW_00406]	A static status variable denoting	[SWS_Fim_00045] [SWS_Fim_00055]
	if a BSW module is initialized	[SWS_Fim_00056] [SWS_Fim_00057]
	shall be initialized with value 0 before any APIs of the BSW	[SWS_Fim_00058] [SWS_Fim_00059] [SWS_Fim_00104]
	module is called	[3W3_FIIII_00104]
[SRS BSW 00409]	All production code error ID	[SWS_Fim_00999]
[0.10_2011_00100]	symbols are defined by the Dem	
	module and shall be retrieved by	
	the other BSW modules from	
	Dem configuration	
[SRS_BSW_00416]	The sequence of modules to be	[SWS_Fim_00018]
	initialized shall be configurable	
[SRS_BSW_00417]	Software which is not part of the	[SWS_Fim_00999]
	SW-C shall report error events	
	only after the DEM is fully operational.	
[SRS_BSW_00422]	Pre-de-bouncing of error status	[SWS_Fim_00999]
[0110_D011_00422]	information is done within the	[6446_1 1111_66666]
	DEM	
[SRS_BSW_00423]	BSW modules with AUTOSAR	[SWS_Fim_00999]
	interfaces shall be describable	
	with the means of the SW-C	
	Template	
[SRS_BSW_00424]	BSW module main processing	[SWS_Fim_00999]
	functions shall not be allowed to	
ICDC BCW 004051	enter a wait state	[SWS_Fim_00999]
[SRS_BSW_00425]	The BSW module description template shall provide means to	[O442_LIII_00aaa]
	model the defined trigger	
	conditions of schedulable	
	objects	
[SRS_BSW_00426]	BSW Modules shall ensure data	[SWS_Fim_00999]
	consistency of data which is	_
	shared between BSW modules	



Requirement	Description	Satisfied by
[SRS_BSW_00427]	ISR functions shall be defined	[SWS_Fim_00999]
	and documented in the BSW	
	module description template	
[SRS_BSW_00428]	A BSW module shall state if its	[SWS_Fim_00999]
	main processing function(s) has	
	to be executed in a specific	
ICDC DCW 004001	order or sequence Access to OS is restricted	ICMC Fire 000001
[SRS_BSW_00429]		[SWS_Fim_00999]
[SRS_BSW_00432]	Modules should have separate main processing functions for	[SWS_Fim_00999]
	read/receive and write/transmit	
	data path	
[SRS_BSW_00433]	Main processing functions are	[SWS_Fim_00999]
[0110_2011_00100]	only allowed to be called from	[6446_1 1111_00000]
	task bodies provided by the	
	BSW Scheduler	
[SRS_Fim_04700]	An Interface for querying the FID	[SWS_Fim_00011] [SWS_Fim_00090]
	permission status shall be	[SWS_Fim_00094]
	provided	
[SRS_Fim_04701]	The Functionalities supervised	[SWS_Fim_00002] [SWS_Fim_00003]
	by the FIM shall be defined by	[SWS_Fim_00007]
	static configuration	
[SRS_Fim_04702]	The FIM shall support different	[SWS_Fim_00012]
1000 El 04001	inhibit options	FOUND EL CONCOLIGINA EL CONCOLIGI
[SRS_Fim_04706]	Individual configuration of inhibit	[SWS_Fim_00008] [SWS_Fim_00013]
	conditions of functionalities shall be available	[SWS_Fim_00016] [SWS_Fim_00043]
[SRS_Fim_04709]	The permission state shall be	[SWS_Fim_00011]
[303_Filli_04709]	evaluated before executing	[3W3_FIII_00011]
	functionalities	
[SRS_Fim_04712]	The permission states at start	[SWS_Fim_00018]
[]	up shall be initialized	[ense_nan_essis]
[SRS_Fim_04713]	Methods for the computation of	[SWS Fim 00009] [SWS Fim 00015]
	permission states shall be	[SWS_Fim_00020]
	provided	
[SRS_Fim_04717]	The permission states shall be	[SWS_Fim_00021] [SWS_Fim_00022]
	updated	
[SRS_Fim_04719]	Mechanism for summarized	[SWS_Fim_00061]
	diagnostic event states shall be	
	provided	
[SRS_Fim_04721]	OBD Functionalities shall be	[SWS_Fim_00999]
1000 Fin 04700	supported	FOUND Fire CONTROL FIRE CONTROL
[SRS_Fim_04723]	The FIM shall provide a boolean	[SWS_Fim_00105] [SWS_Fim_00106]
	configuration option per FID.	[SWS_Fim_00107] [SWS_Fim_00108]



# 7 Functional specification

# 7.1 Background & Rationale

The Function Inhibition Manager allows querying the permission / inhibition status of software components and the functionality therein. In the FiM context an FID (FID - function identifier) identifies an application functionality along with the inhibit conditions for that particular identifier. The functionalities poll for the permission state of their FID before execution. If an inhibit condition applies for a particular identifier, the corresponding functionality is not allowed to be executed anymore. By means of the FiM, the inhibition of these functionalities can be configured and even modified by calibration. Dem events and their status information are supported as inhibit conditions.

In order to handle the relation of functionality and associated affecting events, the identifier (FID) and inhibit conditions (events) of the functionality are included in the SW component template (equivalence for BSW). During configuration of the FiM, data structures (i.e. an inhibit matrix) are built up to deal with the sensitiveness of the identifiers against certain events.

# 7.2 Requirements

#### 7.2.1 FiM core variables

## 7.2.1.1 Definition of 'Diagnostic Event'

A 'Diagnostic Event' is an identifier provided by the Dem to a specific diagnostic monitor function to report an error.

See AUTOSAR SWS DiagnosticEventManager document for further details [3].

#### 7.2.1.2 Definition of 'Monitor Status'

A 'monitor status' is the status calculated by the Dem according to the reported values of monitor functions. Possible values are defined by Dem MonitorStatusType.

See AUTOSAR\_SWS\_DiagnosticEventManager document for further details [3].

## 7.2.1.3 Definition of 'Monitored Component'

A 'Monitored Component' is an identifier provided by the Dem to a specific monitored component (hardware component or signal). The FAILED status of a 'monitored component' represents the result of all assigned monitoring functions and inherited failure information from other DemComponents.



See AUTOSAR SWS DiagnosticEventManager document for further details [3].

#### 7.2.1.4 Definition of 'Summarized Event'

**[SWS\_Fim\_00061]** [The FiM configuration shall support summarizing events. A summarized event consists of multiple single diagnostic events. | (SRS Fim 04719)

During the configuration process, these single events can be combined to a summarized event (ECUC\_FiM\_00037). A summarized event simplifies dealing with the multiple events that are associated with or represented by the particular summarized event. For simplicity, this particular summarized event can be used as an inhibit condition in the SW-C templates.

**[SWS\_Fim\_00064]** [The FiM shall also be able to process the inhibit conditions of all FIDs associated to one summarized event if one of the Dem Events associated to this summarized event is reported to the FiM.] ()

Hence, the particular summarized event is just a representative of multiple diagnostic events (ref.10.2.3). A use case for summarized events is for example the combination of all error conditions that indicate a failed sensor:

A sensor X has multiple diagnostics, e.g. short cut ground, battery and open circuit: X\_SCG, X\_SCB and X\_OC. The functions FID\_0, FID\_1, ..., FID\_N are to be inhibited in case of this fault. A direct configuration requires 3 \* N containers FiMInhibitionConfiguration with FIM\_INH\_EVENT\_ID = X\_SCG/SCB/OC and FIM\_INH\_FUNCTION\_ID = FID\_0/.../N.

With summarized events (FiMSummaryEvent), a group of events can be reused for several inhibition configurations, by selecting it as FiMInhSumRef. This may simplify configuration.

#### 7.2.1.5 Definition of 'Function Identifier'

The Fim implements the calculation of function permissions. Object to those calculations are SW-Components or logical units, which receive the information "Permission granted" / "permission denied".

To address those components, these have to be configured in FIM and a Function Identifier is assigned to address them via interfaces.

[SWS\_Fim\_00002] The configuration process shall guarantee that FunctionIds are unique per FiM. Two distinct functionalities with different dependencies on events shall never have the same FunctionId (see also [SWS Fim 00007]). (SRS Fim 04701)

**[SWS\_Fim\_00003]** [The FiM module's environment shall use the FunctionId to directly point to the associated functionality information (permission status etc.)] (SRS\_Fim\_-04701)



The flow of information starts with the API call of the Dem providing changes of the event information. This information is processed and dependencies to FIDs are evaluated. Finally, the permission state of the FIDs is accessed via API through the RTE (Figure 7.1).

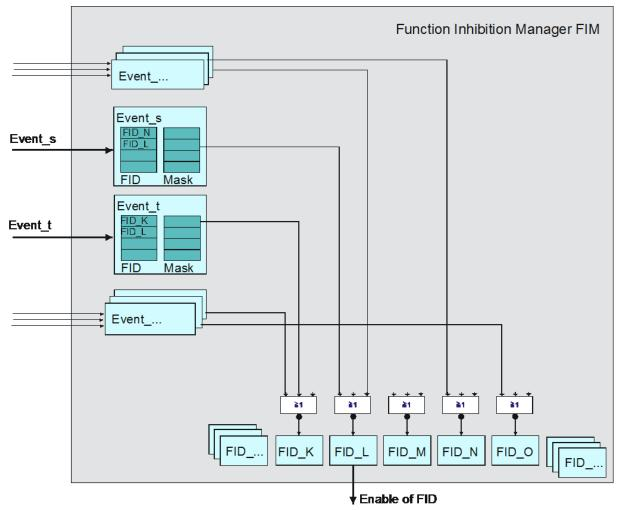


Figure 7.1: Logical information flow to determine FID permission states for an implementation with permission state stored in RAM

The permission state of each FID is calculated based on the EventIds assigned to a specific FID. Afterwards, the calculated permission states of each FID (e.g. FID\_K) are "and-ed" to determine the resulting permission state. This implies an implementation where the FiM stores the permission state of the FIDs in RAM.

Alternatively, the FiM can poll the monitor status to re-calculate the permission state. The polling is triggered either by a functionality requesting its permission state (SW-C or BSW) or in a cyclic task. In this case, there is no increased process effort within the FiM at changes of any event.



#### 7.2.1.6 Definition of 'Function Identifier permission state'

**[SWS\_Fim\_00015]** The FID permission state contains the information whether a functionality represented by its FID can be executed. If the permission state == TRUE, the functionality associated with the FID is permitted to be executed. If the permission state == FALSE, the functionality associated with the FID is not allowed to be executed. | (SRS\_BSW\_00331, SRS\_Fim\_04713)

The permission state is based on events reported by the Dem. Therefore, the permission state does not directly consider physical conditions (e.g. temperature, engine speed...) but those conditions reported to the Dem (e.g. sensor defect).

Additionally to the permission state as prerequisite, the activity state (is the function active or not) includes physical enable conditions representing whether the functionality is indeed executed or not, i.e. is active or not.

As stated above, one possible implementation is to provide the permission state in status variables. An alternative is to compute the permission on the query based on the underlying dependencies.

Hint: If the permission states are stored in status variables, they are unique values per FID. SW-components access the status via FiM\_GetFunctionPermission.

**[SWS\_Fim\_00009]** [If the implementation uses status variables for the permission of the FIDs, the status variables shall be readable for tracking purposes by the calibration system (to be defined by AUTOSAR) during the development phase of the ECU.] (SRS\_Fim\_04713)

#### 7.2.2 FiM core functionalities

#### 7.2.2.1 Initialization

**[SWS\_Fim\_00018]** [If Dem events status information is used, the FiM module shall compute the permission states for all FIDs at its initialization based on all restored monitor status information (not only events stored in the fault memory) of the Dem.] (SRS\_BSW\_00416, SRS\_Fim\_04712)

The FiM is designed that it requires Dem monitor states during initialization. Therefore the Dem needs to ensure that at the point in time the FiM is initialized, the Dem is ready to provide monitor states via <code>Dem\_GetMonitorState</code>. The Fim is not able to detect a not initialized Dem due to possible disabled events and will always behave as described in [SWS\_Fim\_00097].

**[SWS\_Fim\_00102]** The initialization of Dem and Fim shall always follow the below order :

step 0) Dem\_PreInit

step 1) Non-volatile memory data has to be available.



step 2) FiM\_Init (setting up internal variables); after FiM\_Init, the Fim is not yet ready to be used.

step 3)  $Dem_Init$ : do the internal DEM initialization and use  $FiM_DemInit$  to finally initialize the  $FIM_I$ 

Note: From step 3 onwards, the Dem and Fim are finally initialized and ready to be used.

[SWS\_Fim\_00104] [If FiM\_GetFunctionPermission is called before the FiM is initialized, the FiM shall return E NOT OK.(FiM\_DemInit).|(SRS BSW 00406)

#### 7.2.2.2 FiM Data Structure

[SWS\_Fim\_00013] [The configuration process of the FiM shall create data structures within the FiM module to store the inhibit relations (EventID - FID - applicable mask).] (SRS BSW 00344, SRS BSW 00345, SRS Fim 04706)

A configurable number of Eventlds and inhibition masks are assigned to one FID. The number of Eventlds and inhibit masks per FID have to match so that for each configured event, a corresponding inhibit mask exists.

The inhibition mask contains the inhibition conditions for a FID provided that the associated EventIds have a certain status (Dem\_EventStatusExtendedType). These masks define which states of an event the FID is sensitive to. However, the mask does not only address certain bits according to the Dem\_EventStatusExtendedType, it rather selects an algorithm to calculate the boolean inhibition condition from the Dem\_- EventStatusExtendedType.

The implementation of the FiM data structure cannot be prescribed. A possible implementation of the inhibit matrix could be a block of calibration values for each inhibit source (=EventId). That means for each EventId a list of FIDs and masks is available that shall be inhibited by this EventId. A possible FiM structure consisting of such a configuration and a FID status array is exemplarily shown in Figure 2.

There is an inhibition mask assigned to every FID and both are assigned to a particular EventId. If this event has a certain state, the inhibition of the FID becomes active if the event state matches the configured mask.



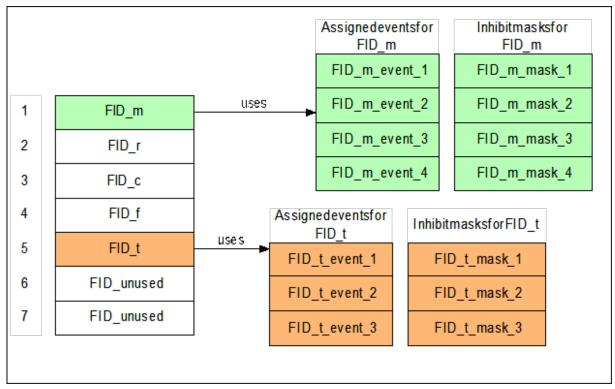


Figure 7.2: Inhibit Mask

**[SWS\_Fim\_00008]** [The FiM module shall provide the possibility to modify the inhibit conditions by post-built configuration.] (SRS\_Fim\_04706)

Depending on the implementation, it might not be possible to:

- Add new events.
- Extend the number of inhibited FID's per event.
- Extend the specified configuration parameters concerning number of events, number of FIDs and number of links.

#### 7.2.2.3 Interaction between Dem and Function Inhibition Manager (FiM)

**[SWS\_Fim\_00022]** The purpose of the FiM module is to provide services to control (permit / inhibit) functionality within SW-Cs based on Dem events being supported as inhibit conditions. (SRS Fim 04717)

[SWS\_Fim\_00065] [The Function Inhibition Manager shall use the FID - EventIDs - inhibition masks relations provided by the software components to determine the permission state for all configured FIDs. | ()

Upon changes in the monitor status of a reported event, the Dem informs the FiM about the monitor status change via the API function FiM\_DemTriggerOnMonitorStatus, if DemTriggerFiMReports is enabled.



On being informed about a monitor status change, the Fim uses the Api Dem\_Get-MonitorStatus to recalculate the function inhibitions.

1. Note: From the function point of view, synchronous update of inhibit / release conditions can be made either within or outside of Fim\_MainFunction API.

As mentioned in chapter 4.1, the implementation of the FiM highly depends on requirements (e.g. timing requirements) derived from applications. If an application requires fast reaction times the FiM has to provide FID information sufficiently fast to allow triggering limp-home functionality.

The API FiM\_DemTriggerOnMonitorStatus is only relevant if a status variable per FID is stored. In an alternative implementation when no status is stored and the permission status is calculated every time when queried, the API FiM\_DemTriggerOn-MonitorStatus is without effect.

As an example of implementation, Figure 3 shows the calculation of a single Event Id-FID link. On the left hand side, the monitor status is reported by the Dem as Dem\_EventStatusExtendedType. This status is compared to the mask configured for the EventId associated with the FID.

An inhibition counter is assigned to each FID. The inhibition counter contains the number of currently inhibiting EventIds.

If the calculation is performed cyclically (monitor status is read through <code>Dem\_Get-MonitorStatus</code>), the inhibition counter shall be incremented if the status and the mask match; otherwise, the inhibition counter is not updated. This is applicable for <code>FiM\_GetFunctionPermission</code> (if the permission state has to be computed upon the query) and <code>FiM\_MainFunction</code> APIs.

In the trigger on monitor status change, the stored currently inhibiting EventIds (inhibition counter) shall be used for the computation for the permission state. If there is an monitor status change reported by FiM\_DemTriggerOnMonitorStatus, then the following shall be performed:

- a. If the change in status for the Eventld results in a released state (mask does not match with the monitor status), then the inhibition counter has to be decremented.
- b. If the change in status for the EventId results in an inhibited state (mask matches with the monitor status), then the inhibition counter has to be incremented.

If the inhibition counter is > 0, then the FID permission state shall be set to FALSE, otherwise the FID permission state shall be set to TRUE.



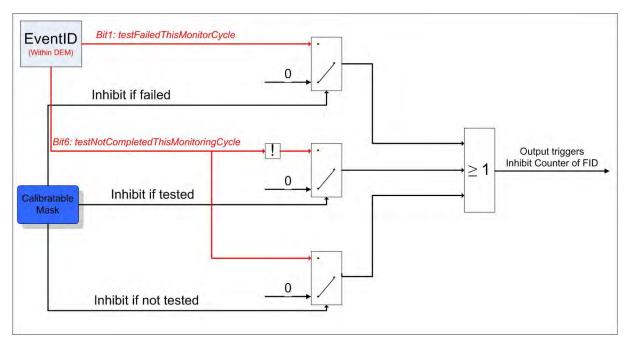


Figure 7.3: Calculation of permission state based on monitor status information

**[SWS\_Fim\_00012]** The FiM module shall calculate the inhibit status based on the actual status of the inhibit source and the calibrated mask which exists for each inhibit source (ref. 10.2.7). The FiM module shall inhibit the FID if the Monitor status is equal to the calibrated mask (=Defect, Tested, NotTested). The inhibition is deactivated if the mask of the event does not match anymore the calibrated value. | (SRS Fim 04702)

Optionally, the tested status can be used for inhibiting. Depending on the inhibition condition, the inhibition can be active if the event has status "Tested" or "NotTested". If no tested value is selected, the tested status is not relevant.

The available combinations of status flags are assigned to a predefined value which has verbal representation like "Tested", "Not\_Tested" or Last\_Failed".

**[SWS\_Fim\_00098]** The Function Inhibition Manager shall use the FID - DemComponentId - inhibition configuration to determine the permission state for the configured FID.

Upon changes of the FAILED status of a DemComponent, the function status shall be recalculated. Whenever the component status is FAILED (ComponentFailedStatus = TRUE), the FID is inhibited. | ()

[SWS\_Fim\_00099] [If the FIM is configured for cyclically polling the status, the FIM shall use the API Dem\_GetComponentFailed to get the current FAILED status of a component.]()

[SWS\_Fim\_00100] [If the FIM is configured for being triggered on eventStatus (Fi MCyclicEventEvaluation), the FIM shall accept the status changed information of a DemComponent by providing the function FiM\_DemTriggerOnComponentStatus.] ()



# 7.2.2.4 Interaction between SW-Components and Function Inhibition Manager (FiM)

**[SWS\_Fim\_00016]** The configuration engineer shall provide at compile time the inhibit conditions for each FID required for handling the dependencies of functionalities and events in the FiM module. (SRS\_Fim\_04706)

Note, that modifications by calibration shall be possible. The configuration mechanism of the FiM using SW-component template contents shall consider these requirements.

First, the FID needs to be introduced and allocated. Furthermore, for each FID a list of events plus associated mask causing the inhibition of the FID shall be provided by the SW-component. Chapter 10 introduces how the SW-component template considers these configuration requirements.

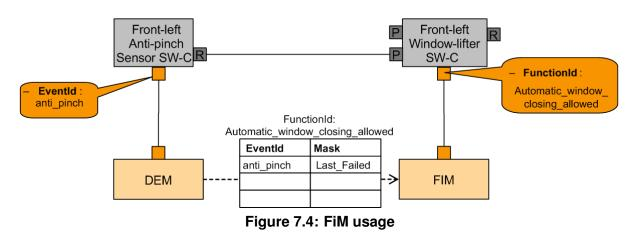
During the configuration process, the data structures are built up. Depending on the implementation this could, e.g. be a mapping of an event onto all affected FIDs or alternatively vice versa, a mapping of a FID onto all events affecting it.

Controlling implies that within the implemented functionality, the permission of a FID is queried via AUTOSAR service.

**[SWS\_Fim\_00020]** [The FiM module shall ensure an immediate control of functionality by synchronously responding to an incoming permission query. The FiM module shall realize this behavior either by storing the permission state as a status variable or by evaluation of the event states upon permission query.] (SRS\_Fim\_04713)

[SWS\_Fim\_00105] [If a function (FID) is set to not available using the interface FiM\_SetFunctionAvailable, its permission state FiM\_GetFunctionPermission shall always return FALSE](SRS\_Fim\_04723)

## 7.2.2.5 Application example for FiM usage



• The configuration of the FiM actually establishes the relationship between the EventId and the assigned FunctionId(s)



## • The required information is:

- For each FunctionId: How does the status of the FunctionId depend on the status of one/several EventIds?
  - \* The mask determines the relationship between the EventId status and the inhibit status of the FunctionId.
  - \* The row result is 'OR'ed to come up with the overall result for one FunctionId if it depends on several EventIds.

#### 7.2.3 **OBD-Functionality**

#### 7.2.3.1 In-Use-Monitor Performance Ratio (IUMPR) Support

In order to track the behavior of diagnostic functions in every day usage, in particular the capability to find malfunctions, the regulations require the tracking of this performance in relation to a standardized driving profile. This is called "In-Use Monitor Performance Ratio" (IUMPR) defined as the number of times a fault could have been found (=numerator) divided by the number of times the standardized driving profile has been fulfilled (=denominator). The relevant data recording is allocated in the Dem based on FIDs and EventIDs.

Thus, based on the FiM configuration of the referenced FIDs it can be evaluated whether a Ratio Id specific data record needs to be stopped. In particular, IUMPR tracking shall be stopped as long as the entry remains visible in service \$07.

The Dem may use the FiM configuration for its IUMPR calculation or by call of FiM\_-GetFunctionPermission of a dedicated FID.

Note: The FiM does not provide special OBDII functionality but uses already existing mechanisms for OBDII.

#### 7.3 Error classification

Section 7.x "Error Handling" of the document "General Specification of Basic Software Modules" describes the error handling of the Basic Software in detail. Above all, it constitutes a classification scheme consisting of five error types which may occur in BSW modules.

Based on this foundation, the following section specifies particular errors arranged in the respective subsections below.



## 7.3.1 Development Errors

# [SWS\_Fim\_00076]

Type of error	Related error code	Error value
API function called before the FiM module has been full initialized or after the FiM module has been shut down	FIM_E_UNINIT	0x01
FiM_GetFunctionPermission called with wrong FID	FIM_E_FID_OUT_OF_RANGE	0x02
Dem calls FiM with invalid EventId	FIM_E_EVENTID_OUT_OF_RANGE	0x03
API is invoked with NULL Pointer.	FIM_E_PARAM_POINTER	0x04
Invalid configuration set selection	FIM_E_INIT_FAILED	0x05

10

#### 7.3.2 Runtime Errors

There are no runtime errors.

#### 7.3.3 Transient Faults

There are no transient faults.

#### 7.3.4 Production Errors

There are no productions errors.

#### 7.3.5 Extended Production Errors

There are no Extended Production Errors.

# 7.4 Configuration Constraints

[SWS\_Fim\_CONSTR\_0001] [For each configured FimInhibitionConfiguration, at least one of FimInhSumRef or FimInhEventRef or FimInhComponentRef shall be configured.]()



# 8 API specification

# 8.1 Imported types

In this chapter, all types included from the following files are listed:

# [SWS\_Fim\_00081] [

Module	Header File	Imported Type
Dem	Dem.h	Dem_ComponentIdType
	Rte_Dem_Type.h	Dem_EventIdType
	Rte_Dem_Type.h	Dem_MonitorStatusType
SchM	SchM.h	SchM_ReturnType
Std	Std_Types.h	Std_ReturnType
	Std_Types.h	Std_VersionInfoType

]()

# 8.2 Type definitions

# 8.2.1 FiM\_ConfigType

# [SWS\_Fim\_00092] [

Name	FiM_ConfigType		
Kind	Structure	Structure	
Elements	-		
	Туре	-	
	Comment	implementation specific	
Description	This type defines a data structure for the post build parameters of the FIM. At initialization the FIM gets a pointer to a structure of this type to get access to its configuration data, which is necessary for initializsation.		
Available via	FiM.h	FiM.h	

(SRS\_BSW\_00404, SRS\_BSW\_00405)

## 8.3 Function definitions

This is a list of functions provided for upper layer modules.



# 8.3.1 Interface ECUState Manager <-> FiM

#### 8.3.1.1 FiM\_Init

## [SWS\_Fim\_00077]

Service Name	FiM_Init	
Syntax	<pre>void FiM_Init (   const FiM_ConfigType* FiMConfigPtr )</pre>	
Service ID [hex]	0x00	
Sync/Async	Synchronous	
Reentrancy	Non Reentrant	
Parameters (in)	FiMConfigPtr –	
Parameters (inout)	None	
Parameters (out)	None	
Return value	None	
Description	This service initializes the FIM.	
Available via	FiM.h	

# 

[SWS\_Fim\_00045] [If development error detection is turned on the FiM module shall report an error to the DET if it has not successfully completed the initialization and has detected not permitted access. | (SRS\_BSW\_00358, SRS\_BSW\_00406)

**[SWS\_Fim\_00059]** [A static status variable denoting if the FiM is initialized shall be initialized with value 0 before any APIs of the FiM is called.

FiM\_Init shall set the static status variable to a value not equal to 0.](SRS\_BSW\_-00358, SRS\_BSW\_00406)

In order to restore the permission states quickly, it is recommended that the Dem provides direct access to monitor status information if Dem and FiM are implemented as a cluster. In this case, the FiM needs to have knowledge about the data structure of the Dem so that it can directly access EventId states.

Note: There is no explicit action during shutdown. The permission states remain valid until the ECU is shut down since they directly depend on the monitor status information.

#### 8.3.2 Interface SW-Components <-> FiM

#### 8.3.2.1 FiM GetFunctionPermission

[SWS Fim 00011] [



Service Name	FiM_GetFunctionPermissio	n
Syntax	Std_ReturnType FiM_GetFunctionPermission (    FiM_FunctionIdType FID,    boolean* Permission )	
Service ID [hex]	0x01	
Sync/Async	Synchronous	
Reentrancy	Reentrant	
Parameters (in)	FID	Identification of a functionality by assigned FID. The FunctionId is configured in the FIM.  Min.: 1 (0: Indication of no functionality) Max.: Result of configuration of FIDs in FIM (Max is either 255 or 65535)
Parameters (inout)	None	
Parameters (out)	Permission	TRUE: FID has permission to run FALSE: FID has no permission to run, i.e. shall not be executed
Return value	Std_ReturnType	E_OK: The request is accepted E_NOT_OK: The request is not accepted, ie. initialization of FIM not completed
Description	This service reports the permission state to the functionality.	
Available via	FiM.h	

#### (SRS BSW 00310, SRS BSW 00312, SRS Fim 04700, SRS Fim 04709)

[SWS\_Fim\_00066] [The SW Components and the BSW shall use the function FiM\_-GetFunctionPermission to query for the permission to execute a certain functionality represented by the respective FID. | ()

[SWS\_Fim\_00025] [The function FiM\_GetFunctionPermission shall deliver the return value synchronously to enable direct use of this information for controlling and executing the underlying code in the software component.]()

**[SWS\_Fim\_00055]** [If development error detection for the module FiM is enabled: the function FiM\_GetFunctionPermission shall perform a plausibility check on the FID range. If a FID is out of range, the function shall raise a development error and return no permission (FALSE).|(SRS\_BSW\_00406)

**[SWS\_Fim\_00056]** [If development error detection for the module FiM is enabled: the function FiM\_GetFunctionPermission shall check that the initialization of the module FiM has been completed. If the function detects that the initialization is not complete, it shall raise a development error and return no permission (FALSE).] (SRS\_-BSW\_00406)

### 8.3.2.2 FiM\_SetFunctionAvailable

[SWS\_Fim\_00106] [



Service Name	FiM_SetFunctionAvailable		
Syntax	<pre>Std_ReturnType FiM_SetFunctionAvailable (   FiM_FunctionIdType FID,   boolean Availability )</pre>		
Service ID [hex]	0x07		
Sync/Async	Synchronous	Synchronous	
Reentrancy	Reentrant		
Parameters (in)	FID	Identification of a functionality by assigned FID.	
	Availability	The permission of the requested FID: TRUE: Function is available. FALSE: Function is not available.	
Parameters (inout)	None		
Parameters (out)	None		
Return value	Std_ReturnType	E_OK: The request is accepted E_NOT_OK: Request is not accepted (e.g. invalid FID is given)	
Description	This service sets the availability of a function. The function is only available if FiMAvailability Support is configured as True.		
Available via	FiM.h		

](SRS\_Fim\_04723)

## 8.3.3 Interface Dem <-> FiM

# 8.3.3.1 FiM\_DemTriggerOnMonitorStatus

# [SWS\_Fim\_00021] [

Service Name	FiM_DemTriggerOnMonitorS	FiM_DemTriggerOnMonitorStatus	
Syntax	<pre>void FiM_DemTriggerOnMonitorStatus (    Dem_EventIdType EventId )</pre>		
Service ID [hex]	0x02	0x02	
Sync/Async	Synchronous		
Reentrancy	Reentrant		
Parameters (in)	EventId	Identification of an Event by assigned event number. The Event Number is configured in the DEM. Min.: 1 (0: Indication of no Event or Failure) Max.: Result of configuration of Event Numbers in DEM (Max is either 255 or 65535)	
Parameters (inout)	None		
Parameters (out)	None		
Return value	None		
Description	This service is provided to be called by the Dem in order to inform the Fim about monitor status changes.		
Available via	FiM_Dem.h		

](SRS\_BSW\_00310, SRS\_BSW\_00312, SRS\_Fim\_04717)



[SWS\_Fim\_00057] [If development error detection for the module FiM is enabled: the function FiM\_DemTriggerOnMonitorStatus shall perform a plausibility check on the EventId. If the requested EventId is not existing in the Dem configuration, the function shall raise the development error FIM\_E\_EVENTID\_OUT\_OF\_RANGE.] (SRS\_-BSW 00406)

[SWS\_Fim\_00058] [If development error detection for the module FiM is enabled: The function FiM\_DemTriggerOnMonitorStatus shall check for complete initialization of the FiM. If the function detects that the initialization is not complete, it shall raise a development error. | (SRS\_BSW\_00406)

## 8.3.3.2 FiM\_ DemTriggerOnComponentStatus

## [SWS\_Fim\_00101] [

Service Name	FiM_DemTriggerOnCompo	FiM_DemTriggerOnComponentStatus	
Syntax	<pre>void FiM_DemTriggerOnComponentStatus (   Dem_ComponentIdType ComponentId,   boolean ComponentFailedStatus )</pre>		
Service ID [hex]	0x06		
Sync/Async	Synchronous		
Reentrancy	Non Reentrant		
Parameters (in)	ComponentId Identification of a DemComponent.		
	ComponentFailedStatus	New FAILED status of the component.	
Parameters (inout)	None	None	
Parameters (out)	None		
Return value	None		
Description	Triggers on changes of the	Triggers on changes of the component failed status.	
Available via	FiM_Dem.h		

10

## 8.3.3.3 FiM DemInit

## [SWS\_Fim\_00006] [

Service Name	FiM_DemInit
Syntax	<pre>void FiM_DemInit (   void )</pre>
Service ID [hex]	0x03





 $\triangle$ 

Sync/Async	Synchronous
Reentrancy	Non Reentrant
Parameters (in)	None
Parameters (inout)	None
Parameters (out)	None
Return value	None
Description	This service re-initializes the FIM.
Available via	FiM_Dem.h

## (SRS\_BSW\_00310, SRS\_BSW\_00358)

**[SWS\_Fim\_00069]** [The function FiM\_DemInit shall compute the permission state for all FIDs.] ()

[SWS\_Fim\_00082] [The function FiM\_DemInit shall access the Eventld states via the function Dem\_GetMonitorStatus and the component information via Dem\_Get-ComponentFailed.]()

## 8.3.3.4 FiM GetVersionInfo

## [SWS\_Fim\_00078] [

Service Name	FiM_GetVersionInfo	
Syntax	<pre>void FiM_GetVersionInfo (    Std_VersionInfoType* versioninfo )</pre>	
Service ID [hex]	0x04	
Sync/Async	Synchronous	
Reentrancy	Reentrant	
Parameters (in)	None	
Parameters (inout)	None	
Parameters (out)	versioninfo	Pointer to where to store the version information of this module.
Return value	None	
Description	This service returns the version information of this module.	
Available via	FiM.h	

10

#### 8.3.4 Call-back notifications

This chapter lists all functions provided by the FiM module and used by lower layer modules.

No callback notification is specified.



#### 8.3.5 Scheduled functions

This chapter lists all functions provided by the FiM module and called directly by the Basic Software Module Scheduler.

#### 8.3.5.1 FiM MainFunction

#### [SWS Fim 00060] [

Service Name	FiM_MainFunction
Syntax	<pre>void FiM_MainFunction (   void )</pre>
Service ID [hex]	0x05
Description	-
Available via	SchM_FiM.h

#### (SRS\_BSW\_00373)

The evaluation of permission states can be performed either on event change or cyclically.

[SWS\_Fim\_00070] [If FiM module polls monitor status (as defined in configuration parameter FiMEventUpdateTriggeredByDem = FALSE) and decides to do it in a cyclic manner, FiM\_MainFunction shall be used to calculate the permission states of all EventIds using their inhibition masks. The API Dem\_GetMonitorStatus shall be used to get status information of EventIds. | ()

[SWS\_Fim\_00097] [If Dem\_GetMonitorStatus returns E\_NOT\_OK, the FIM shall not consider this event in its inhibition mask calculation | ()

[SWS\_Fim\_00067] [The FiM shall perform the evaluation of actual Eventlds status information cyclically for all the Eventlds using the inhibition mask and then calculate the corresponding FID permission states. FiM shall access the monitor status information using the API Dem\_GetMonitorStatus if Dem and FiM are implemented as separate modules. FiM shall access the monitor status structure of Dem if Dem and FiM are implemented as a bundle. | ()

#### 8.3.6 Expected Interfaces

This chapter lists all functions the module FiM requires from other modules.



## 8.3.6.1 Mandatory Interfaces

This chapter defines all interfaces, which are required to fulfill the core functionality of the module.

#### [SWS\_Fim\_00079] [

API Function	Header File	Description
Dem_GetMonitorStatus	Dem.h	Gets the current monitor status for an event.
SchM_ActMainFunction_FiM <none></none>		Invokes the SchM_ActMainFunction function to trigger the activation of a corresponding main processing function.
SchM_CancelMainFunction_FiM	<none></none>	Invokes the SchM_CancelMainFunction function to trigger the cancellation of the requested activation of a corresponding main processing function.

10

#### 8.3.6.2 Optional Interfaces

This chapter defines all interfaces, which are required to fulfill an optional functionality of the module.

## [SWS\_Fim\_00080]

API Function	Header File	Description
Det_ReportError	Det.h	Service to report development errors.

10

#### 8.4 Service interfaces

This chapter specifies the ports and port interfaces to operate the FiM functionality over the VFB.

#### 8.4.1 Client-Server-Interfaces

#### 8.4.1.1 FiM\_FunctionInhibition

Using the concepts of the SW-C template, the interface is defined as follows:

[SWS\_Fim\_00090] [



Name	FunctionInhibition			
Comment	The SW Components can use this service to query for the permission to execute a certain functionality represented by a FID.			
IsService	true	true		
Variation	-			
Possible Errors	0 E_OK Operation successful			
	1	E_NOT_OK	Operation failed	

Operation	GetFunctionPermission			
Comment	Get the permis	Get the permission state of the respective FID.		
Variation	_			
Parameters	Permission			
	Туре	boolean		
	Direction	Direction OUT		
	The permission of the requested FID. TRUE: FID has permission to run FALSE: FID has no permission to run, i.e. shall not be executed			
	Variation –			
Possible Errors	E_OK E_NOT_OK			

(SRS\_Fim\_04700)

# 8.4.1.2 FiM\_ControlFunctionAvailable

Using the concepts of the SW-C template, the interface is defined as follows:

# [SWS\_Fim\_00107] [

Name	ControlFunctionAvailable			
Comment	SW Components can use this service to set the availability of a function.			
IsService	true	true		
Variation	({ecuc(FiM/FiMGeneral/FiMAvailabilitySupport)} == True)			
Possible Errors	0 E_OK Operation successful			
	1	1 E_NOT_OK Operation failed		

Operation	SetFunctionAvailable		
Comment	Sets the availability of a function.		
Variation	-		
	Availability	Availability	
	Type boolean		
	Direction IN		





 $\triangle$ 

	Comment	The permission of the requested FID: TRUE: Function is available. FALSE: Function is not available.
	Variation	_
Possible Errors	E_OK E_NOT_OK	

(SRS\_Fim\_04723)

## 8.4.2 Implementation Data Types

# 8.4.2.1 FiM\_FunctionIdType

# [SWS\_Fim\_00027]

Name	FiM_FunctionIdType			
Kind	Туре			
Derived from	Basetype	Variation		
	uint16	platform depended		
	uint8	platform depended		
Range	0255, 065535	-	Identifier of functionality Configurable, size depends on System complexity. Remark: Not all numbers are valid. The FIM data generation tool shall only assign valid values.	
Description	Type for the FunctionID			
Variation	-			
Available via	Rte_FiM_Type.h	Rte_FiM_Type.h		

](SRS\_BSW\_00304, SRS\_BSW\_00305, SRS\_BSW\_00377)

#### 8.4.3 **Ports**

## [SWS\_Fim\_00094] [

Name	Func_{Name}		
Kind	ProvidedPort Interface FunctionInhibition		
Description	A client can query the FiM for execution permission for a specific function. The FIDs which represent the functions are not directly used by the client SW-C. Instead, the mechanism of "port-defined argument values" is used and every FID is mapped to a separate port that is responsible for the data exchange via RTE.		
Port Defined Argument Value(s)	Туре	FiM_FunctionIdType	





#### $\triangle$

	Value	{ecuc(FiM/FiMConfigSet/FiMFID/FiMFunctionId.value)}
Variation	Name = {ecuc(FiM/FiMConfigSet/FiMFID.SHORT-NAME)}	

(SRS\_Fim\_04700)

#### [SWS\_Fim\_00108] [

Name	Control_{Name}		
Kind	ProvidedPort	Interface	ControlFunctionAvailable
Description	A client can set the availability for a specific function.		
Port Defined	Туре	FiM_FunctionIdType	
Argument Value(s)	Value	{ecuc(FiM/FiMConfigSet/FiMFID/FiMFunctionId.value)}	
Variation	({ecuc(FiM/FiMGeneral/FiMAvailabilitySupport)} == True) Name = {ecuc(FiM/FiMConfigSet/FiMFID.SHORT-NAME)}		

(SRS\_Fim\_04723)

#### 8.4.4 Internal Behavior

The InternalBehavior of the FiM Service is only seen by the local RTE. Additionally to the definition of the function identifiers as port defined arguments, the InternalBehavior has to specify the operation invoked runnables:

```
Internal Behavior FiM {

// definition of associated operation-invoked RTE-events not shown

// (it is done in the same way as for any SWC type)

// section "runnable entities":

RunnableEntity GetFunctionPermission

symbol "FiMGetFunctionPermission"

canbeInvokedConcurrently = TRUE

}
```



# 9 Sequence diagrams

## 9.1 Initialization sequence of FiM

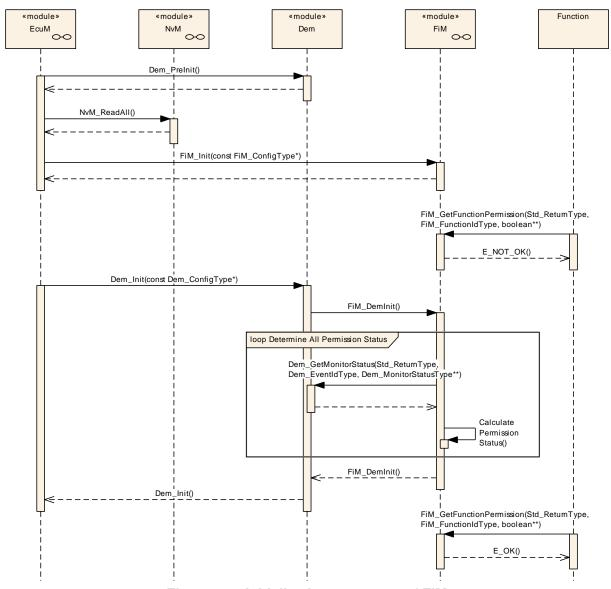


Figure 9.1: Initialization sequence of FiM

# 9.2 FiM\_DemTriggerOnMonitorStatus

The sequence diagram below illustrates how the Dem informs the FiM about the change of a certain monitor status by calling FiM\_DemTriggerOnMonitorStatus. Furthermore, it indicates how the FID is affected by requesting permission status using FiM\_GetFunctionPermission.



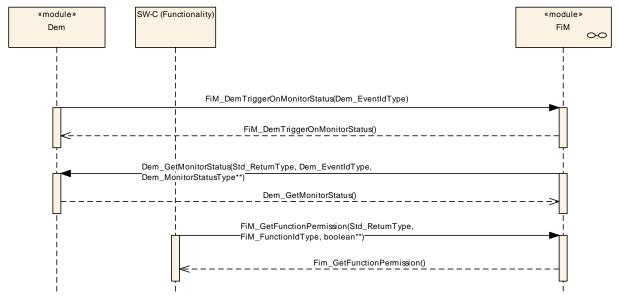


Figure 9.2: FiM\_DemTriggerOnMonitorStatus



# 10 Configuration specification

In general, this chapter defines configuration parameters and their clustering into containers. In order to support the specification, Chapter 10.1 describes fundamentals. It also specifies a template (table) you shall use for the parameter specification. We intend to leave Chapter 10.1 in the specification to guarantee comprehension.

Chapter 10.2 specifies the structure (containers) and the parameters of the module Fi M.

Chapter 10.3 specifies published information of the module FiM.

# 10.1 How to read this chapter

For details refer to the chapter 10.1 "Introduction to configuration specification" in SWS BSWGeneral [1].

# 10.2 Containers and configuration parameters

The following chapters summarize all configuration parameters. The detailed meanings of the parameters are described in Chapter 7 and Chapter 8.

#### 10.2.1 FiM

Module SWS Item	ECUC_FiM_00612					
Module Name	FiM					
Module Description	Configuration of the FiM (Function Inhibition Manager) module.					
Post-Build Variant	true					
Support						
Supported Config	VARIANT-POST-BUILD, VARIANT-PRE-COMPILE					
Variants						
Included Containers						
Container Name	Multiplicity Scope / Dependency					
FiMConfigSet	1	This container contains the configuration parameters and sub containers of the FiM module supporting multiple configuration sets.				
FiMGeneral	1	1				



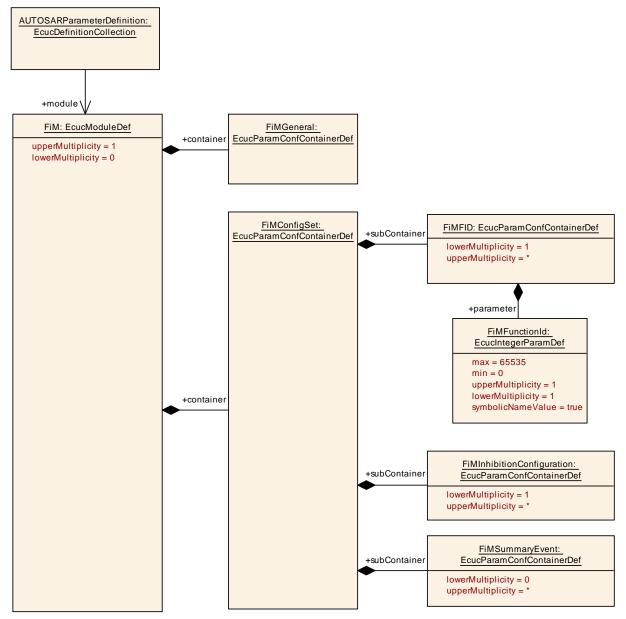


Figure 10.1: Configuration overview for FiM

#### 10.2.2 FiMGeneral

SWS Item	[ECUC_FiM_00040]	
Container Name	FiMGeneral	
Parent Container	FiM	
Description		
Configuration Parameters		



Name	FiMAvailabilitySupport [ECUC_FiM_00610]				
Parent Container	FiMGeneral	FiMGeneral			
Description	This configuration parameter specifies, if the Fim shall support the service to set the Availabity of a Funtionality.				
B. 4. 115 15 - 51	true: Service is supported. false: Service is not supported				
Multiplicity	1				
Туре	EcucBooleanParamDef				
Default Value	false				
Post-Build Variant Value	false				
Value Configuration Class	Pre-compile time	Х	All Variants		
	Link time –				
	Post-build time –				
Scope / Dependency	scope: local				

Name	FiMDevErrorDetect [ECUC_FiM_00087]			
Parent Container	FiMGeneral			
Description	Switches the development e	rror c	detection and notification on or off.	
	true: detection and no	otifica	tion is enabled.	
	false: detection and n	false: detection and notification is disabled.		
Multiplicity	1			
Туре	EcucBooleanParamDef	EcucBooleanParamDef		
Default Value	false	false		
Post-Build Variant Value	false			
Value Configuration	Pre-compile time X All Variants			
Class				
	Link time –			
	Post-build time	_		
Scope / Dependency	scope: local			

Name	FiMEventUpdateTriggeredByDem [ECUC_FiM_00086]			
Parent Container	FiMGeneral			
Description	This configuration parameter specifies the way FIM obtains status of EventIds.  TRUE: the DEM informs FIM about changes of monitor status, FALSE: the FIM polls monitor status from the DEM module either cyclically or on demand.			
Multiplicity	1			
Туре	EcucBooleanParamDef			
Default Value				
Post-Build Variant Value	false			



Value Configuration Class	Pre-compile time	X	All Variants
	Link time	_	
	Post-build time	_	
Scope / Dependency	scope: local	•	

Nama	FiMMainFunctionPeriod IFC	ПС	T:M_006111	
Name	FiMMainFunctionPeriod [ECUC_FiM_00611]			
Parent Container	FiMGeneral			
Description	Allow to configure the time for the periodic cyclic task.			
	Please note: This configuration value shall be equal to the value in the Basic Software Scheduler configuration of the RTE module.			
	The AUTOSAR configuration standard is to use SI units, so this parameter is defined as float value in seconds. FiM configuration tools shall convert this float value to the appropriate value format for the use in the software implementation of FiM.			
Multiplicity	1			
Туре	EcucFloatParamDef	EcucFloatParamDef		
Range	]0 INF[			
Default Value				
Post-Build Variant Value	false			
Value Configuration Class	Pre-compile time X All Variants			
	Link time –			
	Post-build time	_		
Scope / Dependency	scope: local			

Name	FiMMaxEventsPerFidInhibitionConfiguration [ECUC_FiM_00608]			
Parent Container	FiMGeneral			
Description	This configuration parameter specifies the total maximum number of inhibiting events in a FiMInhibitionConfiguration.  Its applicable for post build configuration versions only and may be used to allocate the maximum size of memory to store and execute the configuration.			
Multiplicity	01			
Туре	EcucIntegerParamDef	EcucIntegerParamDef		
Range	1 65535			
Default Value	·			
Post-Build Variant Value	false			
Value Configuration Class	Pre-compile time X All Variants			
	Link time –			
	Post-build time	_		
Scope / Dependency	scope: local			



Name	FiMMaxFiMInhibitionConfigurations [ECUC_FiM_00606]				
Parent Container	FiMGeneral	FiMGeneral			
Description	This configuration parameter specifies the total maximum number of FiMInhibitionConfigurations.  Its applicable for post build configuration versions only and may be used to allocate the maximum size of memory to store and execute the configuration.				
Multiplicity	01				
Туре	EcucIntegerParamDef	EcucIntegerParamDef			
Range	1 65535	1 65535			
Default Value					
Post-Build Variant Value	false	false			
Value Configuration Class	Pre-compile time X All Variants				
	Link time –				
	Post-build time –				
Scope / Dependency	scope: local				

Name	FiMMaxInputEventsPerSummaryEvents [ECUC_FiM_00609]			
Parent Container	FiMGeneral	FiMGeneral		
Description	This configuration parameter specifies the total maximum number of input events per summary event.  Its applicable for post build configuration versions only and may be used to allocate the maximum size of memory to store and execute the configuration.			
Multiplicity	01			
Туре	EcucIntegerParamDef	EcucIntegerParamDef		
Range	1 65535			
Default Value				
Post-Build Variant Value	false			
Value Configuration Class	Pre-compile time X All Variants			
	Link time	_		
	Post-build time	_		
Scope / Dependency	scope: local			

Name	FiMMaxSumEventsPerFidInhibitionConfiguration [ECUC_FiM_00607]			
Parent Container	FiMGeneral			
Description	This configuration parameter specifies the total maximum number of inhibiting summary events in a FiMInhibitionConfiguration.  Its applicable for post build configuration versions only and may be used to allocate the maximum size of memory to store and execute the			
Multiplicity	configuration.  01			
Туре	EcucIntegerParamDef			
Range	1 65535			



Default Value			
Post-Build Variant Value	false		
	Dve commile time	V	All Variants
Value Configuration Class	Pre-compile time	X	All Variants
	Link time	_	
	Post-build time	_	
Scope / Dependency	scope: local		

Name	FiMMaxSummaryEvents [E	CUC	_FiM_00091]
Parent Container	FiMGeneral		
Description	This configuration paramete summarized events that car		cifies the maximum number of configured.
Multiplicity	1		
Туре	EcucIntegerParamDef		
Range	0 65535		
Default Value			
Post-Build Variant Value	false		
Value Configuration Class	Pre-compile time	Х	All Variants
	Link time	_	
	Post-build time	_	
Scope / Dependency	scope: local		

Name	FiMVersionInfoApi [ECUC_FiM_00094]			
Parent Container	FiMGeneral	FiMGeneral		
Description	This configuration parameter is used to switch on or to switch off the API to get the version information.			
Multiplicity	1			
Туре	EcucBooleanParamDef			
Default Value	false			
Post-Build Variant Value	false			
Value Configuration Class	Pre-compile time	Х	All Variants	
	Link time	_		
	Post-build time	_		
Scope / Dependency	scope: local			

## **No Included Containers**



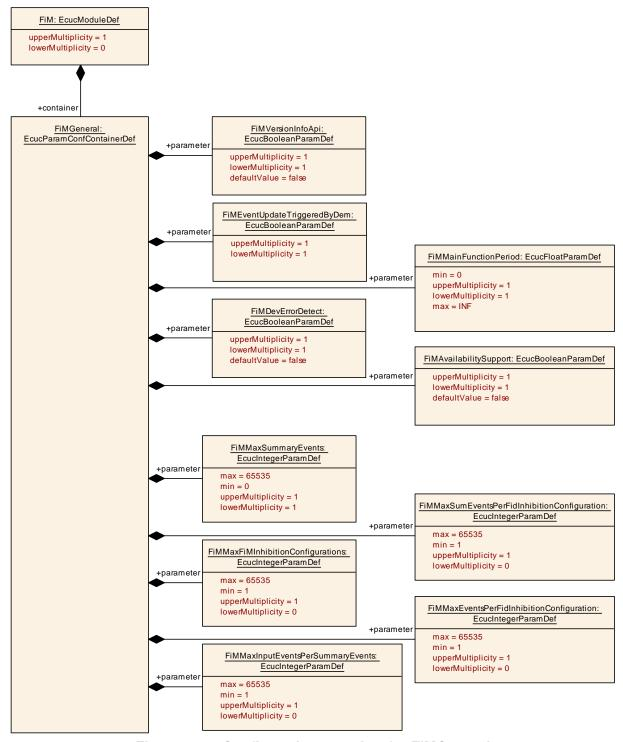


Figure 10.2: Configuration overview for FiMGeneral

## 10.2.3 FiMConfigSet

SWS Item	[ECUC_FiM_00601]
Container Name	FiMConfigSet



Parent Container	FiM
Description	This container contains the configuration parameters and sub containers of the FiM module supporting multiple configuration sets.
Configuration Parameters	

Included Containers		
Container Name	Multiplicity	Scope / Dependency
FiMFID	1*	This container includes symbolic names of all FIDs.
FiMInhibition	1*	This container includes all configuration parameters
Configuration		concerning the relationship between event and FID.
FiMSummaryEvent	0*	The summarized EventId definition record consists of a summarized event ID and specific Dem Events.
		This record means that a particular FID that has to be disabled in case of summarized event (defined above) is to be disabled in any of the specific events. A possible solution could be assigning events as summarized events along with a list of specific events. During the configuration process the summarized event substitutes the referenced single events.
		However, it is not outlined how this requirement is solved - whether by configuration process or by implementation within the FiM. The FiM configuration tool could also build up a suitable data structure for summarized events and deal with it in the FiM implementation.

## 10.2.4 FiMFID

SWS Item	[ECUC_FiM_00039]	
Container Name	FiMFID	
Parent Container	FiMConfigSet	
Description	This container includes symbolic names of all FIDs.	
Configuration Parameters		



Name	FiMFunctionId [ECUC_FiM_	0008	5]
Parent Container	FiMFID		
Description	Unique identifier of a FimFunctionId. This parameter should not be changeable by user, because the Id should be generated by Fim itself to prevent gaps and multiple use of an Id.  Note: The implementer can add the attribute 'withAuto' to the		
	parameter definition which indicates that the value can be calculated by the generator automatically. When 'withAuto' is set to 'true' for this parameter definition the 'isAutoValue' can be set to 'true'. If 'isAutoValue' is set to 'true' the actual value will not be considered during ECU Configuration but will be (re-)calculated by the code generator and stored in the value attribute afterwards.		
Multiplicity	1		
Туре	EcucIntegerParamDef (Syml	oolic	Name generated for this parameter)
Range	0 65535		
Default Value			
Post-Build Variant Value	false		
Value Configuration Class	Pre-compile time	Х	All Variants
	Link time	_	
	Post-build time	_	
Scope / Dependency	scope: ECU		

IND IIICIUUEU CUIIIAIIIEIS	No	Included	Containers
----------------------------	----	----------	------------

# 10.2.5 FiMInhibitionConfiguration

SWS Item	[ECUC_FiM_00038]		
Container Name	FiMInhibitionConfiguration		
Parent Container	FiMConfigSet		
Description	This container includes all correlationship between event a	_	uration parameters concerning the ID.
Post-Build Variant Multiplicity	true		
Multiplicity Configuration Class	Pre-compile time	Х	VARIANT-PRE-COMPILE
	Link time	_	
	Post-build time	X	VARIANT-POST-BUILD
Configuration Parameter	S		



Name	FiMInhInhibitionMask [ECU	C FiM 000961		
Parent Container	FiMInhibitionConfiguration			
Description	The configuration parameter is used to specify the inhibition mask for an event - FID relation.			
Multiplicity	1			
Туре	EcucEnumerationParamDef			
Range	FIM_LAST_FAILED	Last Failed - DEM_UDS_STATUS_TF flag of Dem Eventstatus is set Use case: Re-configuration, avoiding follow-up errors		
	FIM_NOT_TESTED	Not Tested this cycle - DEM_UDS_STATUS_TNCTOC flag of Dem Eventstatus is set. Use case: Scheduling of monitors.		
	FIM_TESTED	Tested - DEM_UDS_STATUS_TNCTOC flag of Dem Eventstatus is not set. Use case: Self deactivation, check during driving cycle.		
	FIM_TESTED_AND_FAIL ED	Tested and Failed - DEM_UDS_STATUS_TF flag of Dem Eventstatus is set and DEM_UDS_STATUS_TNCTOC flag is not set Use case: Avoiding deadlocks, repeated monitoring.		
Post-Build Variant Value	true			
Value Configuration Class	Pre-compile time	X VARIANT-PRE-COMPILE		
	Link time	-		
	Post-build time	X VARIANT-POST-BUILD		
Scope / Dependency	scope: local			

Name	FiMInhComponentRef [ECU	FiMInhComponentRef [ECUC_FiM_00605]		
Parent Container	FiMInhibitionConfiguration	FiMInhibitionConfiguration		
Description	Reference to a DemComponent which is necessary for function permission.			
Multiplicity	0*			
Туре	Reference to DemComponent			
Post-Build Variant Multiplicity	true			
Post-Build Variant Value	true			
Multiplicity Configuration Class	Pre-compile time	Х	VARIANT-PRE-COMPILE	
	Link time	_		
	Post-build time	X	VARIANT-POST-BUILD	
Value Configuration Class	Pre-compile time	X	VARIANT-PRE-COMPILE	
	Link time	_		
	Post-build time	Х	VARIANT-POST-BUILD	



Scope / Dependency	scope: local
--------------------	--------------

Name	FiMInhEventRef [ECUC_FiM_00100]				
Parent Container	FiMInhibitionConfiguration				
Description	Selection of an single DEM	Selection of an single DEM Event.			
Multiplicity	0*				
Туре	Symbolic name reference to DemEventParameter				
Post-Build Variant Multiplicity	true				
Post-Build Variant Value	true				
Multiplicity Configuration Class	Pre-compile time	Х	VARIANT-PRE-COMPILE		
	Link time	_			
	Post-build time	X	VARIANT-POST-BUILD		
Value Configuration Class	Pre-compile time	Х	VARIANT-PRE-COMPILE		
	Link time	_			
	Post-build time	X	VARIANT-POST-BUILD		
Scope / Dependency	scope: local				

Name	FiMInhFunctionIdRef [ECUC_FiM_00095]			
Parent Container	FiMInhibitionConfiguration			
Description				
Multiplicity	1			
Туре	Reference to FiMFID			
Post-Build Variant Value	true			
Value Configuration Class	Pre-compile time	X	VARIANT-PRE-COMPILE	
	Link time	-		
	Post-build time	X	VARIANT-POST-BUILD	
Scope / Dependency	scope: local			

Name	FiMInhSumRef [ECUC_FiM_00102]			
Parent Container	FiMInhibitionConfiguration			
Description	Selection of a summarized Event.			
Multiplicity	0*			
Туре	Reference to FiMSummaryEvent			
Post-Build Variant	true			
Multiplicity				
Post-Build Variant	true			
Value				
Multiplicity	Pre-compile time	Х	VARIANT-PRE-COMPILE	
Configuration Class				
	Link time	_		
	Post-build time	Χ	VARIANT-POST-BUILD	



# Specification of Function Inhibition Manager AUTOSAR CP R20-11

Value Configuration Class	Pre-compile time	Х	VARIANT-PRE-COMPILE
	Link time	_	
	Post-build time	Х	VARIANT-POST-BUILD
Scope / Dependency	scope: local		

NIa	Inal		Conta	inara
NO	ıncı	llaea	เ.กทเล	iners



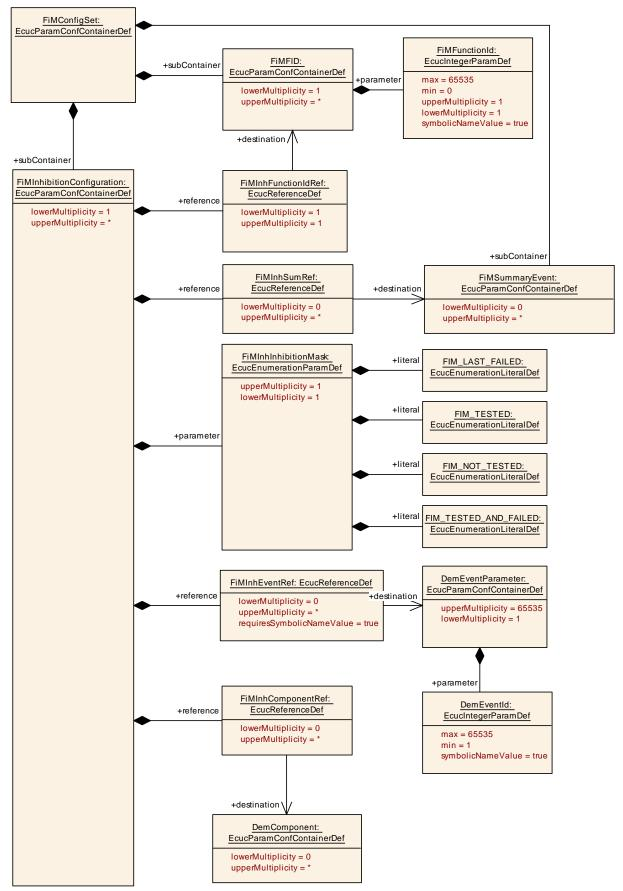


Figure 10.3: Configuration overview for FiMInhibitionConfiguration



# 10.2.6 FiMSummaryEvent

SWS Item	[ECUC_FiM_00603]				
Container Name	FiMSummaryEvent				
Parent Container	FiMConfigSet	,			
Description	The summarized EventId definition record consists of a summarized event ID and specific Dem Events.				
	This record means that a particular FID that has to be disabled in case of summarized event (defined above) is to be disabled in any of the specific events. A possible solution could be assigning events as summarized events along with a list of specific events. During the configuration process the summarized event substitutes the referenced single events.  However, it is not outlined how this requirement is solved - whether by				
	configuration process or by implementation within the FiM. The FiM configuration tool could also build up a suitable data structure for summarized events and deal with it in the FiM implementation.				
Post-Build Variant Multiplicity	true				
Multiplicity Configuration Class	Pre-compile time	Х	VARIANT-PRE-COMPILE		
	Link time –				
	Post-build time	Х	VARIANT-POST-BUILD		
Configuration Parameters					

Name	FiMInputEventRef [ECUC_FiM_00604]				
Parent Container	FiMSummaryEvent				
Description	Reference to DemEventParameters combined to this summarized				
	event.				
Multiplicity	1*				
Туре	Symbolic name reference to DemEventParameter				
Post-Build Variant	true				
Multiplicity					
Post-Build Variant	true				
Value					
Multiplicity	Pre-compile time X VARIANT-PRE-COMPILE				
Configuration Class					
	Link time	_			
	Post-build time X VARIANT-POST-BUILD				
Value Configuration	Pre-compile time	X	VARIANT-PRE-COMPILE		
Class					
	Link time	_			
	Post-build time	X	VARIANT-POST-BUILD		
Scope / Dependency	scope: local				

#### **No Included Containers**



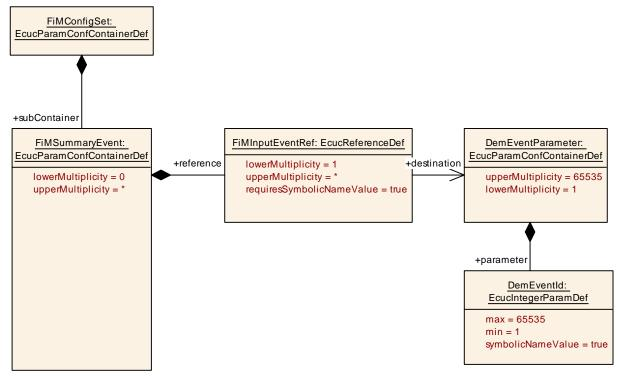


Figure 10.4: Configuration overview for FiMSummaryEvent

#### 10.3 Published Information

For details refer to the chapter 10.3 "Published Information" in SWS BSWGeneral[1].

# A Not applicable requirements

[SWS\_Fim\_00999] [These requirements are not applicable to this specification.] (SRS BSW 00301, SRS BSW 00302, SRS BSW 00306, SRS BSW 00307, SRS BSW 00308. SRS BSW 00309. SRS BSW 00314. SRS BSW 00323. SRS -BSW 00325, SRS BSW 00328, SRS BSW 00330, SRS BSW 00333, SRS -BSW 00334, SRS BSW 00336, SRS BSW 00342, SRS BSW 00343, SRS -BSW 00347, SRS BSW 00353, SRS BSW 00357, SRS BSW 00359. SRS -BSW 00360, SRS BSW 00361, SRS BSW 00375, SRS BSW 00378, SRS -BSW\_00386, SRS\_BSW\_00409, SRS\_BSW\_00417, SRS BSW 00422, SRS -BSW 00423, SRS BSW 00424, SRS BSW 00425. SRS BSW 00426, SRS -BSW 00427, SRS BSW 00428, SRS BSW 00429, SRS BSW 00432, SRS -BSW\_00433, SRS\_Fim\_04721)