

Document Title	Specification of Network Management Interface
Document Owner	AUTOSAR
Document Responsibility	AUTOSAR
Document Identification No	228

Document Status	published
Part of AUTOSAR Standard	Classic Platform
Part of Standard Release	R19-11

	Document Change History			
Date	Release	Changed by	Description	
2019-11-28	R19-11	AUTOSAR Release Management	<ul> <li>Minor changes</li> <li>Multicore Distribution support (draft) added</li> <li>Changed Document Status from Final to published</li> </ul>	
2018-10-31	4.4.0	AUTOSAR Release Management	<ul> <li>Removed LinNM from the architecture</li> <li>Removed obsolete elements</li> <li>Header File Cleanup</li> </ul>	
2017-12-08	4.3.1	AUTOSAR Release Management	<ul> <li>minor corrections / clarifications / editorial changes; For details please refer to the ChangeDocumentation</li> </ul>	
2016-11-30	4.3.0	AUTOSAR Release Management	<ul> <li>Add functionality for synchronizing channel A and channel B</li> <li>removed dependencies of ComMChannels to each other in respect to NMVariants</li> <li>minor corrections / clarifications / editorial changes; For details please refer to the ChangeDocumentation</li> </ul>	



2015-07-31	4.2.2	AUTOSAR Release Management	<ul> <li>"'Coordination algorithm"' and "'Coordinated shutdown"' redefined</li> <li>Make the CarWakeup feature available</li> <li>Debugging support marked as obsolete</li> <li>Editorial changes</li> </ul>
2014-10-31	4.2.1	AUTOSAR Release Management	<ul> <li>Corrections on the requirement tracing</li> <li>Clarification at use of callback versus callout</li> <li>Editorial changes</li> </ul>
2014-03-31	4.1.3	AUTOSAR Release Management	<ul> <li>Rework of wakeup and abortion of coordinated shutdown</li> <li>Rework of coordination of nested sub-busses</li> </ul>
2013-10-31	4.1.2	AUTOSAR Release Managment	<ul> <li>Remove DEM usage</li> <li>Correct multiplicity and dependency of configuration parameter</li> <li>Corrections on RemoteSleepIndication feature</li> <li>Corrections on MainFunction and coordinated shutdown</li> <li>Formal correction on REQ Tags</li> <li>Editorial changes</li> <li>Removed chapter(s) on change documentation</li> </ul>
2013-03-15	4.1.1	AUTOSAR Administration	<ul> <li>Introduction J1939Nm</li> <li>Merged and corrected calculation of delay timer for Coordination Algorithm</li> <li>Correction of parametrization and Services for Coordinator Synchonization Algorithm</li> <li>Moved Nm_Passive_Mode_Enabled Parameter back to global container</li> </ul>



2011-12-22	4.0.3	AUTOSAR Administration	<ul> <li>NmMultipleChannelsEnabled removed</li> <li>Added Mandatory Interfaces provided by ComM to Chapter 8.6.1</li> <li>move NmPassiveMode</li> <li>Enabled form global configuration to channel configuration</li> <li>Removed Nm_ReturnType</li> <li>Fixed some min and max values of FloatPAramDef configuration parameters</li> <li>Added support of NmCarWakup-Feature</li> <li>Added support of coordinated shutdown of nested sub-busses</li> </ul>
2009-12-18	4.0.1	AUTOSAR Administration	<ul> <li>Release check added</li> <li>DET Error Code for false Pointer added</li> <li>ChannelID harmonized in COM-Stack</li> <li>Nm-State-changes in Userdata via Nmlf</li> </ul>
2010-02-02	3.1.4	AUTOSAR Administration	<ul> <li>Remove explicit support for OSEK NM from specification</li> <li>NM Coordinator functionality reworked (chapter 7.2 and 7.2.4)</li> <li>Debugging functionality added</li> <li>Link time configuration variant introduced</li> <li>Legal disclaimer revised</li> </ul>
2008-08-13	3.1.1	AUTOSAR Administration	Legal disclaimer revised
2007-12-21	3.0.1	AUTOSAR Administration	Initial release



#### Disclaimer

This work (specification and/or software implementation) and the material contained in it, as released by AUTOSAR, is for the purpose of information only. AUTOSAR and the companies that have contributed to it shall not be liable for any use of the work.

The material contained in this work is protected by copyright and other types of intellectual property rights. The commercial exploitation of the material contained in this work requires a license to such intellectual property rights.

This work may be utilized or reproduced without any modification, in any form or by any means, for informational purposes only. For any other purpose, no part of the work may be utilized or reproduced, in any form or by any means, without permission in writing from the publisher.

The work has been developed for automotive applications only. It has neither been developed, nor tested for non-automotive applications.

The word AUTOSAR and the AUTOSAR logo are registered trademarks.



# **Table of Contents**

1	Introduction and functional overview 8						
2	Acronyms and Abbreviations 9						
3	Related documentation 10						
	<ul> <li>3.1 Input documents</li> <li>3.2 Related specification</li> </ul>	10 10					
4	Constraints and assumptions	11					
	<ul> <li>4.1 Limitations</li></ul>	11 11 12					
5	Dependencies to other modules	13					
	5.1 Interfaces to modules	13					
	cific NM layers and CDD5.1.25.1.3BSW Scheduler	14 14 14					
	5.2    File structure      5.2.1    Code file structure      5.2.2    Header file structure	15 15 15					
6	Requirements traceability	16					
7	Functional specification	36					
	<ul> <li>7.1 Base functionality</li> <li>7.2 NM Coordinator functionality</li> <li>7.2.1 Applicability of the NM Coordinator functionality</li> <li>7.2.2 Keeping coordinated busses alive</li> <li>7.2.3 Shutdown of coordinated busses</li> <li>7.2.4 Coordination of nested sub-busses</li> <li>7.2.5 Calculation of shutdown timers</li> <li>7.2.6 Synchronization Use Case 1 - Synchronous command</li> <li>7.2.7 Synchronization Use Case 2 - Synchronous initiation</li> <li>7.2.8 Synchronization Use Case 3 - Synchronous network sleep</li> <li>7.2.8.1 Examples</li> </ul>	36 37 38 39 41 45 45 46 46 47					
	<ul> <li>7.3 Wakeup and abortion of the coordinated shutdown</li> <li>7.3.1 External network wakeup</li> <li>7.3.2 Coordinated wakeup</li> <li>7.3.3 Abortion of the coordinated shutdown</li> </ul>	49 49 49 49					
	<ul> <li>7.4 Prerequisites of bus specific Network Management modules</li> <li>7.4.1 Prerequisites for basic functionality</li></ul>	51 52 53 55					



	7.5	NM_BUS	NM_LOCALNM	. 55
	7.6	Multicore	Distribution	. 55
	7.7	Additiona	I Functionality	. 56
		7.7.1	Nm_CarWakeUpIndication	. 56
		7.7.2	Nm_StateChangeNotification	. 56
	7.8	Error clas	sification	. 57
		7.8.1	Development Errors	. 57
		7.8.2	Runtime Errors	. 57
		7.8.3	Transient Faults	. 57
		7.8.4	Production Errors	. 58
		7.8.5	Extended Production Errors	. 58
	7.9	Error dete	ection	. 58
	7.10	Error noti	fication	. 58
8	API	specificatior	1	59
	8.1	Imported	types	. 59
	8.2		nitions	
			Nm_ModeType	
			Nm_StateType	
			Nm_BusNmType	
			Nm_ConfigType	
	8.3		definitions	
			Standard services provided by NM Interface	
		8.3.1.		
		8.3.1.	—	
		8.3.1.		
		8.3.1.		
		8.3.2	Communication control services provided by NM Interface	. 64
		8.3.2.	1 Nm_DisableCommunication	. 64
		8.3.2.	2 Nm_EnableCommunication	. 65
		8.3.3	Extra services provided by NM Interface	. 65
		8.3.3.		
		8.3.3.	2 Nm_GetUserData	. 66
		8.3.3.	3 Nm_GetPduData	. 67
		8.3.3.	4 Nm_RepeatMessageRequest	. 68
		8.3.3.	5 Nm_GetNodeIdentifier	. 69
		8.3.3.	6 Nm_GetLocalNodeIdentifier	. 69
		8.3.3.	7 Nm_CheckRemoteSleepIndication	. 70
		8.3.3.	8 Nm_GetState	. 71
		8.3.3.	9 Nm_GetVersionInfo	. 71
	8.4		notifications	
		8.4.1	Standard Call-back notifications	. 72
		8.4.1.	1 Nm_NetworkStartIndication	. 72
		8.4.1.	2 Nm_NetworkMode	. 73
		8.4.1.	3 Nm_BusSleepMode	. 73
		8.4.1.	4 Nm_PrepareBusSleepMode	. 74



		8.4.1.	.5 N	M_SynchronizeMode	 75
		8.4.1	.6 N	m_RemoteSleepIndication	 75
		8.4.1	.7 N	m_RemoteSleepCancellation	 76
		8.4.1	.8 N	m_SynchronizationPoint	 76
		8.4.1	.9 N	m_CoordReadyToSleepIndication	 77
		8.4.1	.10 N	m_CoordReadyToSleepCancellation	 77
		8.4.2	Extra Call	-back notifications	 78
		8.4.2	.1 Ni	m_PduRxIndication	 78
		8.4.2	.2 N	m_StateChangeNotification	 79
		8.4.2	.3 N	m_RepeatMessageIndication	 80
		8.4.2		m_TxTimeoutException	
		8.4.2	.5 N	m_CarWakeUpIndication	 81
	8.5	Schedule	d functions	3	 81
		8.5.1	Nm_Mainl	Function	 81
	8.6	Expected			
		8.6.1	Mandatory	y Interfaces	 82
		8.6.2		nterfaces	
		8.6.3	Configural	ble Interfaces	
				mCarWakeUpCallout	
	8.7	Version C	Check		 84
9	Sequ	uence diagr	ams		85
	9.1	Basic fun	ctionality .		 85
	9.2			ator functionality	
10	Conf	iguration sp	pecification	L	87
	10.1	How to re	ad this cha	apter	87
	10.2				
	10.2	10.2.1	-		
	10.3	-		parameters	
	10.0	10.3.1		Config	
				Constants	90
		10.3.3		Properties	91
		10.3.4		Features	92
	10.4			le parameters	97
		10.4.1	· · · · ·	elConfig	
		10.4.2	NmBusTy		102
		10.4.3		icBusNmConfig	
		10.4.4		ardBusNmConfig	
	10.5	Published	d Informatio		
Α	Not a	applicable r	equiremen	ts	105



# **1** Introduction and functional overview

This document describes the concept, interfaces and configuration of the **Network Management Interface** module.

The **Network Management Interface** is an adaptation layer between the AUTOSAR Communication Manager and the AUTOSAR bus specific network management modules (e.g. CAN Network Management and FlexRay Network Management). This is also referred to as Basic functionality.

Additionally, this document describes the interoperability between several networks connected to the same (coordinator) ECU that run AUTOSAR NM, where "interoperability" means that these networks can be put to sleep synchronously. This is also referred to as *NM Coordinator functionality*.

Support of the *NM Coordinator functionality* is optional. A **Network Management Interface** implementation can either support only Basic functionality or both Basic functionality and NM Coordinator functionality.

The **Network Management Interface** is constructed to support generic lower layer modules that follow a fixed set of requirement for bus specific NM modules. This will allow third parties to offer support for OEM specific or legacy NM protocols such as direct OSEK NM.



# 2 Acronyms and Abbreviations

The glossary below includes acronyms and abbreviations and terms relevant to the Network Management Interface module that are not included in the [1, AUTOSAR glossary].

Abbreviation / Acronym:	Description:	
Canlf	CAN Interface module	
CanNm	CAN Network Management module	
CC	Communication controller	
ComM	Communication Manager module	
EcuM	ECU State Manager module	
DEM	Diagnostic Event Manager module	
Nm	Generic Network Management Interface module, this ist the abre- viation used for this module throughout this specification	
NM	Network Management	
OEM	Original Equipment Manufacturer	
CBV	Control Bit Vector in NM-message	

Terms:	Definition:
Bus-Sleep Mode	Network mode where all interconnected communication con- trollers are in the sleep mode.
NM-Channel	Logical channel associated with the NM-cluster
NM-Cluster	Set of NM nodes coordinated with the use of the NM algorithm.
NM-Coordinator	A functionality of the Nm which allows coordination of network sleep for multiple NM Channels.
NM-Message	Packet of information exchanged for purposes of the NM algo- rithm.
NM-Timeout	Timeout in the NM algorithm that initiates transition into Bus-Sleep Mode.
NM User Data	Supplementary application specific piece of data that is attached to every NM message sent on the bus.
Node Identifier	Node address information exchanged for purposes of the NM al- gorithm.
Node Identifier List	List of Node Identifiers recognized by the NM algorithm.
Bus	Physical communication medium to which a NM node/ecu is con- nected to.
network	Entity of all NM nodes/ecus which are connected to the same bus.
channel	Logical bus to which the NM node/ecu is connected to.
Coordinated shutdown	Shutdown of two or more busses in a way that their shutdown is finished coinciding.
Coordination algorithm	Initiation of coordinated shutdown in case all conditions are met.



# 3 Related documentation

### 3.1 Input documents

- [1] Glossary AUTOSAR\_TR\_Glossary
- [2] General Specification of Basic Software Modules AUTOSAR\_SWS\_BSWGeneral
- [3] Specification of CAN Network Management AUTOSAR\_SWS\_CANNetworkManagement
- [4] Specification of FlexRay Network Management AUTOSAR\_SWS\_FlexRayNetworkManagement
- [5] Specification of UDP Network Management AUTOSAR\_SWS\_UDPNetworkManagement
- [6] Specification of Network Management for SAE J1939 AUTOSAR\_SWS\_SAEJ1939NetworkManagement
- [7] General Requirements on Basic Software Modules AUTOSAR\_SRS\_BSWGeneral
- [8] Requirements on Network Management AUTOSAR\_SRS\_NetworkManagement
- [9] Specification of Communication Manager AUTOSAR\_SWS\_COMManager
- [10] Guide to BSW Distribution AUTOSAR\_EXP\_BSWDistributionGuide

## 3.2 Related specification

AUTOSAR provides a General Specification on Basic Software modules [2, SWS BSW General], which is also valid for the Generic Network Management Interface.

Thus, the specification SWS BSW General shall be considered as additional and required specification for the Generic Network Management Interface.



# 4 Constraints and assumptions

#### 4.1 Limitations

- 1. The Generic Network Management Interface can only be applied to communication systems that support broadcast communication and 'bus-sleep mode'.
- 2. There is only one instance of the Generic Network Management Interface layer for all NM-Clusters. This instance manages all channels where a NM is used.
- 3. The Generic Network Management Interface shall only include the common modes, definitions and return values of different bus specific NM layers.
- 4. The Generic Network Management Interface shall only include the common modes, definitions and return values of different bus specific NM layers.

Figure 4.1 shows a typical example of the AUTOSAR NM stack.

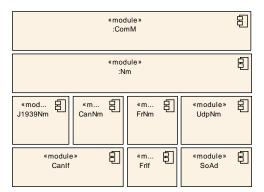


Figure 4.1: Nm stack modules

## 4.2 Specific limitations of the current release

The following limitations reflect desired functionality that has yet not been implemented or agreed upon, but might be added for future releases:

• No support of a back-up coordinator ECU (fault tolerance).

Also; explicit support for OSEK NM has been completely removed from this specification as of AUTOSAR Release 4.0. OSEK NM can still be supported by extending the CanNm or by introducing a Complex Driver (CDD) on BusNm level as a generic BusNm. Supporting the OSEK NM through a CDD is not specified by AUTOSAR.



Specification of Network Management Interface AUTOSAR CP R19-11

## 4.3 Applicability to automotive domains

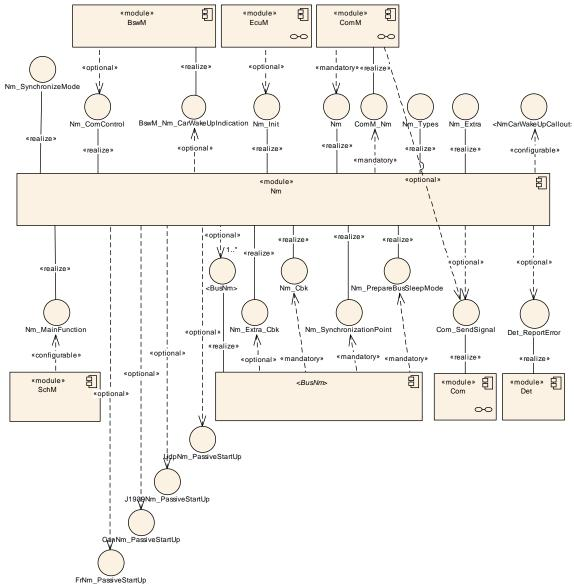
The AUTOSAR NM Interface is generic and provides flexible configuration; it is independent of the underlying communication system and can be applied to any automotive domain under limitations provided above.



## 5 Dependencies to other modules

#### 5.1 Interfaces to modules

Figure 5.1 shows the interfaces provided to and required from other modules in the AUTOSAR BSW.







# 5.1.1 ComM, CanNm, J1939Nm, FrNm, UdpNm, generic bus specific NM layers and CDD

The Generic Network Management Interface module (**Nm**) provides services to the Communication Manager (**ComM**) and uses services of the bus specific Network Management modules:

- CAN Network Management ([3, CanNm])
- FlexRay Network Management ([4, FrNm])
- Ethernet Network Management ([5, UdpNm]).
- J1939 Network Management ([6, J1939Nm]).

For Buses which do not need to provide Network Management Information on the bus like for example a LIN-bus the Bus-Type can be configured as "local Nm". With respect to callbacks, the **Nm** provides notification callbacks to the bus specific Network Management modules and calls the notification callbacks provided by the **ComM**.

In addition to the official AUTOSAR NM-modules above, Nm also support generic bus specific NM layers (**BusNm**>). Any component which implements the required provided interfaces and uses the provided callback functions of Nm can be used as a bus specific NM. See section 7.4 for the prerequisites for a generic bus specific NM.

**Rationale:** Nm is specified to support generic bus specific NM layers by adding generic lower layer modules as Complex Drivers. As such, Nm does not explicitly use the services by the official AUTOSAR bus-NM modules (CanNm, FrNm and UdpNm), but rather the services of the generic <BusNm>. The AUTOSAR bus-NMs are then explicitly supported since they implement the interfaces of <BusNm>.

The optional CarWakeUp-Functionality needs a Complex Driver which Coordinates Basic Software Mode Management.

#### 5.1.2 Error handling modules

Nm reports development errors to the Default Error Tracer according to [SWS\_Nm\_00232].

#### 5.1.3 BSW Scheduler

In case of the NM Coordinator functionality and depending on the configuration, the Nm will need cyclic invocation of it's main scheduling function in order to evaluate and detect when timers have expired.



#### 5.2 File structure

#### 5.2.1 Code file structure

**[SWS\_Nm\_00247]** [The code file structure shall not be defined within this specification completely. At this point it shall be pointed out that the code-file structure shall include the following files named:

](SRS\_BSW\_00159, SRS\_BSW\_00345, SRS\_BSW\_00419)

#### 5.2.2 Header file structure

 $\circle{SWS_Nm_00124}\circle$ 

- Std\_Types.h (for AUTOSAR standard types )
   Note: Platform\_Types.h (for platform specific types) and Compiler.h (for compiler specific language extensions) are indirectly included via AUTOSAR standard types.
- ComM\_Nm.h (for Communication Manager callback functions)
- BswM\_Nm.h (If the BswM is used for CarWakeup-functionality)

](SRS\_BSW\_00348, SRS\_BSW\_00353, SRS\_BSW\_00357, SRS\_BSW\_00381, SRS\_BSW\_00384, SRS\_BSW\_00412)

**[SWS\_Nm\_00243]** [The Nm Interface shall optionally include the header file of Default Error Tracer (depending on the pre-processor switch NmDevErrorDetect, see ECUC\_Nm\_00203).

• Det.h for service of the Default Error Tracer.

](SRS\_BSW\_00171, SRS\_BSW\_00301, SRS\_BSW\_00384)



# 6 Requirements traceability

The following tables references the requirements specified in [7] as well as [8] and links to the fulfillment of these.

[SRS_BSW_00003]       All software modules shall provide version and identification information       [SWS_Nm_00044]         [SRS_BSW_00004]       All Basic SW Modules shall perform a pre-processor check of the versions of all imported include files       [SWS_Nm_00999]         [SRS_BSW_00005]       Modules of the µC Abstraction Layer (MCAL) may not have hard coded horizontal interfaces       [SWS_Nm_00999]         [SRS_BSW_00006]       The source code of software modules above the µC Abstraction Layer (MCAL) shall not be processor and compiler dependent.       [SWS_Nm_00999]         [SRS_BSW_00007]       All Basic SW Modules shall conform to the MISRA C 2012 Standard.       [SWS_Nm_00999]         [SRS_BSW_00009]       All Basic SW Modules shall be documented according to a common standard.       [SWS_Nm_00999]         [SRS_BSW_00010]       The memory consumption of all Basic SW Modules shall be documented for a defined configuration for all supported platforms.       [SWS_Nm_00128] [SWS_Nm_00127] [SWS_Nm_00131] [SWS_Nm_00133] [SWS_Nm_00131] [SWS_Nm_00133] [SWS_Nm_00131] [SWS_Nm_00134] [SWS_Nm_00131] [SWS_Nm_00149] [SWS_Nm_00135] [SWS_Nm_00149]	Requirement	Description	Satisfied by
shall perform a pre-processor check of the versions of all imported include files       [SRS_BSW_00005]         [SRS_BSW_00006]       Modules of the µC Abstraction Layer (MCAL) may not have hard coded horizontal interfaces       [SWS_Nm_00399]         [SRS_BSW_00006]       The source code of software modules above the µC Abstraction Layer (MCAL) shall not be processor and compiler dependent.       [SWS_Nm_00399]         [SRS_BSW_00007]       All Basic SW Modules written in C language shall conform to the MISRA C 2012 Standard.       [SWS_Nm_00399]         [SRS_BSW_00009]       All Basic SW Modules shall be documented according to a common standard.       [SWS_Nm_00399]         [SRS_BSW_00010]       The memory consumption of all supported platforms.       [SWS_Nm_0030]         [SRS_BSW_00101]       The Basic Software Modules shall be documented for a defined configuration for all supported platforms.       [SWS_Nm_0030]         [SRS_BSW_00101]       The Basic Software Modules shall be able to initialize variables and hardware in a separate initialization function       [SWS_Nm_00131]         [SWS_Nm_00133]       [SWS_Nm_00133] [SWS_Nm_00133]       [SWS_Nm_00134]         [SWS_Nm_00134]       [SWS_Nm_00135]       [SWS_Nm_00145]		shall provide version and identification information	
Abstraction Layer (MCAL) may not have hard coded horizontal interfaces       [SWS_Nm_00999]         [SRS_BSW_00006]       The source code of software modules above the μC Abstraction Layer (MCAL) shall not be processor and compiler dependent.       [SWS_Nm_00999]         [SRS_BSW_00007]       All Basic SW Modules written in C language shall conform to the MISRA C 2012 Standard.       [SWS_Nm_00999]         [SRS_BSW_00009]       All Basic SW Modules shall be documented according to a common standard.       [SWS_Nm_00999]         [SRS_BSW_00010]       The memory consumption of all Basic SW Modules shall be documented for a defined configuration for all supported platforms.       [SWS_Nm_00999]         [SRS_BSW_00101]       The Basic Software Module shall be able to initialize variables and hardware in a separate initialization function       [SWS_Nm_00131] [SWS_Nm_00137] [SWS_Nm_00131] [SWS_Nm_00131] [SWS_Nm_00131] [SWS_Nm_00141] [SWS_Nm_00131] [SWS_Nm_00141] [SWS_Nm_00151]	[SRS_BSW_00004]	shall perform a pre-processor check of the versions of all	[SWS_Nm_00999]
software modules above the μC Abstraction Layer (MCAL) shall not be processor and compiler dependent.       switten in C language shall conform to the MISRA C 2012 Standard.       [SWS_Nm_00999]         [SRS_BSW_00009]       All Basic SW Modules written in C language shall conform to the MISRA C 2012 Standard.       [SWS_Nm_00999]         [SRS_BSW_00009]       All Basic SW Modules shall be documented according to a common standard.       [SWS_Nm_00999]         [SRS_BSW_00010]       The memory consumption of all Basic SW Modules shall be documented for a defined configuration for all supported platforms.       [SWS_Nm_00030] [SWS_Nm_00127]         [SRS_BSW_0101]       The Basic Software Module shall be able to initialize variables and hardware in a separate initialization function       [SWS_Nm_00135] [SWS_Nm_00137]         [SWS_Nm_00147] [SWS_Nm_00145] [SWS_Nm_00147] [SWS_Nm_00145]       [SWS_Nm_00147] [SWS_Nm_00147] [SWS_Nm_00147]		Abstraction Layer (MCAL) may not have hard coded horizontal	[SWS_Nm_00999]
Image: Section of the standard.       written in C language shall conform to the MISRA C 2012 Standard.         [SRS_BSW_00009]       All Basic SW Modules shall be documented according to a common standard.         [SRS_BSW_00010]       The memory consumption of all Basic SW Modules shall be documented for a defined configuration for all supported platforms.         [SRS_BSW_00101]       The Basic Software Modules shall be able to initialize variables and hardware in a separate initialization function         [SWS_Nm_00139]       The Basic Software [SWS_Nm_00130] [SWS_Nm_00127]         [SWS_Nm_00130]       [SWS_Nm_00130] [SWS_Nm_00127]         [SWS_Nm_00130]       [SWS_Nm_00130] [SWS_Nm_00127]         [SWS_Nm_00130]       [SWS_Nm_00130] [SWS_Nm_00127]         [SWS_Nm_00130]       [SWS_Nm_00130] [SWS_Nm_00129]         [SWS_Nm_00130]       [SWS_Nm_00130] [SWS_Nm_00130]	[SRS_BSW_00006]	software modules above the μC Abstraction Layer (MCAL) shall not be processor and	[SWS_Nm_00999]
shall be documented according to a common standard.[SWS_Nm_00999][SRS_BSW_00010]The memory consumption of all Basic SW Modules shall be documented for a defined configuration for all supported platforms.[SWS_Nm_00999][SRS_BSW_00101]The Basic SOftware Module shall be able to initialize variables and hardware in a separate initialization function[SWS_Nm_00030] [SWS_Nm_00127] [SWS_Nm_00128] [SWS_Nm_00129] [SWS_Nm_00131] [SWS_Nm_00133] [SWS_Nm_00135] [SWS_Nm_00137] [SWS_Nm_00143] [SWS_Nm_00141] [SWS_Nm_00143] [SWS_Nm_00145] [SWS_Nm_00147] [SWS_Nm_00145] [SWS_Nm_00147] [SWS_Nm_00149] [SWS_Nm_00151]	[SRS_BSW_00007]	written in C language shall conform to the MISRA C 2012	[SWS_Nm_00999]
consumption of all Basic SW Modules shall be documented for a defined configuration for all supported platforms.Supported platforms[SRS_BSW_00101]The Basic Software Module shall be able to initialize variables and hardware in a separate initialization function[SWS_Nm_00030] [SWS_Nm_00127] [SWS_Nm_00128] [SWS_Nm_00129] [SWS_Nm_00131] [SWS_Nm_00133] [SWS_Nm_00135] [SWS_Nm_00137] [SWS_Nm_00143] [SWS_Nm_00141] [SWS_Nm_00143] [SWS_Nm_00141] [SWS_Nm_00143] [SWS_Nm_00145] [SWS_Nm_00147] [SWS_Nm_00149] [SWS_Nm_00151]	[SRS_BSW_00009]	shall be documented according to a common standard.	
Module shall be able to initialize variables and hardware in a separate initialization function[SWS_Nm_00128] [SWS_Nm_00129] [SWS_Nm_00131] [SWS_Nm_00133] [SWS_Nm_00135] [SWS_Nm_00137] [SWS_Nm_00139] [SWS_Nm_00141] [SWS_Nm_00143] [SWS_Nm_00145] [SWS_Nm_00147] [SWS_Nm_00149] [SWS_Nm_00151]	[SRS_BSW_00010]	consumption of all Basic SW Modules shall be documented for a defined configuration for all supported platforms.	
[SRS_BSW_00158] No description [SWS_Nm_00999]		Module shall be able to initialize variables and hardware in a separate initialization function	[SWS_Nm_00128] [SWS_Nm_00129] [SWS_Nm_00131] [SWS_Nm_00133] [SWS_Nm_00135] [SWS_Nm_00137] [SWS_Nm_00139] [SWS_Nm_00141] [SWS_Nm_00143] [SWS_Nm_00145] [SWS_Nm_00147] [SWS_Nm_00149] [SWS_Nm_00151]



Requirement	Description	Satisfied by
[SRS_BSW_00159]	All modules of the AUTOSAR Basic	[SWS_Nm_00247]
	Software shall support a tool based configuration	
[SRS_BSW_00160]	Configuration files of	[SWS_Nm_00999]
	AUTOSAR Basic SW module shall be readable for human beings	
[SRS_BSW_00161]	The AUTOSAR Basic Software shall provide a microcontroller abstraction layer which provides a standardized interface to higher software layers	[SWS_Nm_00999]
[SRS_BSW_00162]	The AUTOSAR Basic Software shall provide a hardware abstraction layer	[SWS_Nm_00999]
[SRS_BSW_00164]	The Implementation of interrupt service routines shall be done by the Operating System, complex drivers or modules	[SWS_Nm_00999]
[SRS_BSW_00167]	All AUTOSAR Basic Software Modules shall provide configuration rules and constraints to enable plausibility checks	[SWS_Nm_00999]
[SRS_BSW_00168] SW components si be tested by a func- defined in a comm API in the Basis-SV		[SWS_Nm_00999]
[SRS_BSW_00170] The AUTOSAR SW Components shall provide information about their dependency from faults, signal qualities, driver demands		[SWS_Nm_00999]
[SRS_BSW_00171] Optional functionality of a Basic-SW component that is not required in the ECU shall be configurable at pre-compile-time		[SWS_Nm_00243]



Requirement	Description	Satisfied by
[SRS_BSW_00172]	The scheduling	[SWS_Nm_00999]
	strategy that is built	
	inside the Basic	
	Software Modules	
	shall be compatible	
	with the strategy used	
	in the system	
[SRS_BSW_00300]	All AUTOSAR Basic	[SWS_Nm_00999]
	Software Modules	
	shall be identified by	
	an unambiguous	
	name	
[SRS_BSW_00301]	All AUTOSAR Basic	[SWS_Nm_00117] [SWS_Nm_00243]
	Software Modules	
	shall only import the	
	necessary information	
[SRS_BSW_00302]	All AUTOSAR Basic	[SWS_Nm_00999]
	Software Modules	
	shall only export	
	information needed by	
1000 DOW 0000 (1	other modules	
[SRS_BSW_00304]	All AUTOSAR Basic	[SWS_Nm_00999]
	Software Modules	
	shall use the following	
	data types instead of native C data types	
		[SWS_Nm_00999]
[SRS_BSW_00305]	Data types naming convention	[2442_1411_00999]
[SRS_BSW_00306]	AUTOSAR Basic	[SWS_Nm_00999]
	Software Modules	[2442_1411_00999]
	shall be compiler and	
	platform independent	
[SRS_BSW_00307]	Global variables	[SWS_Nm_00999]
	naming convention	
[SRS_BSW_00308]	AUTOSAR Basic	[SWS_Nm_00999]
[	Software Modules	[
	shall not define global	
	data in their header	
	files, but in the C file	
[SRS BSW 00309]	All AUTOSAR Basic	[SWS_Nm_00999]
····	Software Modules	· ·
	shall indicate all global	
	data with read-only	
	purposes by explicitly	
	assigning the const	
	keyword	
[SRS_BSW_00310]	API naming	[SWS_Nm_00999]
	convention	
[SRS_BSW_00312]	Shared code shall be	[SWS_Nm_00999]
	reentrant	



Requirement	Description	Satisfied by
[SRS_BSW_00314]	All internal driver	[SWS_Nm_00999]
· ·	modules shall	
	separate the interrupt	
	frame definition from	
	the service routine	
[SRS_BSW_00318]	Each AUTOSAR Basic	[SWS_Nm_00999]
	Software Module file	
	shall provide version	
	numbers in the header	
	file	
[SRS_BSW_00321]	The version numbers of AUTOSAR Basic	[SWS_Nm_00999]
	Software Modules	
	shall be enumerated	
	according specific	
	rules	
[SRS_BSW_00323]	All AUTOSAR Basic	[SWS_Nm_00233]
[	Software Modules	[].
	shall check passed	
	API parameters for	
	validity	
[SRS_BSW_00325]	The runtime of	[SWS_Nm_00999]
	interrupt service	
	routines and functions	
	that are running in	
	interrupt context shall	
	be kept short	
[SRS_BSW_00327]	Error values naming convention	[SWS_Nm_00232]
[SRS_BSW_00328]	All AUTOSAR Basic	[SWS_Nm_00999]
[010_00020]	Software Modules	[5W5_Min_00995]
	shall avoid the	
	duplication of code	
[SRS BSW 00330]	It shall be allowed to	[SWS Nm 00091]
· ·	use macros instead of	
	functions where	
	source code is used	
	and runtime is critical	
[SRS_BSW_00331]	All Basic Software	[SWS_Nm_00999]
	Modules shall strictly	
	separate error and	
	status information	
[SRS_BSW_00333]	For each callback	[SWS_Nm_00028]
	function it shall be	
	specified if it is called	
	from interrupt context or not	
[SRS_BSW_00334]	All Basic Software	[SWS_Nm_00999]
	Modules shall provide	
	contains the meta	
	data	
	an XML file that contains the meta	



Requirement	Description	Satisfied by
[SRS_BSW_00335]	Status values naming convention	[SWS_Nm_00999]
[SRS_BSW_00336]	Basic SW module shall be able to shutdown	[SWS_Nm_00999]
[SRS_BSW_00337]	Classification of development errors	[SWS_Nm_00232]
[SRS_BSW_00339]	Reporting of production relevant error status	[SWS_Nm_00999]
[SRS_BSW_00341]	Module documentation shall contains all needed informations	[SWS_Nm_00999]
[SRS_BSW_00342]	It shall be possible to create an AUTOSAR ECU out of modules provided as source code and modules provided as object code, even mixed	[SWS_Nm_00999]
[SRS_BSW_00343]	The unit of time for specification and configuration of Basic SW modules shall be preferably in physical time unit	[SWS_Nm_00999]
[SRS_BSW_00344]	BSW Modules shall support link-time configuration	[SWS_Nm_00030]
[SRS_BSW_00345]	BSW Modules shall support pre-compile configuration	[SWS_Nm_00247]
[SRS_BSW_00346]	All AUTOSAR Basic Software Modules shall provide at least a basic set of module files	[SWS_Nm_00999]
[SRS_BSW_00347]	A Naming seperation of different instances of BSW drivers shall be in place	[SWS_Nm_00999]
[SRS_BSW_00348]	All AUTOSAR standard types and constants shall be placed and organized in a standard type header file	[SWS_Nm_00124]



[SRS_BSW_00350]       All AUTOSAR Basic Software Modules shall allow the enabling/disabling of detection and reporting of development errors.       [SWS_Nm_00999]         [SRS_BSW_00351]       Encapsulation of compiler specific methods to map objects       [SWS_Nm_00999]         [SRS_BSW_00353]       All integer type definitions of target and compiler specific scope shall be placed and organized in a single type header       [SWS_Nm_00124]         [SRS_BSW_00357]       For success/failure of an API call a standard return type shall be defined       [SWS_Nm_00124]         [SRS_BSW_00358]       The return type of init() functions implemented by AUTOSAR Basic Software Modules shall be void       [SWS_Nm_00112] [SWS_Nm_00114] [SWS_Nm_00159] [SWS_Nm_00159] [SWS_Nm_00159] [SWS_Nm_00159] [SWS_Nm_00159] [SWS_Nm_00124] [SWS_Nm_00120] [SWS_Nm_00124] [SWS_Nm_00120] [SWS_Nm_00224] [SWS_Nm_00230] [SWS_Nm_00224] [SWS_Nm_00230] [SWS_Nm_00224] [SWS_Nm_00220] [SWS_Nm_00224] [SWS_Nm_00220] [SWS_Nm_002224] [SWS_Nm_00220] [SWS_Nm_002224] [SWS_Nm	Requirement	Description	Satisfied by
Software Modules shall allow the enabling/disabling of detection and reporting of development errors.SWS_Nm_00999[SRS_BSW_00351]Encapsulation of development errors.[SWS_Nm_00124][SRS_BSW_00353]All integer type definitions of target and organized in a single type header[SWS_Nm_00124][SRS_BSW_00357]For success/failure of defined[SWS_Nm_00124][SRS_BSW_00358]The return type of init() functions shall be videles software Modules software Modules shall be videles shall be videles[SWS_Nm_00124][SRS_BSW_00359]All AUTOSAR Basic Software Modules shall avoid return types other than void if possible[SWS_Nm_00154] [SWS_Nm_00141] [SWS_Nm_00156] [SWS_Nm_00154] [SWS_Nm_00156] [SWS_Nm_00154] [SWS_Nm_00156] [SWS_Nm_00154] [SWS_Nm_00156] [SWS_Nm_00154] [SWS_Nm_00230] [SWS_Nm_00230] [SWS_Nm_00234] [SWS_Nm_00230] [SWS_Nm_00234] [SWS_Nm_00233] [SUS_Nm_0039][SRS_BSW_00361]All mappings of not standardized macompiler specific type and keyword hea		-	
enabling/disabling of detection and reporting of development errors.Simple Superities (SWS_Nm_00999)[SRS_BSW_00351]Encapsulation of compiler specific methods to map objects[SWS_Nm_00124][SRS_BSW_00353]All integer type definitions of target and compiler specific 	[]		
detection and reporting of development errors.[SWS_Nm_00999][SRS_BSW_00351]Encapsulation of compiler specific methods to map objects[SWS_Nm_00124][SRS_BSW_00353]All integer type definitions of target and compiler specific scope shall be placed[SWS_Nm_00124][SRS_BSW_00357]For success/failure of an API call a standard return type shall be defined[SWS_Nm_00124][SRS_BSW_00358]The return type of init() functions implemented by AUTOSAR Basic Software Modules shall be void[SWS_Nm_00112] [SWS_Nm_00114] [SWS_Nm_00154] [SWS_Nm_00162] [SWS_Nm_00154] [SWS_Nm_00162] [SWS_Nm_00152] [SWS_Nm_00162] [SWS_Nm_00126] [SWS_Nm_00126] [SWS_Nm_00126] [SWS_Nm_00126] [SWS_Nm_00126] [SWS_Nm_00230][SRS_BSW_00360]AUTOSAR Basic Software Modules callback functions are allowed to have parameters[SWS_Nm_00234] [SWS_Nm_00220] [SWS_Nm_00224] [SWS_Nm_00220] [SWS_Nm_00224] [SWS_Nm_00220] [SWS_Nm_00224] [SWS_Nm_00220] [SWS_Nm_00224] [SWS_Nm_00220] [SWS_Nm_00224] [SWS_Nm_00272][SRS_BSW_00360]AUTOSAR Basic Software Modules callback functions are allowed to have parameters[SWS_Nm_00230] [SWS_Nm_00230] [SWS_Nm_00240] [SWS_Nm_00272][SRS_BSW_00361]All mappings of not standardized keywords compiler specific scope shall be placed and organized[SWS_Nm_00230] [SWS_Nm_00230][SRS_BSW_00361]All AUTOSAR Basic Software Modules callback functions are allowed to have parameters[SWS_Nm_00233] Software Modules shall not return		shall allow the	
detection and reporting of development errors.[SWS_Nm_00999][SRS_BSW_00351]Encapsulation of compiler specific methods to map objects[SWS_Nm_00124][SRS_BSW_00353]All integer type definitions of target and compiler specific scope shall be placed[SWS_Nm_00124][SRS_BSW_00357]For success/failure of an API call a standard return type shall be defined[SWS_Nm_00124][SRS_BSW_00358]The return type of init() functions implemented by AUTOSAR Basic Software Modules shall be void[SWS_Nm_00112] [SWS_Nm_00114] [SWS_Nm_00154] [SWS_Nm_00162] [SWS_Nm_00154] [SWS_Nm_00162] [SWS_Nm_00152] [SWS_Nm_00162] [SWS_Nm_00126] [SWS_Nm_00126] [SWS_Nm_00126] [SWS_Nm_00126] [SWS_Nm_00126] [SWS_Nm_00230][SRS_BSW_00360]AUTOSAR Basic Software Modules callback functions are allowed to have parameters[SWS_Nm_00234] [SWS_Nm_00220] [SWS_Nm_00224] [SWS_Nm_00220] [SWS_Nm_00224] [SWS_Nm_00220] [SWS_Nm_00224] [SWS_Nm_00220] [SWS_Nm_00224] [SWS_Nm_00220] [SWS_Nm_00224] [SWS_Nm_00272][SRS_BSW_00360]AUTOSAR Basic Software Modules callback functions are allowed to have parameters[SWS_Nm_00230] [SWS_Nm_00230] [SWS_Nm_00240] [SWS_Nm_00272][SRS_BSW_00361]All mappings of not standardized keywords compiler specific scope shall be placed and organized[SWS_Nm_00230] [SWS_Nm_00230][SRS_BSW_00361]All AUTOSAR Basic Software Modules callback functions are allowed to have parameters[SWS_Nm_00233] Software Modules shall not return		enabling/disabling of	
development errors.[SRS_BSW_00351]Encapsulation of compiler specific methods to map objects[SWS_Nm_00999][SRS_BSW_00353]All integer type definitions of target and compiler specific scope shall be placed[SWS_Nm_00124][SRS_BSW_00357]For success/failure of an API call a standard return type shall be defined[SWS_Nm_00124][SRS_BSW_00357]For success/failure of an API call a standard return type shall be defined[SWS_Nm_00124][SRS_BSW_00358]The return type of init() functions implemented by AUTOSAR Basic Software Modules shall avoid return types other than void it possible[SWS_Nm_00112] [SWS_Nm_00114] [SWS_Nm_00156] [SWS_Nm_00159] [SWS_Nm_00162] [SWS_Nm_00159] [SWS_Nm_00162] [SWS_Nm_00159] [SWS_Nm_00120] [SWS_Nm_00159] [SWS_Nm_00230] [SWS_Nm_00241] [SWS_Nm_00230] [SWS_Nm_00241] [SWS_Nm_00272][SRS_BSW_00360]AUTOSAR Basic Software Modules callback functions shall avoid return types other than void it [SWS_Nm_00243] [SWS_Nm_00272][SRS_BSW_00360]AUTOSAR Basic Software Modules callback functions are allowed to have parameters[SRS_BSW_00361]AUTOSAR Basic Software Modules callback functions are allowed to have parameters[SRS_BSW_00361]All mappings of not standardized keywords of compiler specific scope shall be placed and organized in a compiler specific type and keyword header[SRS_BSW_00369]All AUTOSAR Basic Software Modules shall not return[SRS_M_00369]All AUTOSAR Basic Software Modules shall not return			
development errors.[SRS_BSW_00351]Encapsulation of compiler specific methods to map objects[SWS_Nm_00999][SRS_BSW_00353]All integer type definitions of target and compiler specific scope shall be placed[SWS_Nm_00124][SRS_BSW_00357]For success/failure of an API call a standard return type shall be defined[SWS_Nm_00124][SRS_BSW_00357]For success/failure of an API call a standard return type shall be defined[SWS_Nm_00124][SRS_BSW_00358]The return type of init() functions implemented by AUTOSAR Basic Software Modules shall avoid return types other than void it possible[SWS_Nm_00112] [SWS_Nm_00114] [SWS_Nm_00156] [SWS_Nm_00159] [SWS_Nm_00162] [SWS_Nm_00159] [SWS_Nm_00162] [SWS_Nm_00159] [SWS_Nm_00120] [SWS_Nm_00159] [SWS_Nm_00230] [SWS_Nm_00241] [SWS_Nm_00230] [SWS_Nm_00241] [SWS_Nm_00272][SRS_BSW_00360]AUTOSAR Basic Software Modules callback functions shall avoid return types other than void it [SWS_Nm_00243] [SWS_Nm_00272][SRS_BSW_00360]AUTOSAR Basic Software Modules callback functions are allowed to have parameters[SRS_BSW_00361]AUTOSAR Basic Software Modules callback functions are allowed to have parameters[SRS_BSW_00361]All mappings of not standardized keywords of compiler specific scope shall be placed and organized in a compiler specific type and keyword header[SRS_BSW_00369]All AUTOSAR Basic Software Modules shall not return[SRS_M_00369]All AUTOSAR Basic Software Modules shall not return		reporting of	
Image: Section methods to map objects       Compiler specific methods to map objects         [SRS_BSW_00353]       All integer type definitions of target and compiler specific scope shall be placed and organized in a single type header       [SWS_Nm_00124]         [SRS_BSW_00357]       For success/failure of an API call a standard return type shall be defined       [SWS_Nm_00124]         [SRS_BSW_00358]       The return type of init() functions implemented by AUTOSAR Basic Software Modules shall be void       [SWS_Nm_00112] [SWS_Nm_00114]         [SRS_BSW_00359]       All AUTOSAR Basic Software Modules calback functions shall avoid return type so ther than void if possible       [SWS_Nm_00123] [SWS_Nm_00156] [SWS_Nm_00130] [SWS_Nm_00130] [SWS_Nm_00123] [SWS_Nm_00123] [SWS_Nm_00123] [SWS_Nm_00230] [SWS_Nm_00230] [SWS_Nm_00230] [SWS_Nm_00230] [SWS_Nm_00230] [SWS_Nm_00230] [SWS_Nm_00230] [SWS_Nm_00234] [SWS_Nm_00236] [SWS_Nm_00234] [SWS_Nm_00236] [S		development errors.	
Compiler specific methods to map objectsCompiler specific methods to map objects[SRS_BSW_00353]All integer type definitions of target and compiler specific scope shall be placed and organized in a single type header[SWS_Nm_00124][SRS_BSW_00357]For success/failure of an API call a standard return type shall be defined[SWS_Nm_00124][SRS_BSW_00358]The return type of init() functions implemented by AUTOSAR Basic Software Modules shall be void[SWS_Nm_00121][SRS_BSW_00359]All AUTOSAR Basic Software Modules shall avoid return types other than void if possible[SWS_Nm_00159][SRS_BSW_00360]AUTOSAR Basic Software Modules callback functions shall avoid return types other than void if possible[SWS_Nm_00124][SRS_BSW_00360]AUTOSAR Basic Software Modules callback functions are allowed to have parameters[SWS_Nm_00234][SRS_BSW_00361]AUTOSAR Basic Software Modules callback functions are allowed to have parameters[SWS_Nm_00234][SRS_BSW_00361]All mappings of not standardized keywords of compiler specific scope shall be placed and organized in a compiler specific software Modules shall not return[SWS_Nm_00233][SRS_BSW_00369]All AUTOSAR Basic Software Modules shall not return[SWS_Nm_00233][SRS_BSW_00369]All AUTOSAR Basic Software Modules shall not return[SWS_Nm_00233]	[SRS BSW 00351]	Encapsulation of	[SWS Nm 00999]
objects[SRS_BSW_00353]All integer type definitions of target and compiler specific scope shall be placed and organized in a single type header[SWS_Nm_00124][SRS_BSW_00357]For success/failure of an API call a standard return type shall be defined[SWS_Nm_00124][SRS_BSW_00358]The return type of init() functions implemented by AUTOSAR Basic Software Modules shall be void[SWS_Nm_00121][SRS_BSW_00359]All AUTOSAR Basic Software Modules shall avoid return types other than void if possible[SWS_Nm_00112][SRS_BSW_00360]AUTOSAR Basic Software Modules callback functions shall avoid return types other than void if possible[SWS_Nm_00112][SRS_BSW_00360]AUTOSAR Basic Software Modules callback functions shall avoid return types other than void if possible[SWS_Nm_00123][SRS_BSW_00360]AUTOSAR Basic Software Modules callback functions are allowed to have parameters[SWS_Nm_00234][SRS_BSW_00361]AUTOSAR Basic Software Modules callback functions are allowed to have parameters[SWS_Nm_00299][SRS_BSW_00361]All mappings of not standardized keywords of compiler specific scope shall be placed and organized in a compiler specific software Modules shall not return[SWS_Nm_00233] Software Modules shall not return[SRS_BSW_00369]All AUTOSAR Basic Software Modules shall not return[SWS_Nm_00233] Software Modules shall not return			
[SRS_BSW_00353]       All integer type definitions of target and compiler specific scope shall be placed and organized in a single type header       [SWS_Nm_00124]         [SRS_BSW_00357]       For success/failure of an API call a standard return type shall be defined       [SWS_Nm_00124]         [SRS_BSW_00358]       The return type of init() functions implemented by AUTOSAR Basic Software Modules shall be void       [SWS_Nm_00112] [SWS_Nm_00114]         [SRS_BSW_00359]       All AUTOSAR Basic Software Modules callback functions shall avoid return types other than void if possible       [SWS_Nm_00154] [SWS_Nm_00156] [SWS_Nm_00123] [SWS_Nm_00152] [SWS_Nm_00234] [SWS_Nm_00230] [SWS_Nm_00234] [SWS_Nm_00233] Software Modules shall not return         [SRS_BSW_00369]       All AUTOSAR Basic Software Modules shall not return       [SWS_Nm_00233] Software Modules shall not return		methods to map	
definitions of target and compiler specific scope shall be placed and organized in a single type headerSWS_NM_00124][SRS_BSW_00357]For success/failure of an API call a standard return type shall be defined[SWS_Nm_00124][SRS_BSW_00358]The return type of init() functions implemented by AUTOSAR Basic Software Modules shall avoid return types other than void if possible[SWS_Nm_00121] [SWS_Nm_00114] [SWS_Nm_00156] [SWS_Nm_00156] [SWS_Nm_00156] [SWS_Nm_00159] [SWS_Nm_00162] [SWS_Nm_00159] [SWS_Nm_00162] [SWS_Nm_00159] [SWS_Nm_00230] [SWS_Nm_00234] [SWS_Nm_00230] [SWS_Nm_00234] [SWS_Nm_00272][SRS_BSW_00360]AUTOSAR Basic Software Modules callback functions are allowed to have parameters[SWS_Nm_00234] [SWS_Nm_00272][SRS_BSW_00361]All mappings of not standardized keywords of compiler specific scope shall be placed and organized in a compiler specific type and keyword header[SWS_Nm_00233] [SWS_Nm_00233] [SWS_Nm_00363][SRS_BSW_00369]All AUTOSAR Basic Software Modules shall not return[SWS_Nm_00233] [SWS_Nm_00233] [SWS_Nm_00233]		objects	
and compiler specific scope shall be placed and organized in a single type header[SWS_Nm_00124][SRS_BSW_00357]For success/failure of an API call a standard return type shall be defined[SWS_Nm_00124][SRS_BSW_00358]The return type of init() functions implemented by AUTOSAR Basic Software Modules shall be void[SWS_Nm_00112] [SWS_Nm_00114][SRS_BSW_00359]All AUTOSAR Basic Software Modules callback functions implemented by AUTOSAR Basic Software Modules callback functions implemented by AUTOSAR Basic Software Modules callback functions[SWS_Nm_00112] [SWS_Nm_00156] [SWS_Nm_00154] [SWS_Nm_00156] [SWS_Nm_00154] [SWS_Nm_00230] [SWS_Nm_00192] [SWS_Nm_00230] [SWS_Nm_00241] [SWS_Nm_00250] [SWS_Nm_00254] [SWS_Nm_00272][SRS_BSW_00360]AUTOSAR Basic Software Modules callback functions are allowed to have parameters[SWS_Nm_00254] [SWS_Nm_00272][SRS_BSW_00361]All mappings of not standardized keywords of compiler specific type and keyword header[SWS_Nm_00233][SRS_BSW_00369]All AUTOSAR Basic Software Modules shall not return[SWS_Nm_00233][SRS_BSW_00369]All AUTOSAR Basic software Modules shall not return[SWS_Nm_00233]	[SRS_BSW_00353]	All integer type	[SWS_Nm_00124]
scope shall be placed and organized in a single type headerScope shall be placed and organized in a single type header[SRS_BSW_00357]For success/failure of an API call a standard return type shall be defined[SWS_Nm_00124] (SWS_Nm_00030][SRS_BSW_00358]The return type of init() functions implemented by AUTOSAR Basic Software Modules shall be void[SWS_Nm_00112] [SWS_Nm_00114] (SWS_Nm_00154] [SWS_Nm_00156] (SWS_Nm_00154] [SWS_Nm_00156] (SWS_Nm_00159] [SWS_Nm_00156] (SWS_Nm_00159] [SWS_Nm_001230] (SWS_Nm_00159] [SWS_Nm_00230] (SWS_Nm_00159] [SWS_Nm_00230] (SWS_Nm_00234] [SWS_Nm_002230] (SWS_Nm_00234] [SWS_Nm_00272][SRS_BSW_00360]AUTOSAR Basic Software Modules callback functions are allowed to have parameters[SWS_Nm_00234] [SWS_Nm_00272][SRS_BSW_00361]All mappings of not standardized keywords of compiler specific scope shall be placed and organized in a compiler specific type and keyword header[SWS_Nm_00233] (SWS_Nm_00233] (SWS_Nm_00233] (SWS_Nm_00233]		definitions of target	
and organized in a single type header[SRS_BSW_00357]For success/failure of an API call a standard return type shall be defined[SWS_Nm_00124][SRS_BSW_00358]The return type of init() functions implemented by AUTOSAR Basic Software Modules shall be void[SWS_Nm_00030][SRS_BSW_00359]All AUTOSAR Basic Software Modules shall be void[SWS_Nm_00112] [SWS_Nm_00114] [SWS_Nm_00156] [SWS_Nm_00159] [SWS_Nm_00162] [SWS_Nm_00159] [SWS_Nm_00162] [SWS_Nm_00159] [SWS_Nm_00162] [SWS_Nm_00193] [SWS_Nm_00162] [SWS_Nm_00194] [SWS_Nm_00230] [SWS_Nm_00234] [SWS_Nm_00220] [SWS_Nm_00234] [SWS_Nm_00220] [SWS_Nm_00234] [SWS_Nm_00272][SRS_BSW_00360]AUTOSAR Basic Software Modules callback functions are allowed to have parameters[SWS_Nm_00234] [SWS_Nm_00272][SRS_BSW_00361]All mappings of not standardized keywords of compiler specific scope shall be placed and organized in a compiler specific type and keyword header[SWS_Nm_00233][SRS_BSW_00369]All AUTOSAR Basic Software Modules shall not return[SWS_Nm_00233]		and compiler specific	
single type header[SRS_BSW_00357]For success/failure of an API call a standard return type shall be defined[SWS_Nm_00124] an API call a standard[SRS_BSW_00358]The return type of init() functions implemented by AUTOSAR Basic Software Modules callback functions shall be void[SWS_Nm_00030] init() Software Modules (SWS_Nm_00112] [SWS_Nm_00114] [SWS_Nm_00154] [SWS_Nm_00156] [SWS_Nm_00152] [SWS_Nm_00156] [SWS_Nm_00154] [SWS_Nm_00162] [SWS_Nm_00154] [SWS_Nm_00162] [SWS_Nm_00132] [SWS_Nm_00120] [SWS_Nm_00134] [SWS_Nm_00230] [SWS_Nm_00234] [SWS_Nm_00230] [SWS_Nm_00234] [SWS_Nm_00250] [SWS_Nm_00234] [SWS_Nm_00272][SRS_BSW_00360]AUTOSAR Basic Software Modules callback functions are allowed to have parameters[SWS_Nm_00234] [SWS_Nm_00272][SRS_BSW_00361]All mappings of not standardized keywords of compiler specific scope shall be placed and organized in a compiler specific type and keyword header[SWS_Nm_00233] [SWS_Nm_00233][SRS_BSW_00369]All AUTOSAR Basic Software Modules shall not return[SWS_Nm_00233] [SWS_Nm_00233]		scope shall be placed	
[SRS_BSW_00357]For success/failure of an API call a standard return type shall be defined[SWS_Nm_00124][SRS_BSW_00358]The return type of init() functions implemented by AUTOSAR Basic Software Modules shall be void[SWS_Nm_00121] [SWS_Nm_00114] [SWS_Nm_00112] [SWS_Nm_00114][SRS_BSW_00359]All AUTOSAR Basic Software Modules callback functions shall avoid return types other than void if possible[SWS_Nm_00123] [SWS_Nm_00156] [SWS_Nm_00159] [SWS_Nm_00123] [SWS_Nm_00124] [SWS_Nm_00230] [SWS_Nm_00234] [SWS_Nm_00230] [SWS_Nm_00234] [SWS_Nm_00272][SRS_BSW_00360]AUTOSAR Basic Software Modules callback functions are allowed to have parameters[SWS_Nm_00234] [SWS_Nm_00272][SRS_BSW_00361]AUTOSAR Basic Software Modules callback functions are allowed to have parameters[SWS_Nm_00299][SRS_BSW_00361]All mappings of not standardized keywords of compiler specific scope shall be placed and organized in a compiler specific type and keyword header[SWS_Nm_00233] [SWS_Nm_00233][SRS_BSW_00369]All AUTOSAR Basic shall not return[SWS_Nm_00233] [SWS_Nm_00233]		and organized in a	
an API call a standard return type shall be definedStandard return type shall be defined[SRS_BSW_00358]The return type of init() functions implemented by AUTOSAR Basic Software Modules shall be void[SWS_Nm_00030][SRS_BSW_00359]All AUTOSAR Basic Software Modules callback functions shall avoid return types other than void if possible[SWS_Nm_00112] [SWS_Nm_00114] [SWS_Nm_00156] [SWS_Nm_00154] [SWS_Nm_00156] [SWS_Nm_00192] [SWS_Nm_00156] [SWS_Nm_00192] [SWS_Nm_00162] [SWS_Nm_00192] [SWS_Nm_00230] [SWS_Nm_00234] [SWS_Nm_00230] [SWS_Nm_00234] [SWS_Nm_00250] [SWS_Nm_00254] [SWS_Nm_00272][SRS_BSW_00360]AUTOSAR Basic Software Modules callback functions are allowed to have parameters[SWS_Nm_00299][SRS_BSW_00361]All mappings of not standardized keywords of compiler specific scope shall be placed and organized in a compiler specific type and keyword header[SWS_Nm_00233][SRS_BSW_00369]All AUTOSAR Basic Software Modules shall not return[SWS_Nm_00233]			
return type shall be defined[SWS_Nm_00030][SRS_BSW_00358]The return type of init() functions implemented by AUTOSAR Basic Software Modules shall be void[SWS_Nm_00130][SRS_BSW_00359]All AUTOSAR Basic Software Modules callback functions shall avoid return types other than void if possible[SWS_Nm_00154] [SWS_Nm_00162] [SWS_Nm_00192] [SWS_Nm_00162] [SWS_Nm_00193] [SWS_Nm_00230] [SWS_Nm_00234] [SWS_Nm_00230] [SWS_Nm_00234] [SWS_Nm_00230] [SWS_Nm_00234] [SWS_Nm_00250] [SWS_Nm_00254] [SWS_Nm_00272][SRS_BSW_00360]AUTOSAR Basic Software Modules callback functions are allowed to have parameters[SWS_Nm_00399][SRS_BSW_00361]All mappings of not standardized keywords of compiler specific scope shall be placed and organized in a compiler specific type and keyword header[SWS_Nm_00233] [SWS_Nm_00233][SRS_BSW_00369]All AUTOSAR Basic Software Modules shall not return[SWS_Nm_00393][SRS_BSW_00369]All AUTOSAR Basic shall not return	[SRS_BSW_00357]		[SWS_Nm_00124]
defined[SRS_BSW_00358]The return type of init() functions implemented by AUTOSAR Basic Software Modules shall be void[SWS_Nm_00030][SRS_BSW_00359]All AUTOSAR Basic Software Modules callback functions shall avoid return types other than void if possible[SWS_Nm_00112] [SWS_Nm_00156] [SWS_Nm_00159] [SWS_Nm_00162] [SWS_Nm_00192] [SWS_Nm_00193] [SWS_Nm_00230] [SWS_Nm_00224] [SWS_Nm_00230] [SWS_Nm_002254] [SWS_Nm_002272][SRS_BSW_00360]AUTOSAR Basic Software Modules callback functions are allowed to have parameters[SWS_Nm_00254] [SWS_Nm_00272][SRS_BSW_00361]All mappings of not standardized keywords of compiler specific scope shall be placed and organized in a compiler specific type and keyword header[SWS_Nm_00233][SRS_BSW_00369]All AUTOSAR Basic Software Modules shall not return[SWS_Nm_00233][SRS_BSW_00369]All AUTOSAR Basic shall not return[SWS_Nm_00233]			
[SRS_BSW_00358]The return type of init() functions implemented by AUTOSAR Basic Software Modules shall be void[SWS_Nm_00030][SRS_BSW_00359]All AUTOSAR Basic Software Modules callback functions shall avoid return types other than void if possible[SWS_Nm_00154] [SWS_Nm_00162] [SWS_Nm_00192] [SWS_Nm_00130][SRS_BSW_00360]AUTOSAR Basic Software Modules callback functions atla void return types other than void if possible[SWS_Nm_00194] [SWS_Nm_00230] [SWS_Nm_00234] [SWS_Nm_00230] [SWS_Nm_00234] [SWS_Nm_00250] [SWS_Nm_00254] [SWS_Nm_00272][SRS_BSW_00360]AUTOSAR Basic Software Modules callback functions are allowed to have parameters[SWS_Nm_00399][SRS_BSW_00361]All mappings of not standardized keywords of compiler specific scope shall be placed and organized in a compiler specific type and keyword header[SWS_Nm_00233] [SWS_Nm_00233][SRS_BSW_00369]All AUTOSAR Basic Software Modules shall not return[SWS_Nm_00233] [SWS_Nm_00233]			
init() functions implemented by AUTOSAR Basic Software Modules shall be voidSWS_Nm_00112] [SWS_Nm_00114] [SWS_Nm_00154] [SWS_Nm_00156] [SWS_Nm_00159] [SWS_Nm_00162] [SWS_Nm_00194] [SWS_Nm_00162] [SWS_Nm_00194] [SWS_Nm_00230] [SWS_Nm_00230] [SWS_Nm_00250] [SWS_Nm_00254] [SWS_Nm_00272][SRS_BSW_00360]AUTOSAR Basic Software Modules callback functions are allowed to have parameters[SWS_Nm_00194] [SWS_Nm_00272][SRS_BSW_00361]All mappings of not standardized keywords of compiler specific scope shall be placed and organized in a compiler specific type and keyword header[SWS_Nm_00233] [SWS_Nm_00233][SRS_BSW_00369]All AUTOSAR Basic Software Modules shall not return[SWS_Nm_00299][SRS_BSW_00369]All Mappings of not standardized keywords header[SWS_Nm_00293][SRS_BSW_00369]All AUTOSAR Basic Software Modules shall not return[SWS_Nm_00233]			
implemented by AUTOSAR Basic Software Modules shall be voidSoftware Modules shall be void[SRS_BSW_00359]All AUTOSAR Basic Software Modules callback functions shall avoid return types other than void if possible[SWS_Nm_00154] [SWS_Nm_00156] [SWS_Nm_00159] [SWS_Nm_00162] [SWS_Nm_00192] [SWS_Nm_00193] [SWS_Nm_00230] [SWS_Nm_00234] [SWS_Nm_00230] [SWS_Nm_00234] [SWS_Nm_00272][SRS_BSW_00360]AUTOSAR Basic Software Modules callback functions are allowed to have parameters[SWS_Nm_00254] [SWS_Nm_00272][SRS_BSW_00361]All mappings of not standardized keywords of compiler specific scope shall be placed and organized in a compiler specific type and keyword header[SWS_Nm_00233] [SWS_Nm_00233][SRS_BSW_00369]All AUTOSAR Basic Software Modules shall not return[SWS_Nm_00999]	[SRS_BSW_00358]		[SWS_Nm_00030]
AUTOSAR Basic Software Modules shall be voidSoftware Modules shall be void[SRS_BSW_00359]All AUTOSAR Basic Software Modules callback functions shall avoid return types other than void if possible[SWS_Nm_00154] [SWS_Nm_00156] [SWS_Nm_00159] [SWS_Nm_00162] [SWS_Nm_00192] [SWS_Nm_00193] [SWS_Nm_00194] [SWS_Nm_00230] [SWS_Nm_00234] [SWS_Nm_00230] [SWS_Nm_00254] [SWS_Nm_00250] [SWS_Nm_00254] [SWS_Nm_00272][SRS_BSW_00360]AUTOSAR Basic Software Modules callback functions are allowed to have parameters[SWS_Nm_00999][SRS_BSW_00361]All mappings of not standardized keywords of compiler specific scope shall be placed and organized in a compiler specific type and keyword header[SWS_Nm_00233] [SWS_Nm_00233][SRS_BSW_00369]All AUTOSAR Basic Software Modules shall not return[SWS_Nm_00233] [SWS_Nm_00233]			
Software Modules shall be voidSoftware Modules shall be void[SRS_BSW_00359]All AUTOSAR Basic Software Modules callback functions shall avoid return types other than void if possible[SWS_Nm_00154] [SWS_Nm_00162] [SWS_Nm_00192] [SWS_Nm_00193] [SWS_Nm_00194] [SWS_Nm_00230] [SWS_Nm_00234] [SWS_Nm_002250] [SWS_Nm_00254] [SWS_Nm_00272][SRS_BSW_00360]AUTOSAR Basic Software Modules callback functions are allowed to have parameters[SWS_Nm_00999][SRS_BSW_00361]All mappings of not standardized keywords of compiler specific scope shall be placed and organized in a compiler specific type and keyword header[SWS_Nm_00233][SRS_BSW_00369]All AUTOSAR Basic Software Modules shall not return[SWS_Nm_00233]			
shall be void[SRS_BSW_00359]All AUTOSAR Basic Software Modules callback functions shall avoid return types other than void if possible[SWS_Nm_00154] [SWS_Nm_00162] [SWS_Nm_00129] [SWS_Nm_00193] [SWS_Nm_00194] [SWS_Nm_00230] [SWS_Nm_00224] [SWS_Nm_002260] [SWS_Nm_00224] [SWS_Nm_00272][SRS_BSW_00360]AUTOSAR Basic Software Modules callback functions are allowed to have parameters[SWS_Nm_00999][SRS_BSW_00361]All mappings of not standardized keywords of compiler specific scope shall be placed and organized in a compiler specific type and keyword header[SWS_Nm_00233] [SWS_Nm_00399][SRS_BSW_00369]All AUTOSAR Basic Software Modules callback functions are allowed to have parameters[SWS_Nm_00399][SRS_BSW_00361]All mappings of not standardized keywords of compiler specific scope shall be placed and organized in a compiler specific software Modules shall not return[SWS_Nm_00233] [SWS_Nm_00233]			
[SRS_BSW_00359]All AUTOSAR Basic Software Modules callback functions shall avoid return types other than void if possible[SWS_Nm_00112] [SWS_Nm_00114] [SWS_Nm_00156] [SWS_Nm_00159] [SWS_Nm_00162] [SWS_Nm_00192] [SWS_Nm_00193] [SWS_Nm_00230] [SWS_Nm_00234] [SWS_Nm_00230] [SWS_Nm_00254] [SWS_Nm_00272][SRS_BSW_00360]AUTOSAR Basic Software Modules callback functions are allowed to have parameters[SWS_Nm_00254] [SWS_Nm_00272][SRS_BSW_00361]All mappings of not standardized keywords of compiler specific scope shall be placed and organized in a compiler specific type and keyword header[SWS_Nm_00233][SRS_BSW_00369]All AUTOSAR Basic Software Modules shall not return[SWS_Nm_00233]			
Software Modules callback functions shall avoid return types other than void if possible[SWS_Nm_00154] [SWS_Nm_00156] [SWS_Nm_00192] [SWS_Nm_00162] [SWS_Nm_00194] [SWS_Nm_00230] [SWS_Nm_00234] [SWS_Nm_00230] [SWS_Nm_00254] [SWS_Nm_00250] [SWS_Nm_00254] [SWS_Nm_00272][SRS_BSW_00360]AUTOSAR Basic Software Modules callback functions are allowed to have parameters[SWS_Nm_00254] [SWS_Nm_00272][SRS_BSW_00361]All mappings of not standardized keywords of compiler specific type and keyword header[SWS_Nm_00999][SRS_BSW_00369]All AUTOSAR Basic Software Modules callback functions are allowed to have parameters[SWS_Nm_00999][SRS_BSW_00369]All AUTOSAR Basic Software Modules shall not return[SWS_Nm_00233]			
callback functions shall avoid return types other than void if possible[SWS_Nm_00159] [SWS_Nm_00162] [SWS_Nm_00193] [SWS_Nm_00194] [SWS_Nm_00230] [SWS_Nm_00234] [SWS_Nm_00230] [SWS_Nm_00224] [SWS_Nm_00250] [SWS_Nm_00254] [SWS_Nm_00272][SRS_BSW_00360]AUTOSAR Basic Software Modules callback functions are allowed to have parameters[SWS_Nm_00999][SRS_BSW_00361]All mappings of not standardized keywords of compiler specific scope shall be placed and organized in a compiler specific type and keyword header[SWS_Nm_00999][SRS_BSW_00369]All AUTOSAR Basic Software Modules shall not return[SWS_Nm_00233]	[SRS_BSW_00359]		
shall avoid return types other than void if possible[SWS_Nm_00192] [SWS_Nm_00193] [SWS_Nm_00230] [SWS_Nm_00234] [SWS_Nm_00230] [SWS_Nm_00224] [SWS_Nm_00250] [SWS_Nm_00254] [SWS_Nm_00272][SRS_BSW_00360]AUTOSAR Basic Software Modules callback functions are allowed to have parameters[SWS_Nm_00999][SRS_BSW_00361]All mappings of not standardized keywords of compiler specific scope shall be placed and organized in a compiler specific type and keyword header[SWS_Nm_00999][SRS_BSW_00369]All AUTOSAR Basic Software Modules shall not return[SWS_Nm_00233]			
types other than void if possible[SWS_Nm_00194] [SWS_Nm_00230] [SWS_Nm_00234] [SWS_Nm_00250] [SWS_Nm_00254] [SWS_Nm_00272][SRS_BSW_00360]AUTOSAR Basic Software Modules callback functions are allowed to have parameters[SWS_Nm_00999][SRS_BSW_00361]All mappings of not standardized keywords of compiler specific scope shall be placed and organized in a compiler specific type and keyword header[SWS_Nm_00999][SRS_BSW_00369]All AUTOSAR Basic Software Modules shall not return[SWS_Nm_00999]			
possible[SWS_Nm_00234] [SWS_Nm_00250] [SWS_Nm_00254] [SWS_Nm_00272][SRS_BSW_00360]AUTOSAR Basic Software Modules callback functions are allowed to have parameters[SWS_Nm_00999][SRS_BSW_00361]All mappings of not standardized keywords of compiler specific scope shall be placed and organized in a compiler specific type and keyword header[SWS_Nm_00999][SRS_BSW_00369]All AUTOSAR Basic Software Modules shall not return[SWS_Nm_00233]			
[SRS_BSW_00360]AUTOSAR Basic Software Modules callback functions are allowed to have parameters[SWS_Nm_00999][SRS_BSW_00361]All mappings of not standardized keywords of compiler specific scope shall be placed and organized in a compiler specific type and keyword header[SWS_Nm_00999][SRS_BSW_00369]All AUTOSAR Basic Software Modules shall not return[SWS_Nm_00999]		1	
[SRS_BSW_00360]       AUTOSAR Basic Software Modules callback functions are allowed to have parameters       [SWS_Nm_00999]         [SRS_BSW_00361]       All mappings of not standardized keywords of compiler specific scope shall be placed and organized in a compiler specific type and keyword header       [SWS_Nm_00999]         [SRS_BSW_00369]       All AUTOSAR Basic Software Modules shall not return       [SWS_Nm_00233]		possible	
Software Modules       Callback functions are allowed to have parameters         [SRS_BSW_00361]       All mappings of not standardized keywords of compiler specific scope shall be placed and organized in a compiler specific type and keyword header       [SWS_Nm_00999]         [SRS_BSW_00369]       All AUTOSAR Basic Software Modules shall not return       [SWS_Nm_00233]			
callback functions are allowed to have parametersSWS_Nm_00999][SRS_BSW_00361]All mappings of not standardized keywords of compiler specific scope shall be placed and organized in a compiler specific type and keyword header[SWS_Nm_00999][SRS_BSW_00369]All AUTOSAR Basic Software Modules shall not return[SWS_Nm_00233]	[585_85W_00360]		[2vv2_vw_00aaa]
allowed to have parametersSecond Standardized keywords of compiler specific scope shall be placed and organized in a compiler specific type and keyword 			
parameters[SRS_BSW_00361]All mappings of not standardized keywords of compiler specific scope shall be placed and organized in a compiler specific type and keyword header[SWS_Nm_00999][SRS_BSW_00369]All AUTOSAR Basic Software Modules shall not return[SWS_Nm_00233]			
[SRS_BSW_00361]       All mappings of not standardized keywords of compiler specific scope shall be placed and organized in a compiler specific type and keyword header       [SWS_Nm_00999]         [SRS_BSW_00369]       All AUTOSAR Basic Software Modules shall not return       [SWS_Nm_00233]			
standardized       standardized         keywords of compiler       specific scope shall be         placed and organized       in a compiler specific         in a compiler specific       type and keyword         header       Image: Signal state st	ISBS BSW 003611		[SWS_Nm_00999]
keywords of compiler         specific scope shall be         placed and organized         in a compiler specific         type and keyword         header         [SRS_BSW_00369]         All AUTOSAR Basic         Software Modules         shall not return			
specific scope shall be placed and organized in a compiler specific type and keyword header       specific scope shall be placed and organized in a compiler specific type and keyword header         [SRS_BSW_00369]       All AUTOSAR Basic Software Modules shall not return       [SWS_Nm_00233]			
placed and organized         in a compiler specific         type and keyword         header         [SRS_BSW_00369]         All AUTOSAR Basic         Software Modules         shall not return			
in a compiler specific type and keyword header         [SRS_BSW_00369]       All AUTOSAR Basic Software Modules shall not return			
type and keyword         header         [SRS_BSW_00369]         All AUTOSAR Basic         Software Modules         shall not return			
ineader     ineader       [SRS_BSW_00369]     All AUTOSAR Basic Software Modules shall not return     [SWS_Nm_00233]			
[SRS_BSW_00369]         All AUTOSAR Basic         [SWS_Nm_00233]           Software Modules         shall not return			
Software Modules shall not return	[SRS BSW 003691		[SWS Nm 00233]
shall not return			· · · · · · · · ·
specific development		specific development	
error codes via the			
API			



Requirement	Description	Satisfied by
[SRS_BSW_00371]	The passing of	[SWS_Nm_00999]
	function pointers as	
	API parameter is	
	forbidden for all	
	AUTOSAR Basic	
	Software Modules	
[SRS_BSW_00373]	The main processing	[SWS_Nm_00020]
	function of each	
	AUTOSAR Basic	
	Software Module shall	
	be named according	
	the defined convention	
[SRS_BSW_00374]	All Basic Software	[SWS_Nm_00999]
	Modules shall provide	
	a readable module	
	vendor identification	
[SRS_BSW_00375]	Basic Software	[SWS_Nm_00999]
	Modules shall report	
	wake-up reasons A Basic Software	[SWS Nm 00999]
[SRS_BSW_00377]		[2442]1400[009993]
	Module can return a module specific types	
[SRS_BSW_00378]	AUTOSAR shall	[SWS_Nm_00999]
	provide a boolean	[2442_1411_00999]
	type	
[SRS_BSW_00379]	All software modules	[SWS_Nm_00999]
[010_0079]	shall provide a module	[5W5_Min_00995]
	identifier in the header	
	file and in the module	
	XML description file.	
[SRS_BSW_00380]	Configuration	[SWS_Nm_00999]
· · · _ · · · · · · · · · · · · · · · ·	parameters being	
	stored in memory	
	shall be placed into	
	separate c-files	
[SRS_BSW_00381]	No description	[SWS_Nm_00124]
[SRS_BSW_00383]	The Basic Software	[SWS_Nm_00999]
	Module specifications	
	shall specify which	
	other configuration	
	files from other	
	modules they use at	
	least in the description	
[SRS_BSW_00384]	The Basic Software	[SWS_Nm_00124] [SWS_Nm_00243]
	Module specifications	
	shall specify at least in	
	the description which	
	other modules they require	
		[SW/S_Nm_00232]
[SRS_BSW_00385]	List possible error notifications	[SWS_Nm_00232]
	nouncations	



Requirement	Description	Satisfied by
[SRS_BSW_00386]	The BSW shall specify the configuration for detecting an error	[SWS_Nm_00232] [SWS_Nm_00233]
[SRS_BSW_00388]	Containers shall be used to group configuration parameters that are defined for the same object	[SWS_Nm_00999]
[SRS_BSW_00389]	Containers shall have names	[SWS_Nm_00999]
[SRS_BSW_00390]	Parameter content shall be unique within the module	[SWS_Nm_00999]
[SRS_BSW_00392]	Parameters shall have a type	[SWS_Nm_00999]
[SRS_BSW_00393]	Parameters shall have a range	[SWS_Nm_00999]
[SRS_BSW_00394]	The Basic Software Module specifications shall specify the scope of the configuration parameters	[SWS_Nm_00999]
[SRS_BSW_00395]	The Basic Software Module specifications shall list all configuration parameter dependencies	[SWS_Nm_00999]
[SRS_BSW_00396]	The Basic Software Module specifications shall specify the supported configuration classes for changing values and multiplicities for each parameter/ container	[SWS_Nm_00999]
[SRS_BSW_00397]	The configuration parameters in pre-compile time are fixed before compilation starts	[SWS_Nm_00999]
[SRS_BSW_00398]	The link-time configuration is achieved on object code basis in the stage after compiling and before linking	[SWS_Nm_00999]



Requirement	Description	Satisfied by
[SRS_BSW_00399]	Parameter-sets shall	[SWS_Nm_00999]
	be located in a	
	separate segment and	
	shall be loaded after	
	the code	
[SRS_BSW_00400]	Parameter shall be	[SWS_Nm_00999]
	selected from multiple	
	sets of parameters	
	after code has been loaded and started	
[SRS_BSW_00401]	Documentation of	[SWS_Nm_00999]
	multiple instances of configuration	
	parameters shall be	
	available	
[SRS BSW 00402]	Each module shall	[SWS_Nm_00999]
[	provide version	[
	information	
[SRS_BSW_00403]	The Basic Software	[SWS_Nm_00999]
• •	Module specifications	
	shall specify for each	
	parameter/container	
	whether it supports	
	different values or	
	multiplicity in different	
	configuration sets	
[SRS_BSW_00404]	BSW Modules shall	[SWS_Nm_00999]
	support post-build	
	configuration	
[SRS_BSW_00405]	BSW Modules shall support multiple	[SWS_Nm_00030]
	configuration sets	
[SRS BSW 00406]	A static status variable	[SWS_Nm_00999]
	denoting if a BSW	[3W3_NIII_00999]
	module is initialized	
	shall be initialized with	
	value 0 before any	
	APIs of the BSW	
	module is called	
[SRS_BSW_00407]	Each BSW module	[SWS_Nm_00044]
	shall provide a	
	function to read out	
	the version	
	information of a	
	dedicated module	
	implementation	
[SRS_BSW_00408]	All AUTOSAR Basic	[SWS_Nm_00999]
	Software Modules	
	configuration	
	parameters shall be named according to a	
	specific naming rule	
	pecinic naming rule	



Requirement	Description	Satisfied by
[SRS_BSW_00409]	All production code error ID symbols are defined by the Dem module and shall be retrieved by the other BSW modules from Dem configuration	[SWS_Nm_00999]
[SRS_BSW_00410]	Compiler switches shall have defined values	[SWS_Nm_00999]
[SRS_BSW_00411]	All AUTOSAR Basic Software Modules shall apply a naming rule for enabling/ disabling the existence of the API	[SWS_Nm_00999]
[SRS_BSW_00412]	No description	[SWS_Nm_00124]
[SRS_BSW_00413]	An index-based accessing of the instances of BSW modules shall be done	[SWS_Nm_00999]
[SRS_BSW_00414]	Init functions shall have a pointer to a configuration structure as single parameter	[SWS_Nm_00030] [SWS_Nm_00282] [SWS_Nm_00283]
[SRS_BSW_00415]	Interfaces which are provided exclusively for one module shall be separated into a dedicated header file	[SWS_Nm_00999]
[SRS_BSW_00416]	The sequence of modules to be initialized shall be configurable	[SWS_Nm_00127] [SWS_Nm_00128] [SWS_Nm_00129] [SWS_Nm_00131] [SWS_Nm_00133] [SWS_Nm_00135] [SWS_Nm_00137] [SWS_Nm_00139] [SWS_Nm_00141] [SWS_Nm_00143] [SWS_Nm_00145] [SWS_Nm_00147] [SWS_Nm_00149] [SWS_Nm_00151] [SWS_Nm_00999]
[SRS_BSW_00417]	Software which is not part of the SW-C shall report error events only after the DEM is fully operational.	[SWS_Nm_00999]
[SRS_BSW_00419]	If a pre-compile time configuration parameter is implemented as "const" it should be placed into a separate c-file	[SWS_Nm_00247]



Requirement	Description	Satisfied by
[SRS_BSW_00422]	Pre-de-bouncing of error status information is done within the DEM	[SWS_Nm_00999]
[SRS_BSW_00423]	BSW modules with AUTOSAR interfaces shall be describable with the means of the SW-C Template	[SWS_Nm_00999]
[SRS_BSW_00424]	BSW module main processing functions shall not be allowed to enter a wait state	[SWS_Nm_00118] [SWS_Nm_00999]
[SRS_BSW_00425]	The BSW module description template shall provide means to model the defined trigger conditions of schedulable objects	[SWS_Nm_00118]
[SRS_BSW_00426]	BSW Modules shall ensure data consistency of data which is shared between BSW modules	[SWS_Nm_00999]
[SRS_BSW_00427]	ISR functions shall be defined and documented in the BSW module description template	[SWS_Nm_00999]
[SRS_BSW_00428]	A BSW module shall state if its main processing function(s) has to be executed in a specific order or sequence	[SWS_Nm_00999]
[SRS_BSW_00429]	Access to OS is restricted	[SWS_Nm_00999]
[SRS_BSW_00432]	Modules should have separate main processing functions for read/receive and write/transmit data path	[SWS_Nm_00999]
[SRS_BSW_00433]	Main processing functions are only allowed to be called from task bodies provided by the BSW Scheduler	[SWS_Nm_00999]



Requirement	Description	Satisfied by
[SRS_BSW_00437]	Memory mapping shall provide the possibility to define RAM segments which are not to be initialized during startup	[SWS_Nm_00999]
[SRS_BSW_00438]	Configuration data shall be defined in a structure	[SWS_Nm_00999]
[SRS_BSW_00439]	Enable BSW modules to handle interrupts	[SWS_Nm_00999]
[SRS_BSW_00440]	The callback function invocation by the BSW module shall follow the signature provided by RTE to invoke servers via Rte_Call API	[SWS_Nm_00999]
[SRS_BSW_00441]	Naming convention for type, macro and function	[SWS_Nm_00999]
[SRS_BSW_00447]	Standardizing Include file structure of BSW Modules Implementing Autosar Service	[SWS_Nm_00999]
[SRS_BSW_00448]	Module SWS shall not contain requirements from Other Modules	[SWS_Nm_00999]
[SRS_BSW_00449]	BSW Service APIs used by Autosar Application Software shall return a Std_ ReturnType	[SWS_Nm_00999]
[SRS_BSW_00450]	A Main function of a un-initialized module shall return immediately	[SWS_Nm_00121]
[SRS_BSW_00451]	Hardware registers shall be protected if concurrent access to these registers occur	[SWS_Nm_00999]
[SRS_BSW_00452]	Classification of runtime errors	[SWS_Nm_00999]
[SRS_BSW_00453]	BSW Modules shall be harmonized	[SWS_Nm_00999]
[SRS_BSW_00454]	An alternative interface without a parameter of category DATA_REFERENCE shall be available.	[SWS_Nm_00999]



Requirement	Description	Satisfied by
[SRS_BSW_00456]	A Header file shall be	[SWS_Nm_00999]
	defined in order to harmonize BSW	
	Modules	
[SRS_BSW_00457]	Callback functions of	[SWS_Nm_00999]
· ·	Application software	
	components shall be	
	invoked by the Basis SW	
[SRS_BSW_00458]	Classification of	[SWS_Nm_00999]
	production errors	
[SRS_BSW_00459]	It shall be possible to	[SWS_Nm_00484] [SWS_Nm_00485]
	concurrently execute a	[SWS_Nm_00486] [SWS_Nm_00999]
	service offered by a BSW module in	
	different partitions	
[SRS_BSW_00460]	Reentrancy Levels	[SWS_Nm_00999]
[SRS_BSW_00461]	Modules called by	[SWS_Nm_00999]
	generic modules shall satisfy all interfaces	
	requested by the	
	generic module	
[SRS_BSW_00462]	All Standardized	[SWS_Nm_00999]
	Autosar Interfaces	
	shall have unique requirement Id /	
	number	
[SRS_BSW_00463]	Naming convention of	[SWS_Nm_00999]
	callout prototypes	
[SRS_BSW_00464]	File names shall be considered case	[SWS_Nm_00999]
	sensitive regardless of	
	the filesystem in which	
	they are used	
[SRS_BSW_00465]	It shall not be allowed to name any two files	[SWS_Nm_00999]
	so that they only differ	
	by the cases of their	
	letters	
[SRS_BSW_00466]	Classification of extended production	[SWS_Nm_00999]
	errors	
[SRS_BSW_00467]	The init / deinit	[SWS_Nm_00999]
	services shall only be	
	called by BswM or EcuM	
[SRS_BSW_00469]	Fault detection and	[SWS_Nm_00999]
- <b></b>	healing of production	·
	errors and extended	
[SRS_BSW_00470]	production errors Execution frequency	[SWS_Nm_00999]
	of production error	[0440_1411_00999]
	detection	



Requirement	Description	Satisfied by
[SRS_BSW_00471]	Do not cause dead-locks on detection of production errors - the ability to heal from previously detected production errors	[SWS_Nm_00999]
[SRS_BSW_00472]	Avoid detection of two production errors with the same root cause.	[SWS_Nm_00999]
[SRS_BSW_00473]	Classification of transient faults	[SWS_Nm_00999]
[SRS_BSW_00477]	The functional interfaces of AUTOSAR BSW modules shall be specified in C90	[SWS_Nm_00999]
[SRS_BSW_00478]	Timing limits of main functions	[SWS_Nm_00292]
[SRS_BSW_00479]	Interfaces for handling request from external devices	[SWS_Nm_00999]
[SRS_BSW_00480]	NullPointer Errors shall follow a naming rule	[SWS_Nm_00999]
[SRS_BSW_00481]	Invalid configuration set selection errors shall follow a naming rule	[SWS_Nm_00999]
[SRS_BSW_00482]	Get Version Informationfunction shall follow a naming rule	[SWS_Nm_00044]
[SRS_Nm_00043]	NM shall not prohibit bus traffic with NM not being initialized	[SWS_Nm_00999]
[SRS_Nm_00044]	The NM shall be applicable to different types of communication systems which are in the scope of Autosar and support a bus sleep mode.	[SWS_Nm_00051] [SWS_Nm_00172] [SWS_Nm_00274] [SWS_Nm_00276]
[SRS_Nm_00045]	NM has to provide services to coordinate shutdown of NM-clusters independently of each other	[SWS_Nm_00167] [SWS_Nm_00168]



Requirement	Description	Satisfied by
[SRS_Nm_00046]	It shall be possible to trigger the startup of all Nodes at any Point in Time.	[SWS_Nm_00031] [SWS_Nm_00032]
[SRS_Nm_00047]	NM shall provide a service to request to keep the bus awake and a service to cancel this request.	[SWS_Nm_00032] [SWS_Nm_00034] [SWS_Nm_00171]
[SRS_Nm_00048]	NM shall put the communication controller into sleep mode if there is no bus communication	[SWS_Nm_00046]
[SRS_Nm_00050]	The NM shall provide the current state of NM	[SWS_Nm_00043] [SWS_Nm_00114] [SWS_Nm_00275]
[SRS_Nm_00051]	NM shall inform application when NM state changes occur.	[SWS_Nm_00031] [SWS_Nm_00032] [SWS_Nm_00046] [SWS_Nm_00156] [SWS_Nm_00158] [SWS_Nm_00159] [SWS_Nm_00161] [SWS_Nm_00162] [SWS_Nm_00163] [SWS_Nm_00249]
[SRS_Nm_00052]	The NM interface shall signal to the application that all other ECUs are ready to sleep.	[SWS_Nm_00192] [SWS_Nm_00999]
[SRS_Nm_00053]	NM on a node which is or become bus unavailable shall have a deterministic Behavior	[SWS_Nm_00999]
[SRS_Nm_00054]	There shall be a deterministic time from the point where all nodes agree to go to bus sleep to the point where bus is switched off.	[SWS_Nm_00999]
[SRS_Nm_00137]	NM shall perform communication system error handling for errors that have impact on the NM behavior.	[SWS_Nm_00999]
[SRS_Nm_00142]	NM shall guarantee an upper limit for the bus load generated by NM itself.	[SWS_Nm_00999]
[SRS_Nm_00143]	The bus load caused by NM shall be predictable.	[SWS_Nm_00999]



Requirement	Description	Satisfied by
[SRS_Nm_00144]	NM shall support communication clusters of up to 64 ECUs	[SWS_Nm_00999]
[SRS_Nm_00145]	On a properly configured node, NM shall tolerate a loss of a predefined number of NM messages	[SWS_Nm_00999]
[SRS_Nm_00146]	The NM shall tolerate a time jitter of NM messages in one or more ECUs	[SWS_Nm_00999]
[SRS_Nm_00147]	The NM algorithm shall be processor independent.	[SWS_Nm_00999]
[SRS_Nm_00148]	The specification and implementation shall be split-up into a communication system independent and communication system dependent parts	[SWS_Nm_00999]
[SRS_Nm_00149]	The timing of NM shall be configurable.	[SWS_Nm_00175] [SWS_Nm_00281] [SWS_Nm_00284]
[SRS_Nm_00150]	Specific functions of the Network Management shall be statically configurable at pre-compile time	[SWS_Nm_00055] [SWS_Nm_00130] [SWS_Nm_00132] [SWS_Nm_00134] [SWS_Nm_00136] [SWS_Nm_00138] [SWS_Nm_00140] [SWS_Nm_00150] [SWS_Nm_00164] [SWS_Nm_00165] [SWS_Nm_00166] [SWS_Nm_00241] [SWS_Nm_00251] [SWS_Nm_00255] [SWS_Nm_00273] [SWS_Nm_00277] [SWS_Nm_00278] [SWS_Nm_00279] [SWS_Nm_00288] [SWS_Nm_00287] [SWS_Nm_00288] [SWS_Nm_00289] [SWS_Nm_00290]
[SRS_Nm_00151]	The Network Management algorithm shall allow any node to integrate into an already running NM cluster	[SWS_Nm_00031]
[SRS_Nm_00153]	The Network Management shall optionally provide a possibility to detect present nodes	[SWS_Nm_00038] [SWS_Nm_00230]



Requirement	Description	Satisfied by
[SRS_Nm_00154]	The Network Management API shall be independent from the communication bus	[SWS_Nm_00006] [SWS_Nm_00012] [SWS_Nm_00276]
[SRS_Nm_02503]	The NM API shall optionally give the possibility to send user data	[SWS_Nm_00035] [SWS_Nm_00250] [SWS_Nm_00252] [SWS_Nm_00285]
[SRS_Nm_02504]	The NM API shall optionally give the possibility to get user data	[SWS_Nm_00036] [SWS_Nm_00291]
[SRS_Nm_02505]	The NM shall optionally set the local node identifier to the NM-message	[SWS_Nm_00039]
[SRS_Nm_02506]	The NM API shall give the possibility to read the source node identifier of the sender	[SWS_Nm_00037]
[SRS_Nm_02508]	Every node shall have associated with it a node identifier that is unique in the NM-cluster	[SWS_Nm_00040]
[SRS_Nm_02509]	The NM interface shall signal to the application that at least one other ECUs is not ready to sleep anymore.	[SWS_Nm_00193] [SWS_Nm_00999]
[SRS_Nm_02510]	For CAN NM it shall be optionally possible to immediately transmit the confirmation	[SWS_Nm_00999]
[SRS_Nm_02511]	It shall be possible to configure the Network Management of a node in Cluster Shutdown	[SWS_Nm_00168] [SWS_Nm_00228]
[SRS_Nm_02512]	The NM shall give the possibility to enable or disable the network management related communication configured for an active NM node	[SWS_Nm_00033] [SWS_Nm_00034]



Requirement	Description	Satisfied by
[SRS_Nm_02513]	NM shall provide	[SWS_Nm_00006] [SWS_Nm_00012]
	functionality which	[SWS_Nm_00031] [SWS_Nm_00032]
	enables upper layers	[SWS_Nm_00033] [SWS_Nm_00042]
	to control the sleep	[SWS_Nm_00154] [SWS_Nm_00155]
	mode.	
[SRS_Nm_02514]	It shall be possible to	[SWS_Nm_00001] [SWS_Nm_00002]
	group networks into	[SWS_Nm_00003] [SWS_Nm_00168]
	NM Coordination	[SWS_Nm_00173]
	Clusters	
[SRS_Nm_02515]	NM shall offer a	[SWS_Nm_00051] [SWS_Nm_00119]
	generic possibility to	[SWS_Nm_00166] [SWS_Nm_00276]
	run other NMs than	
	the AUTOSAR-NMs	
[SRS_Nm_02516]	All AUTOSAR NM	[SWS_Nm_00169] [SWS_Nm_00171]
	instances shall	[SWS_Nm_00174] [SWS_Nm_00175]
	support the NM	[SWS_Nm_00176] [SWS_Nm_00177]
	Coordinator	[SWS_Nm_00194][SWS_Nm_00284]
	functionality including	
	Bus synchronization on demand	
[ODC Nm 00517]		
[SRS_Nm_02517]	<bus>Nm shall support Partial</bus>	[SWS_Nm_00999]
	Networking on CAN,	
	FlexRay and Ethernet	
[SRS Nm 02518]	<pre> <bus>Nm shall be</bus></pre>	[SWS Nm 00999]
[363_1011_02310]	able to distinguish	[2442_1411_00999]
	between NM	
	Messages	
[SRS Nm 02519]	The NM Control Bit	[SWS Nm 00999]
[010_111_02010]	Vector shall contain a	
	PNI (Partial Network	
	Information) bit.	
[SRS Nm 02520]	<bus>Nm shall</bus>	[SWS Nm 00999]
[	evaluate the PNI bit in	[].
	the NM message	
[SRS Nm 02521]	<bus>Nm shall set</bus>	[SWS_Nm_00999]
· ·	the PNI bit for	· ·
	requesting Partial	
	Network functionality	
[SRS_Nm_02522]	<bus>Nm shall</bus>	[SWS_Nm_00999]
_	calculate the	- -
	combined partial	
	network request	
	status EIRA	
[SRS_Nm_02523]	<bus>Nm shall</bus>	[SWS_Nm_00999]
	calculate the status of	
	the external partial	
	network requests ERA	
[SRS_Nm_02524]	<bus>Nm shall</bus>	[SWS_Nm_00999]
	communicate EIRA	
	and ERA requests to	
	the upper layers using	
	virtual PDUs	



Requirement	Description	Satisfied by
[SRS_Nm_02525]	<bus>Nm shall</bus>	[SWS_Nm_00999]
	support	
	channel-specific	
	configuration for ERA	
[SRS_Nm_02526]	<bus>Nm shall</bus>	[SWS_Nm_00999]
	support a global configuration for EIRA	
	over all channels	
[SRS_Nm_02527]	CanNm shall	[SWS_Nm_00999]
	implement a filter	
	algorithm dropping all	
	NM messages that	
	are not relevant for the	
	ECU	
[SRS_Nm_02528]	CanNm shall provide a service which allows	[SWS_Nm_00999]
	for spontaneous	
	sending of NM	
	messages.	
[SRS_Nm_02529]	If partial networking is	[SWS_Nm_00999]
	used, the ECU shall	
	secure that the first	
	message on the bus is	
[CDC Nm 00520]	the wakeup frame.	
[SRS_Nm_02530]	Canlf shall provide an optional	[SWS_Nm_00999]
	channel-specific TX	
	filter	
[SRS_Nm_02531]	CanIf shall provide the	[SWS_Nm_00999]
	possibility to initiate	
	clear and check	
	wake-up flags in the transceiver	
[SRS_Nm_02532]	When full	[SWS Nm 00999]
[363_1411_02332]	communication is	[3w3_wm_00aaa]
	requested, CanSm	
	shall enable pass	
	mode on the Canlf TX	
	filter	
[SRS_Nm_02533]	CanSm shall provide	[SWS_Nm_00999]
	the possibility to initiate clear and	
	check wake-up flags	
	in the transceiver	
[SRS_Nm_02534]	CanSm shall support	[SWS_Nm_00999]
· ·	a validPN shutdown	· ·
	sequence	
[SRS_Nm_02535]	NM coordination on	[SWS_Nm_00254] [SWS_Nm_00256]
	Nested Sub-Buses	[SWS_Nm_00257] [SWS_Nm_00259]
		[SWS_Nm_00261] [SWS_Nm_00262]
		[SWS_Nm_00267] [SWS_Nm_00271] [SWS_Nm_00272] [SWS_Nm_00280]
		[3vv3_lviii_00272][3vv3_lviii_00200]



Requirement	Description	Satisfied by
[SRS_Nm_02536]	NM shall provide an interface which triggers the transition to the Network Mode without keeping the network awake	[SWS_Nm_00031] [SWS_Nm_00119] [SWS_Nm_00245]
[SRS_Nm_02537]	The NM Coordinator shall be able to abort the coordinated shutdown	[SWS_Nm_00181] [SWS_Nm_00182] [SWS_Nm_00183] [SWS_Nm_00185] [SWS_Nm_00235] [SWS_Nm_00236] [SWS_Nm_00267]



# 7 Functional specification

The NM Interface functionality consists of two parts:

- The *Base functionality* necessary to run, together with the bus specific NM modules, AUTOSAR NM on an ECU.
- The *NM Coordinator functionality* used by gateway ECUs to synchronously shut down one ore more busses.

#### 7.1 Base functionality

The Generic Network Management Interface module (Nm) shall act as a busindependent adaptation layer between the bus-specific Network Management modules (such as CanNm, J1939Nm, FrNm and UdpNm) and the Communication Manager module (ComM).

**Note:** The Nm does not provide interface functions beyond those specified in this document. The Nm will provide an interface to the ComM, that does not contain specific knowledge about the type of the underlying busses, and that nevertheless is sufficient to accomplish the necessary network management functions. The algorithm handled by the Nm is bus independent.

**Note:** It is also required that other service layer modules access network management functions exclusively via Nm and that no bypasses to bus specific NM functions exist

**[SWS\_Nm\_00006]** [The Nm shall convert generic function calls from the ComM to bus specific functions of the bus specific NM layer.] (*SRS\_Nm\_00154, SRS\_Nm\_02513*)

**[SWS\_Nm\_00012]** [The Nm shall convert callback functions called by the bus specific NM layers to generic callbacks to the ComM.] (*SRS\_Nm\_00154, SRS\_Nm\_02513*)

**[SWS\_Nm\_00091]** [The Base functionality of Nm may be implemented completely or partly using macros.] (*SRS\_BSW\_00330*)

## 7.2 NM Coordinator functionality

*NM Coordinator functionality* is a functionality of **Nm** that uses a coordination algorithm to coordinate the shutdown of NM on all, or one or more independent subsets of the busses that the ECU is connected to.

Dependent on configuration, the coordination algorithm can be configured to achieve different levels of synchronization of the shutdown.

An ECU using an NM that actively performs the *NM Coordinator functionality* is commonly referred to as an NM Coordinator. However, in this specification this term is synonymous with the *NM Coordinator functionality* when used in requirements.



**Note:** Consider that certain bus types have different nomenclature on the terms Net-work, Channel, Cluster.

**[SWS\_Nm\_00292]** [If the *NM Coordinator functionality* is configured, the configuration parameter NmCycletimeMainFunction shall be configured with the cycle time of the rate at which two successive calls to the **Nm**'s main function (see [SWS\_Nm\_00118]) are made. |(*SRS\_BSW\_00478*)

**Note:** The NM Coordinator may use this to calculate the timeout status of internal timers.

### 7.2.1 Applicability of the NM Coordinator functionality

**[SWS\_Nm\_00001]** [The coordination algorithm shall be able to handle a topology where several coordinated busses are connected to one NM Coordinator.] (SRS\_Nm\_02514)

**[SWS\_Nm\_00256]** [The NM-Coordinator shall support two or more NM-Coordinators connected to the same NM Cluster.] (SRS\_Nm\_02535)

**[SWS\_Nm\_00051]** [The NM Coordinator shall be able to coordinate busses running the official AUTOSAR bus specific NMs as well as all other generic bus NMs implementing the required functionality, callbacks and interfaces.] (SRS\_Nm\_00044, SRS\_Nm\_02515)

**Note:** The required functionality, callbacks and interfaces are specified in subsection 7.4.2. Coordinator Support for **J1939Nm** is not needed as the **J1939Nm** does not support shutdown handling.

**[SWS\_Nm\_00055]** [The NM Interface configuration shall provide the parameter Nm-CoordinatorSupportEnabled to define if the support of the NM Coordinator functionality is present or not.] (SRS\_Nm\_00150)

**[SWS\_Nm\_00167]** [It shall be possible to configure multiple NM coordination clusters that shall be coordinated independently.] (*SRS\_Nm\_00045*)

**[SWS\_Nm\_00168]** [Each bus shall belong to zero or one NM coordination cluster.] (*SRS\_Nm\_00045, SRS\_Nm\_02511, SRS\_Nm\_02514*)

**Rationale:** The configuration parameter NmCoordClusterIndex is used for specifying to which coordination cluster a bus belongs. If this parameter is undefined for a channel, the corresponding bus does not belong to an NM coordination cluster.

**[SWS\_Nm\_00169]** [Shutdown shall only be coordinated on the presently awake networks of a coordination cluster. Networks that are already in "bus-sleep mode" shall still be monitored but not coordinated.] (SRS\_Nm\_02516)

**Rationale:** The NM Coordinator does not require all busses in a coordination cluster to be awake, working with subsets of the coordination cluster resp. partial networks, to perform coordinated shutdown. It always monitors the shutdown initiation con-



ditions and when these are met, it performs a coordinated shutdown of all the presently awake buses in the coordination cluster.

**Note:** It is outside the scope of the **Nm** to provide synchronized wakeup for coordinated busses. It is up to the application (-> vehicle mode management) to wake up the required resp. all channels if one channel wake up occurs.

### 7.2.2 Keeping coordinated busses alive

**[SWS\_Nm\_00002]** [As long as the node implementing the NM Coordinator is not ready to go to sleep on at least one of the busses in a coordination cluster (i.e. that it has actively requested the network), the NM Coordinator shall ensure that the network is requested on all currently active busses in that coordination cluster.] (SRS\_Nm\_02514)

**[SWS\_Nm\_00003]** [As long as at least one bus in the coordination cluster is not ready to sleep (i.e. because another node than the NM Coordinator is requesting that bus), the NM Coordinator shall still ensure that the network is requested on all currently active busses in that coordination cluster even if the local ECU itself is ready to go to sleep on all busses of that coordination cluster.] (SRS\_Nm\_02514)

**Rationale:** The **bus specific NM**s will indicate to **Nm** if the bus is ready to go to sleep or not by calling the callbacks Nm\_RemoteSleepIndication and Nm\_RemoteSleepCancellation. The local ECU will indicate if it is ready to go to sleep or not on a network using the API functions Nm\_NetworkRelease and Nm\_NetworkRe-quest.

**Rationale:** The **Nm** requests the network on a bus by calling the bus specific NM function <BusNm>\_NetworkRequest.

Since all AUTOSAR bus specific NMs are built on the principle that one AUTOSAR node can keep the bus alive as long as it keeps the network requested, the NM Coordinator will keep all busses of the coordination cluster awake by requesting the network for the **bus specific NMs**.

The two requirements [SWS\_Nm\_00002] and [SWS\_Nm\_00003] above can be summarized as follows: as long as at least one node (including the node implementing the NM Coordinator) keeps any of the busses in the coordination cluster awake, the NM Coordinator shall keep all busses of that coordination cluster awake.

**[SWS\_Nm\_00228]** [If a bus of a coordination cluster has the parameter NmChannel-SleepMaster set to TRUE, the NM Coordinator shall consider that bus ready to sleep at all times and shall not await an invocation of Nm\_RemoteSleepIndication from that bus before starting shutdown of that network.] (SRS\_Nm\_02511)

**Rationale:** This property shall be set for all **bus specific NM**s where the sleep of the bus can be absolutely decided by the local node only and that no other nodes of that bus can oppose that decision. An example of such a network is LIN where the local



AUTOSAR ECU will always be the LIN bus master and can always solely decide when the network shall go to sleep.

### 7.2.3 Shutdown of coordinated busses

The level of synchronization achievable is dependent on the configuration. See subsection 7.2.5, Figure 7.1 shows an overview of the coordination algorithm. As described in Section 7.2.1, the coordination algorithm and coordinated shutdown shall be applied independently per NM coordination cluster.

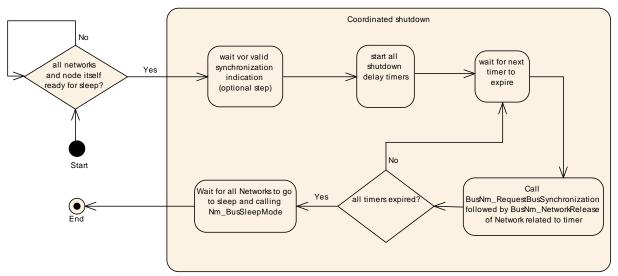


Figure 7.1: Overview of the coordination algorithm with the coordinated shutdown as part of it

**Note:** There is no limitation where the actions performed by the coordination algorithm shall take place.

This can be done either by the Nm main function ( NmMainFunction ) or module indication / callbacks.

**[SWS\_Nm\_00171]** [When all networks of a coordination cluster are either ready to go to sleep or already in "bus-sleep mode" the NM Coordinator shall start the coordinated shutdown on all awake networks. The NM Coordinator shall evaluate continuously if the coordinated shutdown can be started.](*SRS\_Nm\_00047, SRS\_Nm\_02516*)

**Rationale:** Evaluation of shutdown conditions can be also done in other API calls then the main function. The evaluation can be segmented then to check only the specific conditions affected by the API calls there, hence it is not necessary to re-evaluate all conditions in every main processing period and every API call.

**[SWS\_Nm\_00172]** [If the configuration parameter NmSynchronizingNetwork is TRUE for any of the busses in a coordination cluster, the coordination shutdown shall be delayed until a network that is configured as synchronizing network for this coordination cluster invoked Nm\_SynchronizationPoint.](*SRS\_Nm\_00044*)



[SWS\_Nm\_00293] [If on a coordinated network the coordinator detects a mode change to NM\_MODE\_SYNCHRONIZE,NM\_MODE\_PREPARE\_BUS\_SLEEP or NM\_BUS\_-SLEEP AND the coordinated cluster this network belongs to has not started the shutdown process AND if there is no internal network mode request for that channel by ComM, the coordinator shall treat this network as remote sleep and shall call <BusNm>\_NetworkRelease for this network. If additionally for this network the configuration parameter NmSynchronizingNetwork is TRUE then the coordinator shall not wait for Nm\_SynchronizationPoint on this network.]()

**Rationale:** If one or more of the networks in the NM coordination clusters is cyclic (such as FlexRay), a higher level of synchronized shutdown will be achieved if the algorithm is synchronized with one of the included cyclic networks. If configured so, the shutdown timers for all coordinated networks will not be started until the synchronizing network has called the Nm\_SynchronizationPoint.

**Rationale:** Although only one network per NM coordination cluster should be configured to indicate synchronization points, this will allow the *NM Coordinator functionality* to filter out all synchronization indications except those that is originate from the network that is configured to be the synchronizing network of each coordination cluster.

[SWS\_Nm\_00173] [If not all conditions to start the coordinated shutdown have been met, or if the coordinated shutdown has already been started (but not aborted), calls to Nm\_SynchronizationPoint shall be ignored.](SRS\_Nm\_02514)

**Rationale:** In some cases, non-synchronizing networks can take longer time to go to sleep. If this happens, the <u>coordinated shutdown</u> will be started based on one synchronization indication, but as the synchronizing network will not be released directly it will continue to invoke (several) more synchronization indications which can safely be ignored.

**[SWS\_Nm\_00174]** [If the configuration parameter NmSynchronizingNetwork is FALSE for all of the presently awake busses in a coordination cluster, the timers shall be started after all shutdown conditions have been met, without waiting for a call to Nm\_SynchronizationPoint(). (see also [SWS\_Nm\_00172]).](SRS\_Nm\_02516)

**[SWS\_Nm\_00175]** [When the coordinated shutdown is started, a shutdown delay timer shall be activated for each currently awake channel in the coordination cluster. Each timer shall be set to NmGlobalCoordinatorTime. In case NmBusType is not set to NM\_BUSNM\_LOCALNM additionally the shutdown time of the specific channel **TSHUTDOWN\_CHANNEL** shall be subtracted.] (SRS\_Nm\_00149, SRS\_Nm\_02516)

**[SWS\_Nm\_00284]** [If the NmGlobalCoordinatorTime is zero the shutdown delay timer of all channels shall also be zero.] (*SRS\_Nm\_00149, SRS\_Nm\_02516*)

**Note:** The **TSHUTDOWN\_CHANNEL** can be calculated as described in <u>subsection</u> 7.2.5 or with following formulas:

CanNm: Ready Sleep Time + Prepare BusSleep Time

FrNm: Ready Sleep Time, e.g.: (FrNmReadySleepCnt+1) \* FrNmRepetitionCycle \* "Duration of one Flexray Cycle"

GenericNm: NmGenericBusNmShutdownTime



[SWS\_Nm\_00176] [When a shutdown timer expires for a network, Nm shall in case BusNmType is not set to NM\_BUSNM\_LOCALNM release the network by calling the <BusNm>\_RequestBusSynchronization followed by <BusNm>\_NetworkRe-lease. In case BusNmType is set to NM\_BUSNM\_LOCALNM Nm shall inform ComM about shutdown by calling ComM\_Nm\_BusSleepMode().](SRS\_Nm\_02516)

Classic Platform. Note: In the AUTOSAR CanNm PassiveStartUp, FrNm PassiveStartUp and UdpNm PassiveStartUp J1939Nm PassiveStartUp, been specified the predefined interfaces corresponding have as to <BusNm> PassiveStartUp.

**[SWS\_Nm\_00177]** [**Nm** shall keep track of all networks that have been released but have not yet reported "bus-sleep mode". If the shutdown is aborted, these networks shall still be considered active networks.]*(SRS\_Nm\_02516)* 

Note: See Section subsection 7.3.3.

Definition: When all networks have been released and all networks are in "bus-sleep mode", the coordinated shutdown is completed.

### 7.2.4 Coordination of nested sub-busses

To support the coordination of nested sub-busses the Nm-Coordinators need be configured to build up a coordination hierarchy. The top most NM Coordinator has only actively coordinated channels (NmActiveCoordinator == TRUE) per coordination cluster. This NM Coordinator has to initiate the coordinated shutdown for all other coordinators. An nested NM Coordinator receive his shutdown indication information from his passively configured channel (NmActiveCoordinator == FALSE) and provides this information to following NM Coordinators via his actively coordinated channels (NmActiveCoordinator == TRUE).

The Figure 7.2 will explain this as an example.

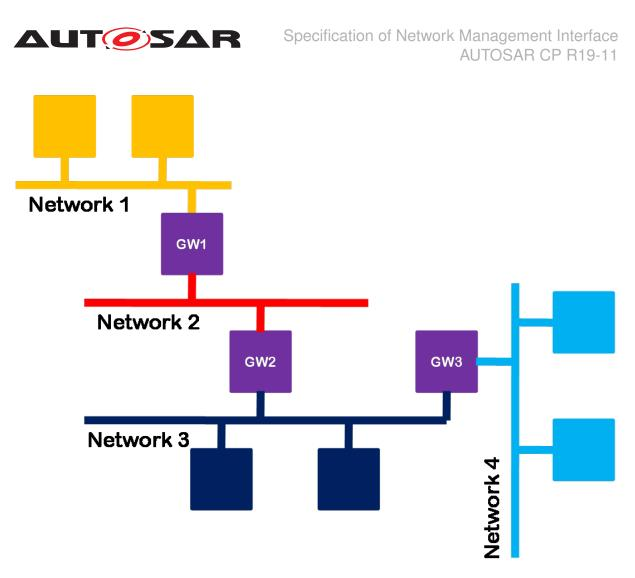


Figure 7.2: Use Case Nested Gateways

The exemplary topology shown in Figure 7.2 has the following coordination approach. GW 1 have configured the channel onto Network 1 and Network 2 as actively coordinating channels. Where GW 2 is configured with Network 2 connection as passively coordinated channel, but with actively coordinated channel on Network 3. GW 3 than needs to be configured on Network 3 as passively coordinated channel but as actively coordinated channel for his connection to the Network 4.

**[SWS\_Nm\_00280]** [The functionality of coordinating nested sub busses shall be available if the NmCoordinatorSyncSupport parameter is set to TRUE.](*SRS\_Nm\_-02535*)

**Note:** All requirements within this chapter are valid "per Nm Coordination Cluster" (see [SWS\_Nm\_00167]).

The NmActiveCoordinator parameter indicates, if an NM Coordinator behaves on this channel in actively manner

( Actively coordinated channel ) [NmActiveCoordinator = TRUE]

or behave in a passively manner

( Passively coordinated channel ) [NmActiveCoordinator = FALSE].



**[SWS\_Nm\_00257]** [On its passively coordinated channels a NM-Coordinator shall send Nm messages only if the node has a network management request pending or a connected network which is coordinated actively by that NM Coordinator is not ready to sleep.](*SRS\_Nm\_02535*)

**Rationale:** This prevents that 2 NM Coordinators at the same channel, send NM messages when they are ready to sleep and therefore keep the bus awake. Without this mechanism it would not be possible to detect if there is at least one other node active.

**[SWS\_Nm\_00259]** [The NM Coordinator shall set the NMcoordinatorSleepReady bit in the NM message via <BusNm>\_SetSleepReadyBit to the value 1 at his actively coordinated channels,

IF

all nodes of the  ${\tt NM}$  Coordination cluster are ready to sleep (RemoteSleepIndication)

AND

IF NmSynchronizingNetwork is enabled a Nm\_SynchronizationPoint() call has been received on the corresponding channel

AND

If all channels of this NM Coordination cluster are configured as NmActiveCoordinator == TRUE. AND

If the NmBusType is not configured to NM\_BUSNM\_LOCALNM. (SRS\_Nm\_02535)

**Note:** for Position of Coordinator Bits in CBV see according **<BusNm>** specifications.

Note: This applies to the top most coordinator (no passively coordinated channel).

**Rationale:** Nodes which contain passively coordinated channels do not need a synchronization point as they are synchronized by the sleep ready bit of their active coordinator already.

**Note:** Nodes which contain a passively coordinated channel will set the bit according to the requirement in [SWS\_Nm\_00261].

[SWS\_Nm\_00261] [If Nm\_CoordReadyToSleepIndication is received on a passively coordinated channel the NmCoordinator shall set the NMCoordinatorSleep-Ready bit to SET (1) via API call to <BusNm>\_SetSleepReadyBit on all actively coordinated channels.](SRS\_Nm\_02535)

[SWS\_Nm\_00271] [If Nm\_CoordReadyToSleepCancellation is received on a passively coordinated channel the NmCoordinator shall set the NMCoordinatorSleep-Ready bit to UNSET (0) via API call to <BusNm>\_SetSleepReadyBit on all actively coordinated channels.](SRS\_Nm\_02535)

**Note:** On its passively coordinated channel a NM Coordinator would not set the *Sleep Ready* bit ever (via **< busNm>** function call) but forward a received status change of *Sleep ready* bit onto its actively coordinated channels.



53

GW3 Network4

actively coord. chnl

Į

Shutdown Delay Time

**Note:** On its actively coordinated channel(s) a NM Coordinator a call of Nm\_CoordReadyToSleepIndication and Nm\_CoordReadyToSleepCancellationis not expected.

[SWS\_Nm\_00262] [The NM Coordinator shall start coordinated shutdown after the Sleep Ready Bit with SET status has been requested.](SRS\_Nm\_02535)

**[SWS\_Nm\_00281]** [NmGlobalCoordinatorTime shall be set at least to the maximum time needed to shut down all Networks coordinated.]*(SRS\_Nm\_00149)* 

Network silent [ready to shutdown on all channels] {set SleepReady bit, start Shutdown} last NM vote F Shutdown Delay Time 7 Shutdown NM-Network GW1 Network1 actively coord. chnl {set SleepReady bit, Sleepreau, S., start Shutdown} Shutdown Delay Time last NM vote GW1 Network2 actively coord. chnl [receive Shutdown NM-Network SleepReady bit] {forward to actively Chnl} Ţ GW2 Network2 passively coord. chnl {ser SleepReady bit, start Shutdown} Shutdown Delay Time last NM vote 57 -----GW2 Network3 actively coord. chnl eceive [receive SleepReady bit] {forward to actively Chnl} Shutdown NM-Network GW3 Network3 passively coord. chnl { set SleepReady bit start Shutdown) last Nm vote

**Note:**This includes all nested connections.(for example see Figure 7.3)

Figure 7.3: Shutdown with Nm\_GlobalCoordinatorTime

Shutdown NM-Network

[SWS\_Nm\_00267] [NM Coordinator shall set the *NMCoordinatorSleepReady* bit to UNSET (0) via API call to <BusNm>\_SetSleepReadyBit on all actively coordinated channels if the coordinated shutdown has been aborted for any reason.](*SRS\_Nm\_02535, SRS\_Nm\_02537*)

Note: Details about aborted shutdown can be found in subsection 7.3.3.

NmGlobalCoordinatorTime



### 7.2.5 Calculation of shutdown timers

The coordination algorithm is quite flexible since the level of synchronization achievable depends on the configuration of switches and timers. Depending on which event or point in time that is the goal to synchronize on, the configuration shall be done differently. This Chapter contains guide on how to achieve three different levels of synchronization. It is up to the configuration to follow these guidelines or to achieve a separate order of synchronization by choosing his/her own particular configuration. Therefore, this Section will not contain any requirement, only recommendations.

Note that absolute synchronization will never be possible to achieve. The jitter factors that determine the preciseness of the synchronization involve the processing period of the **Nm**, the exactness of the timers and the busload for non-deterministic busses. Correctly configured, the Use Cases described below will give the best possible synchronization that is achievable considering these circumstances.

Previous version of the NM Coordinator included the possibility for the coordinator algorithm to delay the start of the coordinated shutdown "a number of rounds". This specific delay has been removed but a similar behavior can still be obtained by increasing all shutdown timers (configuration parameter NmGlobalCoordinator-Time). Special care must be taken when cyclic networks (such as FlexRay) are used when this increased delay time should be quantified to the synchronization indication periodicity of those networks.

### 7.2.6 Synchronization Use Case 1 - Synchronous command

This Use Case focuses on how to synchronize the point in time where the different networks are released.

This results in the fastest possible total shutdown of all networks, but with the downside that the networks will not enter "bus-sleep mode" at the same time.

**Rationale:** One example of this Use Case is when several CAN networks shall be kept alive as long as any CAN-node is requesting one of the networks; but when all nodes are ready to go to sleep it does not matter if "bus-sleep mode" is entered at the same time for the different networks.

Since the Use Case does not consider any cyclic behavior of the networks, the synchronization parameter NmSynchronizingNetwork shall be set to FALSE for all networks and no **bus specific NM** shall be configured to invoke the Nm\_Synchronization-Point callback.

To achieve the fastest possible shutdown, the shutdown timer parameter NmGlobal-CoordinatorTime needs to be set to 0.0.



### 7.2.7 Synchronization Use Case 2 - Synchronous initiation

This Use Case is an extension of Use Case 1, but here consideration is taken to the fact that for some networks the request to release the network will only be acted upon at specific points in time. This Use Case will command a simultaneous shutdown like in Use Case 1, but will wait until a point in time suitable for the synchronizing network.

**Rationale:** One example of this Use Case is when one FlexRay network and several CAN networks where the time when all networks are active shall be maximized, but the networks shall still be put to sleep as fast as possible.

Since this Use Case shall consider the cyclic behavior of a selected network, one of the networks shall have its synchronization parameter NmSynchronizingNetwork set to TRUE while the other networks shall have this parameter set to FALSE. The synchronizing network's **bus specific NM** shall also be configured to invoke the Nm\_-SynchronizationPoint callback at suitable points in time where the shutdown shall be initiated.

To achieve the fastest possible shutdown, the shutdown timer parameter NmGlobal-CoordinatorTime needs to be set to 0.0.

### 7.2.8 Synchronization Use Case 3 - Synchronous network sleep

This Use Case will focus on synchronizing the point in time where the different networks enters "bus-sleep mode". It will wait for indication from a synchronizing network, and then delay the network releases of all networks based on timing values so that the transition from "network mode" (or "prepare bus-sleep mode") into "bus-sleep mode" is as synchronized as possible.

**Rationale:** One example of this Use Case is when one FlexRay network and several CAN networks shall stop communicating at the same time.

Since this Use Case shall consider the cyclic behavior of a selected network, of the networks - preferably the cyclic one - shall have its synchronization parameter NmSynchronizingNetwork set to TRUE while the other networks shall have this parameter set to FALSE. The synchronizing network's **bus specific NM** shall also be configured to invoke the Nm\_SynchronizationPoint callback at suitable points in time where the shutdown shall be initiated.

To calculate the shutdown timer **TSHUTDOWN\_CHANNEL** of each network, specific knowledge of each networks timing behavior must be obtained.

For all networks, **TSHUTDOWN\_CHANNEL** must be calculated, this is the minimum time it will take the network to enter "bus-sleep mode". For non-cyclic networks (such as CAN), the time shall be measured from the point in time when the network is released until it enters "bus-sleep mode". For cyclic networks (such as FlexRay) the time shall also include the full range from the synchronization indication made just before



the network is released. For Generic **BusNms** the time is given by the configuration parameter NmGenericBusNmShutdownTime.

For the synchronizing network, **TSYNCHRONIZATION\_INDICATION** must be determined. This is the time between any two consecutive calls made by that **bus specific NM** to Nm\_SynchronizationPoint.

The NmGlobalCoordinatorTime shall be the total time that is needed for the coordination algorithm. This includes the shutdown time of nested sub-busses. Start with setting NmGlobalCoordinatorTime to the same value as **TSHUT-DOWN\_CHANNEL** for the synchronizing network. If the **TSHUTDOWN\_CHANNEL** for any other network is greater than NmGlobalCoordinatorTime, extend NmGlobalCoordinatorTime with **TSYNCHRONIZATION\_INDICATION** repeatedly until Nm-GlobalCoordinatorTime is equal to, or larger than any **TSHUTDOWN\_CHANNEL**.

The shutdown delay timer for each network shall be calculated as NmGlobalCoordinatorTime - TSHUTDOWN\_CHANNEL for that network.

For the cyclic networks this parameter must then be increased slightly in order to make sure that the network release will occur between to synchronization indications, slightly after Nm\_SynchronizationIndication (would) have been called. The amount of time to extend the timer depends on the implementation and configuration of the **bus** specific NM but should be far smaller than TSYNCHRONIZATION\_INDICATION.

### 7.2.8.1 Examples

In the first case (Figure 7.4), the synchronizing network holds the largest **TSHUT-DOWN\_CHANNEL**, which will therefore equal the NmGlobalCoordinatorTime. For the synchronizing network, the shutdown delay timer will be NmGlobalCoordinatorTime - **TSHUTDOWN\_CHANNEL**, which is zero, but then a small amount of time is added to make sure that the Nm will wait to release the network between the two synchronization points.

For the Non-cyclic network, the shutdown delay timer will simply be NmGlobalCoordinatorTime - **TSHUTDOWN\_CHANNEL**.



Specification of Network Management Interface AUTOSAR CP R19-11

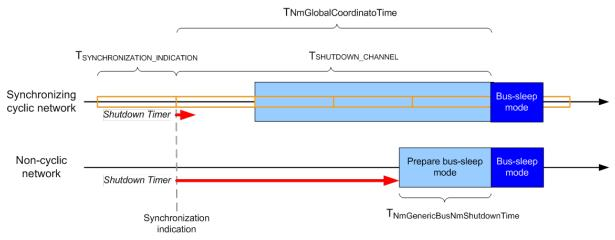


Figure 7.4: Timing example one

In the second case (Figure 7.5), the non-cyclic network takes very long time to shut down and therefore holds the largest **TSHUTDOWN\_CHANNEL**. The NmGlobalCoordinatorTime has now been obtained by taking the synchronizing network's (slightly shorter) **TSHUTDOWN\_CHANNEL** adding **TSYNCHRONIZA-TION\_INDICATION** once to this value.

For the synchronizing network, the shutdown timer will be NmGlobalCoordinator-Time - **TSHUTDOWN\_CHANNEL**, with a small amount of time added to make sure that the **Nm** will wait to release the network between the two synchronization points. For the Non-cyclic network, the shutdown timer will simply be NmGlobalCoordinatorTime - **TSHUTDOWN\_CHANNEL**.

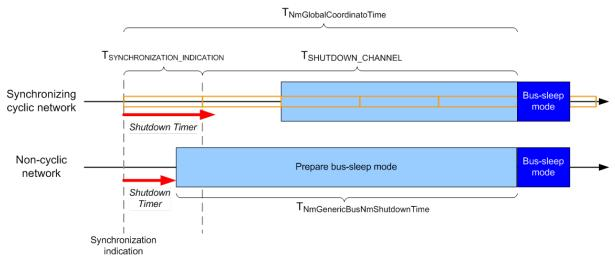


Figure 7.5: Timing example two



## 7.3 Wakeup and abortion of the coordinated shutdown

Nm is not responsible for normal wakeup of the node or the networks this will be done by the COM Manager (**ComM**).

### 7.3.1 External network wakeup

For both *Basic functionality* and *NM Coordination functionality*, **Nm** will forward wakeup indications from the networks (indicated by the bus specific NMs calling the callback Nm\_NetworkStartIndication) to the **ComM** by calling ComM\_Nm\_Network-StartIndication(). **ComM** will then call Nm\_PassiveStartUp, which will be forwarded by Nm to the corresponding interface of the bus specific NM.

Processing of wake-up events for channels in bus-sleep (related to transceiver and controller state) will be handled by **EcuM** and **ComM**. No interaction of the **Nm** apply here. **Nm** will get the network request from **ComM** as statet above, depending on the wake-up validation and the respective communication needs.

[SWS\_Nm\_00245] [If the ComM calls Nm\_PassiveStartUp() for a network that is part of a coordinated cluster of networks, the Nm coordinator functionality shall treat this call as if the ComM had called Nm\_NetworkRequest(). In case BusNmType is not set to NM\_BUSNM\_LOCALNM the Nm shall forward a call of <BusNm>\_NetworkRequest to the lower layer and accordingly, the network shall be counted as requested by the NM coordinator. |(SRS\_Nm\_02536)

**Note:** In other words: Calls of  $Nm_PassiveStartUp$  for networks that are part of a cluster of coordinated networks shall be "translated" to / handled as calls of  $Nm_-$  NetworkRequest.

### 7.3.2 Coordinated wakeup

Depending on the configuration, **ComM** can start multiple networks based on the indication from one network. It is recommended to configure the **ComM** to automatically start all network of a NM Coordination Cluster if one of the networks indicates network start, but this is not always necessary. Since the wakeup of network is outside the scope of **Nm**, this is independent of if the *NM Coordination functionality* is used or not.

### 7.3.3 Abortion of the coordinated shutdown

If the *NM Coordination functionality* is activated and coordinated shutdown has been initiated on an NM Coordination Cluster, dependent on the coordinator algorithm configuration it might take time before each included bus is actually released. If any node on one of the coordinated buses changes its state and starts requesting



the network before all networks are released, race conditions can occur in the coordination algorithm. This can happen in four ways:

- 1. A node on a network that has not yet been released and is still in 'network mode' starts requesting the network again. This will be detected by the **bus specific NM** which will inform **Nm** by calling Nm\_RemoteSleepCancellation.
- 2. A node on a network that has already been released and has indicated "prepare bus-sleep mode" but not "bus-sleep mode" starts requesting the network again. This will be detected by the **bus specific NM** that will automatically change state to "network mode" and inform **Nm** by calling Nm\_NetworkMode.
- 3. The **ComM** requests the network on any of the networks in the NM Coordination Cluster.
- 4. The coordinator which actively coordinates this network sends Nm message with cleared Ready-Sleep Bit. This will be detected by the Bus spec NM (only on passively coordinated channels) and forwarded to the NM by calling Nm\_CoordReadyToSleepCancellation.

The generic approach is to abort the shutdown and start requesting the networks again. However, networks that have already gone into "bus-sleep mode" shall not be automatically woken up; this must be requested explicitly by **ComM**.

[SWS\_Nm\_00181] [The coordinated shutdown shall be aborted if any network in that NM Coordination Cluster,

- indicates Nm\_RemoteSleepCancellation or
- indicates Nm\_NetworkMode or
- indicates Nm\_CoordReadyToSleepCancellation
- or the **ComM** request one of the networks with Nm\_NetworkRequestor Nm\_-PassiveStartUp.

### ](SRS\_Nm\_02537)

**Note:** Nm\_NetworkStartIndication is not a trigger to abort the coordinated shutdown, as this is handled by the upper layer.

[SWS\_Nm\_00182] [If the coordinated shutdown is aborted, NM Coordinator shall call ComM\_Nm\_RestartIndication for all networks that already indicated "bus sleep".](SRS\_Nm\_02537)

**Rationale:** Since **Nm** cannot take decision to wake networks on its own, this must be decided by **ComM** just as in the (external) wakeup case.

**[SWS\_Nm\_00183]** [If the coordinated shutdown is aborted, NM Coordinator shall in case BusNmType is not set NM\_BUSNM\_LOCALNM request the network from the **<busNm's>** for the networks that have not indicated "bus sleep". In case BusNmType is set to NM\_BUSNM\_LOCALNM **Nm** shall inform **ComM** about network startup by calling ComM\_Nm\_NetworkMode().](SRS\_Nm\_02537)



**[SWS\_Nm\_00185]** [If the coordination algorithm has been aborted, all conditions that guard the initiation of the coordinated shutdown shall be evaluated again.] (*SRS\_Nm\_02537*)

**Rationale:** When a coordinated shutdown has been aborted, in most cases there are now networks in that NM Coordination Cluster that do not longer indicate that network sleep is possible, and thus the NM Coordinator must keep all presently non-sleeping networks awake. There can be cases where none of the conditions have been changed, which will only lead to a re-initiation of the coordinated shutdown.

**[SWS\_Nm\_00235]** [If a coordinated shutdown has been aborted and **Nm** receives E\_NOT\_OK on a <BusNm>\_NetworkRequest, that network shall not be considered awake when the conditions for initiating a coordinated shutdown are evaluated again.] (*SRS\_Nm\_02537*)

**Rationale:** Any **BusNm>** that needs to be re-requested during an aborted coordinated shutdown have previously been released, both by **ComM** and by **Nm**. It is the responsibility of the **BusNm>** to inform the **ComM** (through **Nm**) that the network really has been released and therefore the **ComM** will have knowledge of the network state even though the error response on Nm\_NetworkRequest never reached the **ComM** directly.

**[SWS\_Nm\_00236]** [If a coordinated shutdown has been initiated and **Nm** receives E\_NOT\_OK on a <BusNm>\_NetworkRelease, the shutdown shall be immediately aborted. For all networks that have not entered "bus-sleep mode", **Nm** shall request the networks. This includes the network that indicated an error for <BusNm>\_NetworkRelease. As soon as this has been done, the conditions for initiating coordinated shutdown can be evaluated again. This applies also to networks that were not actively participating in the current coordinated shutdown.] (SRS\_Nm\_02537)

**Rationale:** If a network cannot be released, it shall immediately be requested again to synchronize the states between the NM Coordinator in the **Nm** and the **<BusNm>**. The coordinated shutdown will eventually be initiated again as long as the problem with the **<BusNm>** persists. It is up to the **<BusNm>** to report any problems directly to the **DEM** and/or Default Error Tracer so the NM Coordinator shall only try to release the networks until it is successful.

## 7.4 Prerequisites of bus specific Network Management modules

This chapter gives an overview of the API calls that are used for the *Basic functionality* and the *NM Coordination functionality* as well as information on the expected behavior of the **bus specific NM** for both functionalities.

For specific requirements of the interfaces and the configuration parameters for enabling/disabling the API's, refer to chapter 8.



### 7.4.1 Prerequisites for basic functionality

The **Nm** only acts as a forwarding layer between the **ComM** and the **bus specific NM** for the *basic functionality*.

All API calls made from the upper layer shall be forwarded to the corresponding API call of the lower layer. All callbacks of **Nm** invoked by the lower layer shall be forwarded to the corresponding callback of the upper layer.

The *Basic functionality* provides the following API calls to the ComM:

- Nm\_NetworkRequest [SWS\_Nm\_00032]
- Nm\_NetworkRelease [SWS\_Nm\_00046]
- Nm\_PassiveStartUp [SWS\_Nm\_00031]

**Note:** This implies that the **bus specific NM** provides the corresponding functions <BusNm>\_NetworkRequest, <BusNm>\_NetworkRelease and <BusNm>\_-PassiveStartUp.

The *Basic functionality* forwards the following API callbacks to the **ComM**:

- Nm\_NetworkStartIndication [SWS\_Nm\_00154]
- Nm\_NetworkMode [SWS\_Nm\_00156]
- Nm\_BusSleepMode [SWS\_Nm\_00162]
- Nm\_PrepareBusSleepMode [SWS\_Nm\_00159]

**Note:** This implies that the **ComM** provides the corresponding callback functions ComM\_Nm\_NetworkStartIndication, ComM\_Nm\_NetworkMode, ComM\_Nm\_Bus-SleepMode and ComM\_Nm\_PrepareBusSleepMode.

The **Nm** provides a number of API calls to the upper layers that are not used by **ComM**. These are provided for OEM specific extensions of the NM stack and are not required by any AUTOSAR module. They shall be forwarded to the corresponding API calls provided by the **bus specific NM**s.

The *Basic functionality* provides the following API calls to any OEM extension of an upper layer:

- Nm\_DisableCommunication [SWS\_Nm\_00033]
- Nm\_EnableCommunication [SWS\_Nm\_00034]
- Nm\_SetUserData [SWS\_Nm\_00035]
- Nm\_GetUserData [SWS\_Nm\_00036]
- Nm\_GetPduData [SWS\_Nm\_00037]
- Nm\_RepeatMessageRequest [SWS\_Nm\_00038]
- Nm\_GetNodeIdentifier [SWS\_Nm\_00039]



- Nm\_GetLocalNodeIdentifier [SWS\_Nm\_00040]
- Nm\_CheckRemoteSleepIndication [SWS\_Nm\_00042]
- Nm\_GetState [SWS\_Nm\_00043]

**Note:** This implies that the **bus specific NM** optionally provides the corresponding functions.

### 7.4.2 Prerequisites for NM Coordinator functionality

The coordination algorithm makes use of the following interfaces of the **bus specific NM**:

- <BusNm>\_NetworkRequest [SWS\_Nm\_00119]
- <BusNm>\_NetworkRelease [SWS\_Nm\_00119]
- <BusNm>\_RequestBusSynchronization [SWS\_Nm\_00119]
- <BusNm>\_CheckRemoteSleepIndication [SWS\_Nm\_00119]

**Note:** All NM networks configured to be part of a coordinated cluster of the *NM* coordinator functionality must have the corresponding Bus NM configured to be able to actively send out NM messages (e.g. CANNM\_PASSIVE\_MODE\_ENABLED = false). As a result of this configuration restriction, all **BusNm** used by the coordinator functionality of the Nm module must provide the API <BusNm>\_NetworkRequest.

**Note:** Any configuration where a network is part of a coordinated cluster of networks where the corresponding **BusNm** is configured as passive is invalid.

**Note:** The <BusNm>\_RequestBusSynchronization is called by **Nm** immediately before <BusNm>\_NetworkRelease in order to allow non-synchronous networks to synchronize before the network is released. For some networks, this call has no meaning. The **bus specific NM** shall still provide this interface in order to support the generality of the *NM Coordinator functionality*, but can choose to provide an empty implementation.

**Rationale:** The <BusNm>\_CheckRemoteSleepIndication is never explicitly mentioned in the coordination algorithm. Its use is dependent on the implementation.

The coordination algorithm requires that the following callbacks of the **Nm** can be invoked by the **bus specific NM**:

- Nm\_NetworkStartIndication [SWS\_Nm\_00154]
- Nm\_NetworkMode [SWS\_Nm\_00156]
- Nm\_BusSleepMode [SWS\_Nm\_00162]
- Nm\_PrepareBusSleepMode [SWS\_Nm\_00159]



- Nm\_SynchronizeMode [SWS\_Nm\_91002]
- Nm\_RemoteSleepIndication [SWS\_Nm\_00192]
- Nm\_RemoteSleepCancellation [SWS\_Nm\_00193]
- Nm\_SynchronizationPoint [SWS\_Nm\_00194]

**Note:** The Nm\_NetworkStartIndication, Nm\_NetworkMode, Nm\_BusSleep-Mode and Nm\_PrepareBusSleepMode are used by the coordination algorithm to keep track of the status of the different networks and to handle aborted shutdown (see Chapter 7.3.3).

**Note:** The Nm\_RemoteSleepIndication and Nm\_RemoteSleepCancellation are used by the coordination algorithm to determine when all conditions for initiating the coordinated shutdown are met. The indication will be called by the **bus specific NM** when it detects that all other nodes on the network (except for itself) is ready to go to "bus-sleep mode". Some implementations will also make use of the API call <BusNm>\_CheckRemoteSleepIndication.

**Note:** A **bus specific NM** which is included in a coordination cluster must monitor its bus to identify when all other nodes on the network is ready to go to sleep. When this occurs, the **bus specific NM** shall call the callback <code>Nm\_RemoteSleepIndication</code> of **Nm**. (See [SWS\_Nm\_00192]).

**Note:** After a **bus specific NM** which is included in a coordination cluster has signaled to **Nm** that all other nodes on the network is ready to go to sleep (See [SWS\_Nm\_00192]), it must continue monitoring its bus to identify if any node starts requesting the network again, implying that the bus is no longer ready to go to sleep. When this occurs, the **bus specific NM** shall call the callback Nm\_RemoteSleepCancellation of **Nm**. (See [SWS\_Nm\_00193]).

**Note:** The Remote Sleep Indication and Cancellation functionality is further specified in the respective bus specific NM.

**Rationale:** The Nm\_SynchronizationPoint shall be called by the **bus specific** NM in order to inform the coordination algorithm of a suitable point in time to initiate the coordinated shutdown. For cyclic networks this is typically at cycle boundaries. For non-cyclic networks this must be defined by other means. Each *NM Coordination Cluster* can be configured to make use of synchronization indications or not (See [SWS\_Nm\_00172]), and if they are used, the coordination algorithm filters indications and only acts on indications from networks that are configured as synchronizing networks.

**Note:** Please note for implementation of <bus>Nm: Cyclic networks invoke the  $Nm_-$ SynchronizationPoint repeatedly when no other nodes request the network. The invocation is typically made at boundaries in the **bus specific NM** protocol when changes in the NM voting will occur.



It is assumed that any call to <BusNm>\_ReleaseNetwork made between two of these Nm\_SynchronizationPoint will be acted upon at the same point in time as the next Nm\_SynchronizationPoint would have been invoked.

**Rationale:** The synchronization indication shall start when Nm\_RemoteSleepIndication has been notified and continue until either the network has been released ( <BusNm>\_NetworkRelease) or the Nm\_RemoteSleepCanncellation is called.

**Note::** For the use case of coordinating Flexray-channel A + B if there is no other Network inside the NM Cluster, hence, if an NM Coordinator contains only one NM Channel, the NmActiveCoordinator for this NmChannelConfig needs to be set to TRUE and the NmChannelSleepMaster needs be set to FALSE to allow the channel to coordinate itself. Note: The Value of "NmSynchronizingNetwork" is only relevant if this network is in the same coordination cluster with other networks.

### 7.4.3 Configuration of global parameters for bus specific networks

The **Nm**'s configuration contains parameters that regulate support of optional features found in the **bus specific NM**s. Since **Nm** is only a pass-through interface layer regarding features that are not used by the *NM Coordinator functionality*, enabling these in **Nm**'s configuration will in many cases only enable the pass-through of the controlling API functions and the callback indications from the bus specific layers.

Many of the parameters defined for NM are used only as a source for global configuration of all bus specific NM modules. Corresponding parameters of the bus specific NMs are derived from these parameters.

## 7.5 NM\_BUSNM\_LOCALNM

[SWS\_Nm\_00483] [If BusNmType is NM\_BUSNM\_LOCALNM and ComM requests Nm\_-PassiveStartUp() or Nm\_NetworkRequest() then Nm shall inform ComM about start of network by calling ComM\_Nm\_NetworkMode().

Rationale : Buses of type NM\_LOCAL\_NM which are coordinated do not have a network management message but are synchronized e.g. by a master - slave concept like LIN). These Bus-Types are always directly started on request by **ComM** but the shutdown will be done by coordinator algorithm.]()

## 7.6 Multicore Distribution

In its role as central module dealing with different network types the Nm interaction spans across partitions in case the Com-Stack is distributed and so shall provide required multi-core features to ensure a clean architecture and keep the network dependent clusters free of multi-partition (multi-core) addons.



**[SWS\_Nm\_00484]**{DRAFT} [The Nm module shall apply appropriate mechanisms to allow calls of its APIs from other partitions than its main function, e.g. by providing a Nm satellite.](*SRS\_BSW\_00459*)

**[SWS\_Nm\_00485]**{DRAFT} [Nm shall interact with <Bus>Nm (i.e. call <Bus>Nm APIs) only in the partition, where the respective <Bus>Nm module is assigned to.] (*SRS\_BSW\_00459*)

**[SWS\_Nm\_00486]**{DRAFT} [The Nm kernel shall be assigned to the same partition as ComM kernel in order to keep the interaction between these two modules on an intra-partition basis.]*(SRS\_BSW\_00459)* 

**Note:** Even though the basic software (and the Com-Stack in particular) is distributed across several partitions, ComM [9] and Nm Masters should reside in the same partition in order to keep mode interfaces between the two modules simple (for further information see chapter Master/Satellite-approach in [10, Guide to BSW Distribution]).

## 7.7 Additional Functionality

### 7.7.1 Nm\_CarWakeUpIndication

**[SWS\_Nm\_00252]** [If the <bus>Nm calls Nm\_CarWakeUpIndication and NmCar-WakeUpCallout is defined, the NM Interface shall call the callout function defined by NmCarWakeUpCallout with nmNetworkHandle as parameter.](*SRS\_Nm\_02503*)

**[SWS\_Nm\_00285]** [If the <bus>Nm calls Nm\_CarWakeUpIndication and Nm-CarWakeUpCallout is not defined, the NM Interface shall call the function BswM\_Nm\_CarWakeUpIndication with nmNetworkHandle as parameter.](*SRS\_Nm\_-02503*)

**Note:** The application, called by NmCarWakeUpCallout, is responsible to manage the Car Wake Up (CWU) request and distribute the Request to other Nm channels by setting the CWU bit in its own Nm message. This application drops the CWU request if the request is not repeated within a specific time.

**Note:** The callout is declared as specified within SWS\_BSW\_00039 and SWS\_BSW\_00135.

### 7.7.2 Nm\_StateChangeNotification

[SWS Nm 00249] [When NmStateReportEnabled is set to TRUE, Nm StateChangeNotification shall call Com SendSignal(uint8, Com\_SignalIdType, const void\*) with NmStateReportSignalRef as Com\_SignalIdType. NmStateReportSignalRef points to a 6 bit signal, called Network Management State (NMS). The NMS needs to be configuered in **Com**. The



NMS shall be set to the value according to Table 7.1 ](SRS\_Nm\_00051)

Bit	Value	Name	Description
0	1	NM_RM_BSM	NM in state RepeatMessage (transition from BusSleepMode)
1	2	NM_RM_PBSM	NM in state RepeatMessage (transition from PrepareBusSleepMode)
2	4	NM_NO_RM	NM in state NormalOperation (transition from RepeatMessage)
3	8	NM_NO_RS	NM in state NormalOperation (transition from ReadySleep)
4	16	NM_RM_RS	NM in state RepeatMessage (transition from ReadySleep)
5	32	NM_RM_NO	NM in state RepeatMessage (transition from NormalOperation)

#### Table 7.1: Network Management States

## 7.8 Error classification

### 7.8.1 Development Errors

**[SWS\_Nm\_00232]** [The **Nm** shall be able to detect the following errors and exceptions depending on its configuration according to Table 7.2.] (*SRS\_BSW\_00327, SRS\_BSW\_00385, SRS\_BSW\_00386*)

Type of error	Relevance	Related error code	Value [hex]
API service used without Nm interface initialization	Development	NM_E_UNINIT	0x00
API Service called with wrong parameter but not with NULL-pointer	Development	NM_E_INVALID CHANNEL	0x01
API service called with a NULL pointer	Development	NM_E_PARAM_POINTER	0x02

### Table 7.2: Supported Development Errors

### 7.8.2 Runtime Errors

This module does not specify any runtime errors.

### 7.8.3 Transient Faults

This module does not specify any transient faults.



### 7.8.4 Production Errors

This module does not specify any production errors.

### 7.8.5 Extended Production Errors

This module does not specify any extended production errors.

## 7.9 Error detection

For details refer to the chapter 7.3 "Error Detection" in [2, SWS\_BSWGeneral].

## 7.10 Error notification

**[SWS\_Nm\_00233]** [If the pre-processor switch NmDevErrorDetect is set to TRUE, all function calls containing a NetworkHandleType parameter shall raise the error NM\_-E\_INVALID\_CHANNEL if the network parameter is not a configured network handle.] (SRS\_BSW\_00323, SRS\_BSW\_00369, SRS\_BSW\_00386)

**Note:** The handling of NULL-pointers is specified within [2, SWS\_BSW General], see SWS\_BSW\_00212.



## 8 API specification

## 8.1 Imported types

In this chapter all types included from the following modules are listed.

## [SWS\_Nm\_00117] [

Module	Header File	Imported Type
Com	Com.h	Com_SignalIdType
ComStack_Types	ComStack_Types.h	NetworkHandleType
Std	Std_Types.h	Std_ReturnType
	Std_Types.h	Std_VersionInfoType

### ](SRS\_BSW\_00301)

## 8.2 Type definitions

### 8.2.1 Nm\_ModeType

### [SWS\_Nm\_00274] [

Name	Nm_ModeType		
Kind	Enumeration		
Range	NM_MODE_BUS_SLEEP	-	Bus-Sleep Mode
	NM_MODE_PREPARE_ BUS_SLEEP	-	Prepare-Bus Sleep Mode
	NM_MODE_ SYNCHRONIZE	-	Synchronize Mode
	NM_MODE_NETWORK	-	Network Mode
Description	Operational modes of the network management.		
Available via	NmStack_types.h		

### ](SRS\_Nm\_00044)

### 8.2.2 Nm\_StateType

### [SWS\_Nm\_00275] [



Name	Nm_StateType		
Kind	Enumeration		
Range	NM_STATE_UNINIT	0x00	Uninitialized State
5	NM_STATE_BUS_SLEEP	0x01	Bus-Sleep State
	NM_STATE_PREPARE_ BUS_SLEEP	0x02	Prepare-Bus State
	NM_STATE_READY_ SLEEP	0x03	Ready Sleep State
	NM_STATE_NORMAL_ OPERATION	0x04	Normal Operation State
	NM_STATE_REPEAT_ MESSAGE	0x05	Repeat Message State
	NM_STATE_ SYNCHRONIZE	0x06	Synchronize State
	NM_STATE_OFFLINE	0x07	Offline State
Description	States of the network management state machine.		
Available via	NmStack_types.h		

## ](SRS\_Nm\_00050)

### 8.2.3 Nm\_BusNmType

## [SWS\_Nm\_00276] [

Name	Nm_BusNmType		
Kind	Enumeration		
Range	NM_BUSNM_CANNM	-	CAN NM type
	NM_BUSNM_FRNM	-	FR NM type
	NM_BUSNM_UDPNM	-	UDP NM type
	NM_BUSNM_GENERICNM	-	Generic NM type
	NM_BUSNM_UNDEF	-	NM type undefined; it shall be defined as FFh
	NM_BUSNM_J1939NM	-	SAE J1939 NM type (address claiming)
	NM_BUSNM_LOCALNM	-	Local NM Type
Description	BusNm Type	•	
Available via	NmStack_types.h		

### ](SRS\_Nm\_00044, SRS\_Nm\_00154, SRS\_Nm\_02515)

### 8.2.4 Nm\_ConfigType

[SWS\_Nm\_00282] [



Name	Nm_ConfigType	
Kind	Structure	
Elements	implementation specific	
	Туре	-
	Comment	-
Description	Configuration data structure of the Nm module.	
Available via	Nm.h	

### ](SRS\_BSW\_00414)

## 8.3 Function definitions

### 8.3.1 Standard services provided by NM Interface

### 8.3.1.1 Nm\_Init

## [SWS\_Nm\_00030] [

Service Name	Nm_Init		
Syntax	<pre>void Nm_Init (     const Nm_ConfigType* ConfigPtr )</pre>		
Service ID [hex]	0x00		
Sync/Async	Synchronous		
Reentrancy	Non Reentrant		
Parameters (in)	ConfigPtr Pointer to the selected configuration set.		
Parameters (inout)	None		
Parameters (out)	None		
Return value	None		
Description	Initializes the NM Interface.		
Available via	Nm.h		

# ](SRS\_BSW\_00101, SRS\_BSW\_00344, SRS\_BSW\_00358, SRS\_BSW\_00405, SRS\_BSW\_00414)

**[SWS\_Nm\_00127]** [Caveats of Nm\_Init: This service function has to be called after the initialization of the respective bus interface.] (SRS\_BSW\_00101, SRS\_BSW\_00416)

[SWS\_Nm\_00283] [The Configuration pointer ConfigPtr shall always have a NULL\_PTR value.](SRS\_BSW\_00414)

**Note:** The Configuration pointer ConfigPtr is currently not used and shall therefore be set NULL\_PTR value.



### 8.3.1.2 Nm\_PassiveStartUp

### [SWS\_Nm\_00031] [

Service Name	Nm PassiveStartUp		
Syntax	Std_ReturnType Nm_PassiveStartUp ( NetworkHandleType NetworkHandle )		
Service ID [hex]	0x01		
Sync/Async	Asynchronous		
Reentrancy	Non-reentrant for the same NetworkHandle, reentrant otherwise		
Parameters (in)	NetworkHandle Identification of the NM-channel		
Parameters (inout)	None		
Parameters (out)	None		
Return value	Std_ReturnType       E_OK: No error         E_NOT_OK: Passive start of network management has failed         NetworkHandle does not exist (development only)         Module not yet initialized (development only)		
Description	This function calls the <busnm>_PassiveStartUp function in case NmBusType is not set to NM_BUSNM_LOCALNM (e.g. CanNm_PassiveStartUp function is called for NM_BUSNM_CANNM).</busnm>		
Available via	Nm.h		

](SRS\_Nm\_00046, SRS\_Nm\_00051, SRS\_Nm\_00151, SRS\_Nm\_02513, SRS\_Nm\_-02536)

[SWS\_Nm\_00128] [Caveats of Nm\_PassiveStartUp: The **<BusNm>** and the **Nm** itself are initialized correctly.](*SRS\_BSW\_00101, SRS\_BSW\_00416*)

### 8.3.1.3 Nm\_NetworkRequest

### [SWS\_Nm\_00032] [

Service Name	Nm_NetworkRequest	Nm_NetworkRequest		
Syntax	Std_ReturnType Nm_NetworkRequest ( NetworkHandleType NetworkHandle )			
Service ID [hex]	0x02	0x02		
Sync/Async	Asynchronous	Asynchronous		
Reentrancy	Non-reentrant for the same	Non-reentrant for the same NetworkHandle, reentrant otherwise		
Parameters (in)	NetworkHandle Identification of the NM-channel			
Parameters (inout)	None			
Parameters (out)	None			
		$\nabla$		



$\bigtriangleup$			
Return value	Std_ReturnType	E_OK: No error E_NOT_OK: Requesting of bus communication has failed	
		NetworkHandle does not exist (development only) Module not yet initialized (development only)	
Description	This function calls the <busnm>_NetworkRequest (e.g. CanNm_NetworkRequest function is called if channel is configured as CAN) function in case NmBusType is not set to NM_BUSNM_LOCALNM.</busnm>		
Available via	Nm.h		

### ](SRS\_Nm\_00046, SRS\_Nm\_00047, SRS\_Nm\_00051, SRS\_Nm\_02513)

**[SWS\_Nm\_00129]** [Caveats of Nm\_NetworkRequest: The **<BusNm>** and the **Nm** itself are initialized correctly.] (*SRS\_BSW\_00101, SRS\_BSW\_00416*)

[SWS\_Nm\_00130] [If Nm\_NetworkRequest is called with a network handle where NmPassiveModeEnabled is set to TRUE it shall not execute any functionality and return with E\_NOT\_OK. If NmDevErrorDetect is set to TRUE then it shall raise the error NM\_E\_INVALID\_CHANNEL in this case.](SRS\_Nm\_00150)

### 8.3.1.4 Nm\_NetworkRelease

### [SWS\_Nm\_00046] [

Service Name	Nm_NetworkRelease	Nm_NetworkRelease		
Syntax	Std_ReturnType Nm_NetworkRelease ( NetworkHandleType NetworkHandle )			
Service ID [hex]	0x03			
Sync/Async	Asynchronous	Asynchronous		
Reentrancy	Non-reentrant for the same NetworkHandle, reentrant otherwise			
Parameters (in)	NetworkHandle Identification of the NM-channel			
Parameters (inout)	None			
Parameters (out)	None			
Return value	Std_ReturnType       E_OK: No error         E_NOT_OK: Releasing of bus communication has failed         NetworkHandle does not exist (development only)         Module not yet initialized (development only)			
Description	This function calls the <busnm>_NetworkRelease bus specific function in case NmBusType is not set to NM_BUSNM_LOCALNM (e.g. CanNm_NetworkRelease function is called if channel is configured as CAN).</busnm>			
Available via	Nm.h			

### ](SRS\_Nm\_00048, SRS\_Nm\_00051)

**[SWS\_Nm\_00131]** [Caveats of Nm\_NetworkRelease: The **<BusNm>** and the **Nm** itself are initialized correctly.] (*SRS\_BSW\_00101, SRS\_BSW\_00416*)

[SWS\_Nm\_00132] [If Nm\_NetworkRelease is called with a network handle where NmPassiveModeEnabled is set to TRUE it shall not execute any functionality and



return with E\_NOT\_OK. If NmDevErrorDetect is set to TRUE then it shall raise the error NM\_E\_INVALID\_CHANNEL in this case.](SRS\_Nm\_00150)

### 8.3.2 Communication control services provided by NM Interface

The following services are provided by NM Interface to allow the Diagnostic Communication Manager (**DCM**) to control the transmission of NM Messages.

**Note:** To run the coordination algorithm correctly, it has to be ensured that NM PDU transmission ability is enabled before the ECU is shut down. If <BusNm> \_NetworkRelease is called while NM PDU transmission ability is disabled, the ECU will shut down after NM PDU transmission ability has been re-enabled again. Therefore the ECU can also shut down in case of race conditions (e.g. diagnostic session left shortly before enabling communication) or a wrong usage of communication control.

### 8.3.2.1 Nm\_DisableCommunication

Service Name	Nm_DisableCommunic	Nm_DisableCommunication	
Syntax		Std_ReturnType Nm_DisableCommunication ( NetworkHandleType NetworkHandle )	
Service ID [hex]	0x04		
Sync/Async	Asynchronous	Asynchronous	
Reentrancy	Non-reentrant for the s	Non-reentrant for the same NetworkHandle, reentrant otherwise	
Parameters (in)	NetworkHandle	Identification of the NM-channel	
Parameters (inout)	None	None	
Parameters (out)	None	None	
Return value	Std_ReturnType	E_OK: No error E_NOT_OK: Disabling of NM PDU transmission ability has failed.	
		NetworkHandle does not exist (development only) Module not yet initialized (development only)	
Description	shall be called in case	Disables the NM PDU transmission ability. For that purpose <busnm>_DisableCommunication shall be called in case NmBusType is not set to NM_BUSNM_LOCALNM (e.g. CanNm_Disable Communication function is called if channel is configured as CAN).</busnm>	
Available via	Nm.h	Nm.h	

### [SWS\_Nm\_00033] [

## ](SRS\_Nm\_02513, SRS\_Nm\_02512)

[SWS\_Nm\_00133] [Caveats of Nm\_DisableCommunication: The **<BusNm>** and the **Nm** itself are initialized correctly.] (*SRS\_BSW\_00101, SRS\_BSW\_00416*)

[SWS\_Nm\_00134] [Configuration of Nm\_DisableCommunication: This function is only available if NmComControlEnabled is set to TRUE.] (SRS\_Nm\_00150)



and return with E\_NOT\_OK. If NmDevErrorDetect is set to TRUE then it shall raise the error NM\_E\_INVALID\_CHANNEL in this case. (*SRS\_Nm\_00150*)

### 8.3.2.2 Nm\_EnableCommunication

### [SWS\_Nm\_00034] [

Service Name	Nm_EnableCommunication	
Syntax	<pre>Std_ReturnType Nm_EnableCommunication (     NetworkHandleType NetworkHandle )</pre>	
Service ID [hex]	0x05	
Sync/Async	Asynchronous	
Reentrancy	Non-reentrant for the same NetworkHandle, reentrant otherwise	
Parameters (in)	NetworkHandle	Identification of the NM-channel
Parameters (inout)	None	
Parameters (out)	None	
Return value	Std_ReturnType	E_OK: No error E_NOT_OK: Enabling of NM PDU transmission ability has failed. NetworkHandle does not exist (development only)
		Module not yet initialized (development only)
Description	Enables the NM PDU transmission ability. For that purpose <busnm>_EnableCommunication shall be called in case NmBusType is not set to NM_BUSNM_LOCALNM. (e.g. CanNm_Enable Communication function is called if channel is configured as CAN).</busnm>	
Available via	Nm.h	

### ](SRS\_Nm\_00047, SRS\_Nm\_02512)

[SWS\_Nm\_00135] [Caveats of Nm\_EnableCommunication: The **<BusNm>** and the Nm itself are initialized correctly.] (*SRS\_BSW\_00101, SRS\_BSW\_00416*)

[SWS\_Nm\_00136] [Configuration of Nm\_EnableCommunication: This function is only available if NmComControlEnabled is set to TRUE.] (SRS\_Nm\_00150)

**[SWS\_Nm\_00287]** [If Nm\_EnableCommunication is called with a network handle where NmPassiveModeEnabled is set to TRUE it shall not execute any functionality and return with E\_NOT\_OK. If NmDevErrorDetect is set to TRUE then it shall raise the error NM\_E\_INVALID\_CHANNEL in this case.] (SRS\_Nm\_00150)

### 8.3.3 Extra services provided by NM Interface

The following services are provided by NM Interface for OEM specific extensions of the NM stack and are not required by any AUTOSAR module.



### 8.3.3.1 Nm\_SetUserData

### [SWS\_Nm\_00035] [

Service Name	Nm_SetUserData	
Syntax	<pre>Std_ReturnType Nm_SetUserData (    NetworkHandleType NetworkHandle,    const uint8* nmUserDataPtr )</pre>	
Service ID [hex]	0x06	
Sync/Async	Synchronous	
Reentrancy	Non-reentrant for the same NetworkHandle, reentrant otherwise	
Parameters (in)	NetworkHandle Identification of the NM-channel	
	nmUserDataPtr	User data for the next transmitted NM message
Parameters (inout)	None	
Parameters (out)	None	
Return value	Std_ReturnType	E_OK: No error E_NOT_OK: Setting of user data has failed
		NetworkHandle does not exist (development only) Module not yet initialized (development only)
Description	Set user data for NM messages transmitted next on the bus. For that purpose <busnm>_Set UserData shall be called in case NmBusType is not set to NM_BUSNM_LOCALNM. (e.g. Can Nm_SetUserData function is called if channel is configured as CAN).</busnm>	
Available via	Nm.h	

### ](SRS\_Nm\_02503)

[SWS\_Nm\_00137] [Caveats of Nm\_SetUserData: The **<BusNm>** and the **Nm** itself are initialized correctly.](*SRS\_BSW\_00101, SRS\_BSW\_00416*)

[SWS\_Nm\_00138] [Configuration of Nm\_SetUserData: This function is only available if NmUserDataEnabled is set to TRUE.](SRS\_Nm\_00150)

**[SWS\_Nm\_00288]** [If Nm\_SetUserData is called with a network handle where Nm-PassiveModeEnabled is set to TRUE it shall not execute any functionality and return with E\_NOT\_OK. If NmDevErrorDetect is set to TRUE then it shall raise the error NM\_E\_INVALID\_CHANNEL in this case.] (SRS\_Nm\_00150)

[SWS\_Nm\_00241] [Configuration of Nm\_SetUserData: If NmComUserDataSupport is TRUE the API Nm\_SetUserData shall not be available.](SRS\_Nm\_00150)

### 8.3.3.2 Nm\_GetUserData

[SWS\_Nm\_00036] [



Service Name	Nm_GetUserData	
Syntax	<pre>Std_ReturnType Nm_GetUserData (     NetworkHandleType NetworkHandle,     uint8* nmUserDataPtr )</pre>	
Service ID [hex]	0x07	
Sync/Async	Synchronous	
Reentrancy	Reentrant	
Parameters (in)	NetworkHandle	Identification of the NM-channel
Parameters (inout)	None	
Parameters (out)	nmUserDataPtr	Pointer where user data out of the last successfully received NM message shall be copied to
Return value	Std_ReturnType	E_OK: No error E_NOT_OK: Getting of user data has failed NetworkHandle does not exist (development only) Module not yet initialized (development only)
Description	Get user data out of the last successfully received NM message. For that purpose <busnm>_ GetUserData shall be called in case NmBusType is not set to NM_BUSNM_LOCALNM. (e.g. CanNm_GetUserData function is called if channel is configured as CAN).</busnm>	
Available via	Nm.h	

### ](SRS\_Nm\_02504)

**[SWS\_Nm\_00139]** [Caveats of Nm\_GetUserData: The **<BusNm>** and the **Nm** itself are initialized correctly.] (*SRS\_BSW\_00101, SRS\_BSW\_00416*)

[SWS\_Nm\_00140] [Configuration of Nm\_GetUserData: This function is only available if NmUserDataEnabled is set to TRUE.](SRS\_Nm\_00150)

### 8.3.3.3 Nm\_GetPduData

### [SWS\_Nm\_00037] [

Service Name	Nm_GetPduData	Nm_GetPduData	
Syntax	<pre>Std_ReturnType Nm_GetPduData (    NetworkHandleType NetworkHandle,    uint8* nmPduData )</pre>		
Service ID [hex]	0x08	0x08	
Sync/Async	Synchronous	Synchronous	
Reentrancy	Reentrant	Reentrant	
Parameters (in)	NetworkHandle	Identification of the NM-channel	
Parameters (inout)	None	None	
Parameters (out)	nmPduData	Pointer where NM PDU shall be copied to.	
		$\nabla$	



$\Delta$		
Return value	Std_ReturnType	E_OK: No error E_NOT_OK: Getting of NM PDU data has failed
		NetworkHandle does not exist (development only) Module not yet initialized (development only)
Description	Get the whole PDU data out of the most recently received NM message. For that purpose <bus nm="">_GetPduData shall be called in case NmBusType is not set to NM_BUSNM_LOCALNM. (e.g. CanNm_GetPduData function is called if channel is configured as CAN).</bus>	
Available via	Nm.h	

### ](SRS\_Nm\_02506)

**[SWS\_Nm\_00141]** [Caveats of Nm\_GetPduData: The **<BusNm>** and the **Nm** itself are initialized correctly.](*SRS\_BSW\_00101, SRS\_BSW\_00416*)

### 8.3.3.4 Nm\_RepeatMessageRequest

### [SWS\_Nm\_00038] [

Service Name	Nm_RepeatMessageReque	st	
Syntax	<pre>Std_ReturnType Nm_RepeatMessageRequest (     NetworkHandleType NetworkHandle )</pre>		
Service ID [hex]	0x09		
Sync/Async	Asynchronous	Asynchronous	
Reentrancy	Non-reentrant for the same NetworkHandle, reentrant otherwise		
Parameters (in)	NetworkHandle	Identification of the NM-channel	
Parameters (inout)	None		
Parameters (out)	None		
Return value	Std_ReturnType	E_OK: No error E_NOT_OK: Setting of Repeat Message Request Bit has failed	
		NetworkHandle does not exist (development only) Module not yet initialized (development only)	
Description	Set Repeat Message Request Bit for NM messages transmitted next on the bus. For that purpose <busnm>_RepeatMessageRequest shall be called in case NmBusType is not set to NM_BUSNM_LOCALNM. (e.g. CanNm_RepeatMessageRequest function is called if channel is configured as CAN). This will force all nodes on the bus to transmit NM messages so that they can be identified.</busnm>		
Available via	Nm.h		

### ](SRS\_Nm\_00153)

[SWS\_Nm\_00143] [Caveats of Nm\_RepeatMessageRequest: The <BusNm> and the Nm itself are initialized correctly.] (SRS\_BSW\_00101, SRS\_BSW\_00416)

[SWS\_Nm\_00289] [If Nm\_RepeatMessageRequest is called with a network handle where NmPassiveModeEnabled is set to TRUE it shall not execute any functionality and return with E\_NOT\_OK. If NmDevErrorDetect is set to TRUE then it shall raise the error NM\_E\_INVALID\_CHANNEL in this case.] (SRS\_Nm\_00150)



### 8.3.3.5 Nm\_GetNodeldentifier

### [SWS\_Nm\_00039] [

Service Name	Nm_GetNodeldentifier	
Service Maine		
Syntax	<pre>Std_ReturnType Nm_GetNodeIdentifier (     NetworkHandleType NetworkHandle,     uint8* nmNodeIdPtr )</pre>	
Service ID [hex]	0x0a	
Sync/Async	Synchronous	
Reentrancy	Non-reentrant for the same NetworkHandle, reentrant otherwise	
Parameters (in)	NetworkHandle	Identification of the NM-channel
Parameters (inout)	None	
Parameters (out)	nmNodeldPtr	Pointer where node identifier out of the last successfully received NM-message shall be copied to
Return value	Std_ReturnType	E_OK: No error E_NOT_OK: Getting of the node identifier out of the last received NM-message has failed
		NetworkHandle does not exist (development only) Module not yet initialized (development only)
Description	Get node identifier out of the last successfully received NM-message. The function <busnm>_ GetNodeldentifier shall be called in case NmBusType is not set to NM_BUSNM_LOCALNM. (e.g. CanNm_GetNodeldentifier function is called if channel is configured as CAN).</busnm>	
Available via	Nm.h	

### ](SRS\_Nm\_02505)

[SWS\_Nm\_00145] [Caveats of Nm\_GetNodeIdentifier: The <BusNm> and the Nm itself are initialized correctly.] (SRS\_BSW\_00101, SRS\_BSW\_00416)

### 8.3.3.6 Nm\_GetLocalNodeldentifier

### [SWS\_Nm\_00040] [

Service Name	Nm_GetLocalNodeldentifie	Nm_GetLocalNodeIdentifier	
Syntax	<pre>Std_ReturnType Nm_GetLocalNodeIdentifier (    NetworkHandleType NetworkHandle,    uint8* nmNodeIdPtr )</pre>		
Service ID [hex]	0x0b	0x0b	
Sync/Async	Synchronous		
Reentrancy	Non-reentrant for the same	Non-reentrant for the same NetworkHandle, reentrant otherwise	
Parameters (in)	NetworkHandle	Identification of the NM-channel	
Parameters (inout)	None	None	
Parameters (out)	nmNodeldPtr	Pointer where node identifier of the local node shall be copied to	



$\Delta$		
Return value	Std_ReturnType	E_OK: No error E_NOT_OK: Getting of the node identifier of the local node has failed
		NetworkHandle does not exist (development only) Module not yet initialized (development only)
Description	Get node identifier configured for the local node. For that purpose <busnm>_GetLocalNode Identifier shall be called in case NmBusType is not set to NM_BUSNM_LOCALNM. (e.g. Can Nm_GetLocalNodeIdentifier function is called if channel is configured as CAN).</busnm>	
Available via	Nm.h	

### ](SRS\_Nm\_02508)

[SWS\_Nm\_00147] [Caveats of Nm\_GetLoclaNodeIdentifier: The <BusNm> and the Nm itself are initialized correctly.](SRS\_BSW\_00101, SRS\_BSW\_00416)

### 8.3.3.7 Nm\_CheckRemoteSleepIndication

### [SWS\_Nm\_00042] [

Service Name	Nm_CheckRemoteSleepIn	dication	
Syntax	<pre>Std_ReturnType Nm_CheckRemoteSleepIndication (     NetworkHandleType nmNetworkHandle,     boolean* nmRemoteSleepIndPtr )</pre>		
Service ID [hex]	0x0d		
Sync/Async	Synchronous	Synchronous	
Reentrancy	Non-reentrant for the same NetworkHandle, reentrant otherwise		
Parameters (in)	nmNetworkHandle	Identification of the NM-channel	
Parameters (inout)	None		
Parameters (out)	nmRemoteSleepIndPtr	Pointer where check result of remote sleep indication shall be copied to	
Return value	Std_ReturnType	E_OK: No error E_NOT_OK: Checking of remote sleep indication bits has failed NetworkHandle does not exist (development only) Module not yet initialized (development only)	
Description	Check if remote sleep indication takes place or not. For that purpose <busnm>_CheckRemote SleepIndication shall be called in case NmBusType is not set to NM_BUSNM_LOCALNM. (e.g. CanNm_CheckRemoteSleepIndication function is called if channel is configured as CAN).</busnm>		
Available via	Nm.h		

### ](SRS\_Nm\_02513)

[SWS\_Nm\_00149] [Caveats of Nm\_CheckRemoteSleepIndication: The <BusNm> and the Nm itself are initialized correctly.](SRS\_BSW\_00101, SRS\_BSW\_00416)

[SWS\_Nm\_00290] [If Nm\_CheckRemoteSleepIndication is called with a network handle where NmPassiveModeEnabled is set to TRUE it shall not execute any func-



tionality and return with E\_NOT\_OK. If NmDevErrorDetect is set to TRUE then it shall raise the error NM\_E\_INVALID\_CHANNEL in this case. (*SRS\_Nm\_00150*)

**[SWS\_Nm\_00150]** [Configuration of Nm\_CheckRemoteSleepIndication: This function is only available if NmRemoteSleepIndEnabled is set to TRUE.](*SRS\_Nm\_-00150*)

### 8.3.3.8 Nm\_GetState

### [SWS\_Nm\_00043] [

Service Name	Nm_GetState	Nm_GetState	
Syntax	<pre>Std_ReturnType Nm_GetState (    NetworkHandleType nmNetworkHandle,    Nm_StateType* nmStatePtr,    Nm_ModeType* nmModePtr )</pre>		
Service ID [hex]	0x0e		
Sync/Async	Synchronous	Synchronous	
Reentrancy	Reentrant	Reentrant	
Parameters (in)	nmNetworkHandle	Identification of the NM-channel	
Parameters (inout)	None	None	
Parameters (out)	nmStatePtr	Pointer where state of the network management shall be copied to	
	nmModePtr	Pointer to the location where the mode of the network management shall be copied to	
Return value	Std_ReturnType	E_OK: No error E_NOT_OK: Getting of NM state has failed	
		NetworkHandle does not exist (development only) Module not yet initialized (development only)	
Description	called in case NmBusType	Returns the state of the network management. The function <busnm>_GetState shall be called in case NmBusType is not set to NM_BUSNM_LOCALNM. (e.g. CanNm_GetState function is called if channel is configured as CAN).</busnm>	
Available via	Nm.h	Nm.h	

### (SRS\_Nm\_00050)

 $\label{eq:sws_Nm_00151} $ [Caveats of Nm_GetState: The <BusNm> and the Nm itself are initialized correctly.] $ (SRS_BSW_00101, SRS_BSW_00416) $ $ (SRS_BSW_00416) $ $ (SRS_BSW_00416) $ $ (SRS_BSW_00101, SRS_BSW_00416) $ $ (SRS_BSW_00416) $ $ (SRS_BSW$ 

### 8.3.3.9 Nm\_GetVersionInfo

[SWS\_Nm\_00044] [



Service Name	Nm_GetVersionInfo	
Syntax	<pre>void Nm_GetVersionInfo (     Std_VersionInfoType* nmVerInfoPtr )</pre>	
Service ID [hex]	0x0f	
Sync/Async	Synchronous	
Reentrancy	Reentrant	
Parameters (in)	None	
Parameters (inout)	None	
Parameters (out)	nmVerInfoPtr	Pointer to where to store the version information of this module.
Return value	None	
Description	This service returns the version information of this module.	
Available via	Nm.h	

](SRS\_BSW\_00003, SRS\_BSW\_00407, SRS\_BSW\_00482)

## 8.4 Call-back notifications

Callback notifications are called by the lower layer's bus-specific Network Management modules. For the Base functionality of Nm (section 7.1) the call-backs shall be forwarded to the upper layer's ComM. For the NM Coordinator functionality of Nm (section 7.2) the call-backs will provide indications used to control the NM Coordinator.

**[SWS\_Nm\_00028]** [All callbacks of the Nm shall assume that they can run either in task or in interrupt context.] (*SRS\_BSW\_00333*)

### 8.4.1 Standard Call-back notifications

### 8.4.1.1 Nm\_NetworkStartIndication

### [SWS\_Nm\_00154] [

Service Name	Nm_NetworkStartIndication	
Syntax	void Nm_NetworkStartIndication ( NetworkHandleType nmNetworkHandle )	
Service ID [hex]	0x11	
Sync/Async	Asynchronous	
Reentrancy	Reentrant	
Parameters (in)	nmNetworkHandle	Identification of the NM-channel
Parameters (inout)	None	



 $\triangle$ 

Parameters (out)	None
Return value	None
Description	Notification that a NM-message has been received in the Bus-Sleep Mode, what indicates that some nodes in the network have already entered the Network Mode.
Available via	Nm.h

# (SRS\_BSW\_00359, SRS\_Nm\_02513)

**[SWS\_Nm\_00155]** [The indication through callback function Nm\_Network-StartIndication: shall be forwarded to **ComM** by calling the ComM\_Nm\_-NetworkStartIndication.]*(SRS\_Nm\_02513)* 

# 8.4.1.2 Nm\_NetworkMode

### [SWS\_Nm\_00156] [

Service Name	Nm_NetworkMode	Nm_NetworkMode	
Syntax	_	void Nm_NetworkMode ( NetworkHandleType nmNetworkHandle )	
Service ID [hex]	0x12		
Sync/Async	Asynchronous		
Reentrancy	Reentrant		
Parameters (in)	nmNetworkHandle	nmNetworkHandle Identification of the NM-channel	
Parameters (inout)	None	None	
Parameters (out)	None	None	
Return value	None		
Description	Notification that the network management has entered Network Mode.		
Available via	Nm.h	Nm.h	

# ](SRS\_BSW\_00359, SRS\_Nm\_00051)

[SWS\_Nm\_00158] [The indication through callback function Nm\_NetworkMode: shall be forwarded to ComM by calling the ComM\_Nm\_NetworkMode.](SRS\_Nm\_00051)

## 8.4.1.3 Nm\_BusSleepMode

[SWS\_Nm\_00162] [



Service Name	Nm_BusSleepMode	
Syntax	void Nm_BusSleepMode ( NetworkHandleType nmNetworkHandle )	
Service ID [hex]	0x14	
Sync/Async	Asynchronous	
Reentrancy	Reentrant	
Parameters (in)	nmNetworkHandle Identification of the NM-channel	
Parameters (inout)	None	
Parameters (out)	None	
Return value	None	
Description	Notification that the network management has entered Bus-Sleep Mode.	
Available via	Nm.h	

## ](SRS\_BSW\_00359, SRS\_Nm\_00051)

[SWS\_Nm\_00163] [The indication through callback function Nm\_BusSleepMode: shall be forwarded to ComM by calling the ComM\_Nm\_BusSleepMode.](SRS\_Nm\_-00051)

## 8.4.1.4 Nm\_PrepareBusSleepMode

## [SWS\_Nm\_00159] [

Service Name	Nm_PrepareBusSleepMod	Nm_PrepareBusSleepMode	
Syntax	void Nm_PrepareBusSleepMode ( NetworkHandleType nmNetworkHandle )		
Service ID [hex]	0x13		
Sync/Async	Asynchronous		
Reentrancy	Reentrant		
Parameters (in)	nmNetworkHandle	nmNetworkHandle Identification of the NM-channel	
Parameters (inout)	None	None	
Parameters (out)	None	None	
Return value	None		
Description	Notification that the netwo	Notification that the network management has entered Prepare Bus-Sleep Mode.	
Available via	Nm.h		

## ](SRS\_BSW\_00359, SRS\_Nm\_00051)

[SWS\_Nm\_00161] [The indication through callback function Nm\_PrepareBus-SleepMode: shall be forwarded to ComM by calling ComM\_Nm\_PrepareBusSleep-Mode. |(SRS\_Nm\_00051)



# 8.4.1.5 NM\_SynchronizeMode

### [SWS\_Nm\_91002] [

Service Name	Nm_SynchronizeMode	Nm_SynchronizeMode	
Syntax	void Nm_SynchronizeMode ( NetworkHandleType nmNetworkHandle )		
Service ID [hex]	0x21		
Sync/Async	Asynchronous		
Reentrancy	Reentrant but not for the same channel		
Parameters (in)	nmNetworkHandle	nmNetworkHandle Identification of the NM-channel	
Parameters (inout)	None	None	
Parameters (out)	None		
Return value	None		
Description	Notification that the network	Notification that the network management has entered Synchronize Mode.	
Available via	Nm.h		

]()

# 8.4.1.6 Nm\_RemoteSleepIndication

# [SWS\_Nm\_00192] [

Service Name	Nm_RemoteSleepIndicat	Nm_RemoteSleepIndication	
Syntax		<pre>void Nm_RemoteSleepIndication (     NetworkHandleType nmNetworkHandle )</pre>	
Service ID [hex]	0x17	0x17	
Sync/Async	Asynchronous	Asynchronous	
Reentrancy	Reentrant	Reentrant	
Parameters (in)	nmNetworkHandle	nmNetworkHandle Identification of the NM-channel	
Parameters (inout)	None	None	
Parameters (out)	None	None	
Return value	None	None	
Description		Notification that the network management has detected that all other nodes on the network are ready to enter Bus-Sleep Mode.	
Available via	Nm.h		

# ](SRS\_BSW\_00359, SRS\_Nm\_00052)

[SWS\_Nm\_00277] [Configuration of Nm\_RemoteSleepIndication: This function is only available if NmRemoteSleepIndEnabled is set to TRUE.] (SRS\_Nm\_00150)

The notification that all other nodes on the network are ready to enter Bus-Sleep Mode is only needed for internal purposes of the NM Coordinator.



**Note:** When *NM Coordinator functionality* is disabled *Nm\_RemoteSleepIndication* can be an empty function.

# 8.4.1.7 Nm\_RemoteSleepCancellation

## [SWS\_Nm\_00193] [

Service Name	Nm_RemoteSleepCance	Nm_RemoteSleepCancellation	
Syntax		<pre>void Nm_RemoteSleepCancellation (     NetworkHandleType nmNetworkHandle )</pre>	
Service ID [hex]	0x18	0x18	
Sync/Async	Asynchronous	Asynchronous	
Reentrancy	Reentrant	Reentrant	
Parameters (in)	nmNetworkHandle	nmNetworkHandle Identification of the NM-channel	
Parameters (inout)	None	None	
Parameters (out)	None	None	
Return value	None	None	
Description		Notification that the network management has detected that not all other nodes on the network are longer ready to enter Bus-Sleep Mode.	
Available via	Nm.h		

## ](SRS\_BSW\_00359, SRS\_Nm\_02509)

[SWS\_Nm\_00278] [Configuration of Nm\_RemoteSleepCancellation: This function is only available if NmRemoteSleepIndEnabled is set to TRUE.](SRS\_Nm\_-00150)

The notification that not all other nodes on the network are longer ready to enter Bus-Sleep Mode is only needed for internal purposes of the NM Coordinator.

**Note:** When *NM Coordinator functionality* is disabled Nm\_RemoteSleepCancellation can be an empty function.

# 8.4.1.8 Nm\_SynchronizationPoint

## [SWS\_Nm\_00194] [

Service Name	Nm_SynchronizationPoint	
Syntax	<pre>void Nm_SynchronizationPoint (     NetworkHandleType nmNetworkHandle )</pre>	
Service ID [hex]	0x19	
$\overline{\nabla}$		



#### $\triangle$

Sync/Async	Asynchronous	
Reentrancy	Reentrant	
Parameters (in)	nmNetworkHandle Identification of the NM-channel	
Parameters (inout)	None	
Parameters (out)	None	
Return value	None	
Description	Notification to the NM Coordinator functionality that this is a suitable point in time to initiate the coordinated shutdown on.	
Available via	Nm.h	

## ](SRS\_BSW\_00359, SRS\_Nm\_02516)

The notification that this is a suitable point in time to initiate the coordinated shutdown is only needed for internal purposes of the NM Coordinator.

# 8.4.1.9 Nm\_CoordReadyToSleepIndication

## [SWS\_Nm\_00254] [

Service Name	Nm_CoordReadyToSleepIr	Nm_CoordReadyToSleepIndication	
Syntax	<pre>void Nm_CoordReadyToSleepIndication (     NetworkHandleType nmChannelHandle )</pre>		
Service ID [hex]	0x1e		
Sync/Async	Synchronous		
Reentrancy	Non Reentrant		
Parameters (in)	nmChannelHandle	nmChannelHandle Identification of the NM-channel	
Parameters (inout)	None		
Parameters (out)	None	None	
Return value	None		
Description	Sets an indication, when the NM Coordinator Sleep Ready bit in the Control Bit Vector is set		
Available via	Nm.h		

# ](SRS\_BSW\_00359, SRS\_Nm\_02535)

If NmCoordinatorSyncSupport is set to TRUE, the Nm shall provide the API Nm\_-CoordReadyToSleepIndication.](SRS\_Nm\_00150)

## 8.4.1.10 Nm\_CoordReadyToSleepCancellation

[SWS\_Nm\_00272] [



Service Name	Nm_CoordReadyToSleepCancellation	
Syntax	void Nm_CoordReadyToSleepCancellation ( NetworkHandleType nmChannelHandle )	
Service ID [hex]	0x1f	
Sync/Async	Synchronous	
Reentrancy	Non Reentrant	
Parameters (in)	nmChannelHandle Identification of the NM-channel	
Parameters (inout)	None	
Parameters (out)	None	
Return value	None	
Description	Cancels an indication, when the NM Coordinator Sleep Ready bit in the Control Bit Vector is set back to 0.	
Available via	Nm.h	

# ](SRS\_BSW\_00359, SRS\_Nm\_02535)

 $\label{eq:sws_Nm_00273} $$ [SWS_Nm_00273] $$ Configuration of Nm_CoordReadyToSleepCancellation: Optional $$ Opti$ 

If NmCoordinatorSyncSupport is set to TRUE, the Nm shall provide the API Nm\_-CoordReadyToSleepCancellation. (SRS\_Nm\_00150)

## 8.4.2 Extra Call-back notifications

The following call-back notifications are provided by NM Interface for OEM specific extensions of bus specific NM components and are not required by any AUTOSAR module. In the context of the Basic functionality and NM Coordinator functionality they have no specific usage.

## 8.4.2.1 Nm\_PduRxIndication

[SWS\_Nm\_00112] [

Service Name	Nm_PduRxIndication	
Syntax	void Nm_PduRxIndication ( NetworkHandleType nmNetworkHandle )	
Service ID [hex]	0x15	
Sync/Async	Asynchronous	
Reentrancy	Reentrant	
Parameters (in)	nmNetworkHandle	Identification of the NM-channel

 $\bigtriangledown$ 



~	
Ľ	7

Parameters (inout)	None
Parameters (out)	None
Return value	None
Description	Notification that a NM message has been received.
Available via	Nm.h

# ](SRS\_BSW\_00359)

The notification that an NM message has been received is only needed for OEM specific extensions of the *NM Coordinator*.

[SWS\_Nm\_00164] [Configuration of Nm\_PduRxIndication: This function is only available if NmPduRxIndicationEnabled is set to TRUE.](SRS\_Nm\_00150)

## 8.4.2.2 Nm\_StateChangeNotification

# [SWS\_Nm\_00114] [

Service Name	Nm_StateChangeNotification	Nm_StateChangeNotification	
Syntax	<pre>void Nm_StateChangeNotification (     NetworkHandleType nmNetworkHandle,     Nm_StateType nmPreviousState,     Nm_StateType nmCurrentState )</pre>		
Service ID [hex]	0x16		
Sync/Async	Asynchronous		
Reentrancy	Reentrant		
Parameters (in)	nmNetworkHandle	Identification of the NM-channel	
	nmPreviousState	Previous state of the NM-channel	
	nmCurrentState	Current (new) state of the NM-channel	
Parameters (inout)	None		
Parameters (out)	None		
Return value	None		
Description	Notification that the state of the lower layer <busnm> has changed.</busnm>		
Available via	Nm.h		

## ](SRS\_BSW\_00359, SRS\_Nm\_00050)

The notification that the state of the bus-specific NM has changed is only needed for OEM specific extensions of the NM Coordinator.

**[SWS\_Nm\_00165]** [Configuration of Nm\_StateChangeNotification: This function is only available if NmStateChangeIndEnabled is set to TRUE.](*SRS\_Nm\_-00150*)



# 8.4.2.3 Nm\_RepeatMessageIndication

### [SWS\_Nm\_00230] [

Service Name	Nm_RepeatMessageIndica	Nm_RepeatMessageIndication	
Syntax	<pre>void Nm_RepeatMessageIndication (     NetworkHandleType nmNetworkHandle )</pre>		
Service ID [hex]	0x1a		
Sync/Async	Asynchronous	Asynchronous	
Reentrancy	Reentrant	Reentrant	
Parameters (in)	nmNetworkHandle	Identification of the NM-channel	
Parameters (inout)	None		
Parameters (out)	None		
Return value	None		
Description	Service to indicate that an NM message with set Repeat Message Request Bit has been received.		
Available via	Nm.h		

# ](SRS\_BSW\_00359, SRS\_Nm\_00153)

The notification that an NM message with the set Repeat Message Bit has been received is only needed for OEM specific extensions of the NM Coordinator.

# 8.4.2.4 Nm\_TxTimeoutException

#### [SWS\_Nm\_00234] [

Service Name	Nm_TxTimeoutException	
Syntax	void Nm_TxTimeoutException ( NetworkHandleType nmNetworkHandle )	
Service ID [hex]	0x1b	
Sync/Async	Asynchronous	
Reentrancy	Reentrant	
Parameters (in)	nmNetworkHandle –	
Parameters (inout)	None	
Parameters (out)	None	
Return value	None	
Description	Service to indicate that an attempt to send an NM message failed.	
Available via	Nm.h	

# ](SRS\_BSW\_00359)

The notification that an attempt to send an NM message failed is only needed for OEM specific extensions of the Nm.



# 8.4.2.5 Nm\_CarWakeUpIndication

### [SWS\_Nm\_00250] [

Service Name	Nm_CarWakeUpIndicatio	Nm_CarWakeUpIndication	
Syntax	void Nm_CarWakeUpIndication ( NetworkHandleType nmChannelHandle )		
Service ID [hex]	0x1d	0x1d	
Sync/Async	Synchronous	Synchronous	
Reentrancy	Reentrant	Reentrant	
Parameters (in)	nmChannelHandle	nmChannelHandle Identification of the NM-channel	
Parameters (inout)	None	None	
Parameters (out)	None	None	
Return value	None		
Description	This function is called by a	This function is called by a <bus>Nm to indicate reception of a CWU request.</bus>	
Available via	Nm.h		

## (SRS\_BSW\_00359, SRS\_Nm\_02503)

[SWS\_Nm\_00251] [Configuration of Nm\_CarWakeUpIndication: Optional If NmCarWakeUpRxEnabled is TRUE, The Nm shall provide the API Nm\_CarWake-UpIndication.] (SRS\_Nm\_00150)

# 8.5 Scheduled functions

Since the Base functionality (Chapter 7.1) does not contain any logic that needs to be invoked outside the scope of call from the upper or lower layer, the main function is only needed to implement the NM Coordinator functionality (Chapter 7.2).

**[SWS\_Nm\_00020]** [A scheduled main function shall only contain logic related to the *NM Coordinator functionality.*] (*SRS\_BSW\_00373*)

**[SWS\_Nm\_00121]** [In case the main function is called before the Nm has been initialized, the main function shall immediately return without yielding an error.] (*SRS\_BSW\_00450*)

**Rationale**: In case the NM Coordinator functionality is not used and/or disabled, calling the main function shall not yield in an error, but nothing should be performed.

#### 8.5.1 Nm\_MainFunction

[SWS\_Nm\_00118] [



Service Name	Nm_MainFunction
Syntax	void Nm_MainFunction ( void )
Service ID [hex]	0x10
Description	This function implements the processes of the NM Interface, which need a fix cyclic scheduling.
Available via	SchM_Nm.h

# ](SRS\_BSW\_00424, SRS\_BSW\_00425)

[SWS\_Nm\_00279] [If NmCoordinatorSupportEnabled is set to TRUE, the Nm\_-MainFunction API shall be available.](SRS\_Nm\_00150)

# 8.6 Expected interfaces

This chapter lists all interfaces required from other modules.

### 8.6.1 Mandatory Interfaces

This chapter lists all interfaces required from other modules.

## [SWS\_Nm\_00119] [

API Function	Header File	Description
ComM_Nm_BusSleepMode	ComM_Nm.h	Notification that the network management has entered Bus-Sleep Mode. This callback function should perform a transition of the hardware and transceiver to bus-sleep mode.
ComM_Nm_NetworkMode	ComM_Nm.h	Notification that the network management has entered Network Mode.
ComM_Nm_NetworkStartIndication	ComM_Nm.h	Indication that a NM-message has been received in the Bus Sleep Mode, what indicates that some nodes in the network have already entered the Network Mode.
ComM_Nm_PrepareBusSleepMode	ComM_Nm.h	Notification that the network management has entered Prepare Bus-Sleep Mode. Reentrancy: Reentrant (but not for the same NM-Channel)
ComM_Nm_RestartIndication	ComM_Nm.h	If Nmlf has started to shut down the coordinated busses, AND not all coordinated busses have indicated bus sleep state, AND on at least on one of the coordinated busses NM is restarted, THEN the NM Interface shall call the callback function ComM_ Nm_RestartIndication with the nmNetworkHandle of the channels which have already indicated bus sleep state.

](SRS\_Nm\_02515, SRS\_Nm\_02536)



## 8.6.2 Optional Interfaces

This chapter defines all interfaces that are required to fulfill an optional functionality of the module.

# [SWS\_Nm\_00166] [

API Function	Header File	Description
BswM_Nm_CarWakeUpIndication	BswM_Nm.h	Function called by Nm to indicate a CarWakeup.
CanNm_PassiveStartUp	CanNm.h	Passive startup of the AUTOSAR CAN NM. It triggers the transition from Bus-Sleep Mode or Prepare Bus Sleep Mode to the Network Mode in Repeat Message State.
		Caveats: CanNm is initialized correctly.
Com_SendSignal	Com.h	The service Com_SendSignal updates the signal object identified by SignalId with the signal referenced by the SignalDataPtr parameter.
Det_ReportError	Det.h	Service to report development errors.
FrNm_PassiveStartUp	FrNm.h	Initiates the Passive Startup of the FlexRay NM.
J1939Nm_PassiveStartUp	J1939Nm.h	Passive startup of the NM. It triggers the transition from Bus-Sleep Mode to the Network Mode without requesting the network.
UdpNm_PassiveStartUp	UdpNm.h	Passive startup of the AUTOSAR UdpNm. It triggers the transition from Bus-Sleep Mode or Prepare Bus Sleep Mode to the Network Mode in Repeat Message State.
		Caveats: UdpNm is initialized correctly.

# ](SRS\_Nm\_00150, SRS\_Nm\_02515)

#### 8.6.3 Configurable Interfaces

In this chapter all interfaces are listed where the target function could be configured. The target function is usually a call-back function. The names of these kind of interfaces are not fixed because they are configurable.

## 8.6.3.1 NmCarWakeUpCallout

## [SWS\_Nm\_00291] [

Service Name	<nmcarwakeupcallout></nmcarwakeupcallout>
Syntax	void <nmcarwakeupcallout> ( NetworkHandleType nmNetworkHandle )</nmcarwakeupcallout>

 $\bigtriangledown$ 



Specification of Network Management Interface AUTOSAR CP R19-11

#### $\triangle$

Service ID [hex]	0x20	
Sync/Async	Asynchronous	
Reentrancy	Non Reentrant	
Parameters (in)	nmNetworkHandle	Identification of the NM-channel
Parameters (inout)	None	
Parameters (out)	None	
Return value	None	
Description	Callout function to be called by Nm_CarWakeUpIndication()	
Available via	Nm_Externals.h	

# ](SRS\_Nm\_02504)

# 8.7 Version Check

For details refer to the chapter 5.1.8 "Version Check" in [2, SWS\_BSWGeneral].



# 9 Sequence diagrams

# 9.1 Basic functionality

The role of the *Basic functionality* of the **Nm** is to act as a dispatcher of functions between the ComM and the Bus Specific NM modules. Therefore, no sequence diagram is provided.

# 9.2 Seq of NM Coordinator functionality

Figure shows the sequence diagram for the shutdown of network of the *NM Coordinator* functionality.



Specification of Network Management Interface AUTOSAR CP R19-11

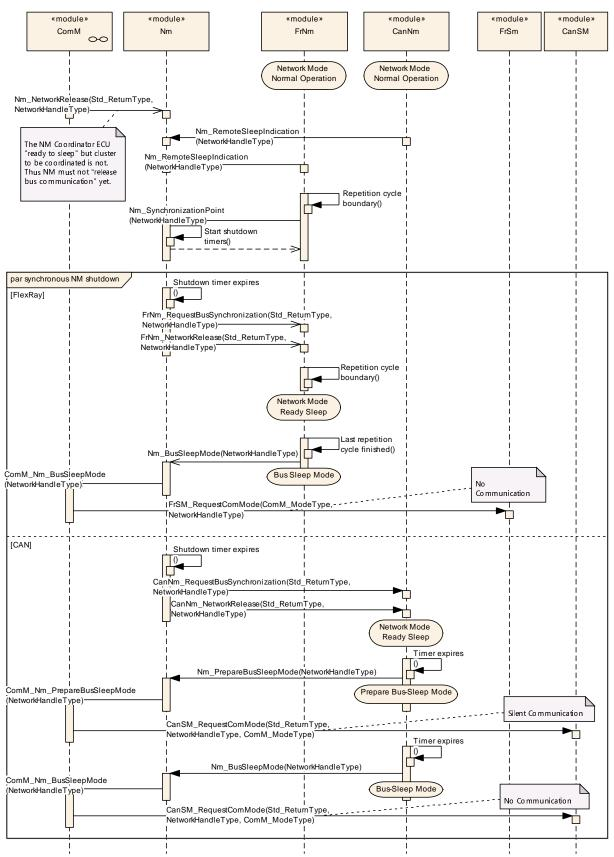


Figure 9.1: Nm Coordination



# 10 Configuration specification

The following chapter contains tables of all configuration parameters and switches used to determine the functional units of the Generic Network Management Interface. The default values of configuration parameters are denoted as bold.

In general, this chapter defines configuration parameters and their clustering into containers. section 10.1 describes fundamentals. section 10.2, section 10.3 and section 10.4 specifies the structure (containers) and the parameters of the Nm. The section 10.5 specifies published information of the Nm.

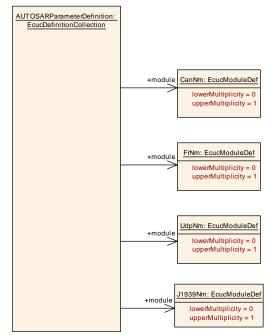


Figure 10.1: Network Management Overview

# 10.1 How to read this chapter

For details refer to the [2, chapter 10.1 "Introduction to configuration specification" in SWS\_BSWGeneral]

# 10.2 Configuration parameters

The following Chapters summarize all configuration parameters for the Nm. The detailed meanings of most parameters are described in chapter 7 and chapter 8. Note that the behavior and configuration of Nm is closely dependent on the behavior and configuration of the different bus specific NM modules used.



#### 10.2.1 Nm

Module SWS Item	ECUC_Nm_0	ECUC_Nm_00243	
Module Name	Nm		
Module Description	The Generic	Network Management Interface module	
Post-Build Variant	false		
Support			
Supported Config	VARIANT-LIN	VARIANT-LINK-TIME, VARIANT-PRE-COMPILE	
Variants			
Included Containers	Included Containers		
Container Name	Multiplicity Scope / Dependency		
NmChannelConfig	1*	This container contains the configuration (parameters) of the bus channel(s). The channel parameter shall be harmonized within the whole communication stack.	
NmGlobalConfig	1	This container contains all global configuration parameters of the Nm Interface.	

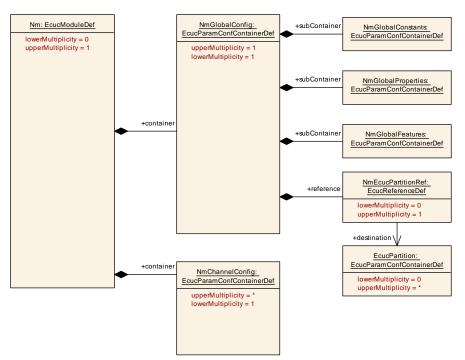


Figure 10.2: Nm configuration container overview

# 10.3 Global configurable parameters

## 10.3.1 NmGlobalConfig

SWS Item	[ECUC_Nm_00196]
Container Name	NmGlobalConfig
Parent Container	Nm



Description	This container contains all global configuration parameters of the Nm Interface.
Configuration Parameters	3

Name	NmEcucPartitionRef [ECUC Nm 00245]			
Parent Container	NmGlobalConfig			
Description	Reference to EcucPartition, where Nm module is assigned to.			
	Tags: ato Status-draft			
	atp.Status=draft			
Multiplicity	01	01		
Туре	Reference to EcucPartition			
Post-Build Variant Multiplicity	false			
Post-Build Variant Value	false			
Multiplicity Configuration Class	Pre-compile time	Х	All Variants	
	Link time	-		
	Post-build time	-		
Value Configuration Class	Pre-compile time	Х	All Variants	
	Link time	-		
	Post-build time	-		
Scope / Dependency	scope: local	•		

Included Containers				
Container Name	Multiplicity	Scope / Dependency		
NmGlobalConstants	1			
NmGlobalFeatures	1			
NmGlobalProperties	1			



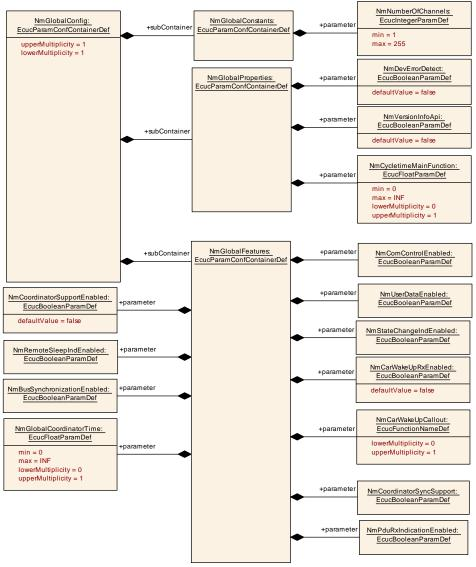


Figure 10.3: NmGlobalConfig overview

# 10.3.2 NmGlobalConstants

SWS Item	[ECUC_Nm_00198]	
Container Name	NmGlobalConstants	
Parent Container	NmGlobalConfig	
Description		
Configuration Parameters		



Name	NmNumberOfChannels [ECUC_Nm_00201]			
Parent Container	NmGlobalConstants	NmGlobalConstants		
Description	Number of NM channels	allowed	within one ECU.	
Multiplicity	1	1		
Туре	EcucIntegerParamDef	EcucIntegerParamDef		
Range	1 255			
Default Value				
Post-Build Variant Value	false			
Value Configuration Class	Pre-compile time	X	All Variants	
	Link time	-		
	Post-build time	-		
Scope / Dependency	scope: local			

### 10.3.3 NmGlobalProperties

SWS Item	[ECUC_Nm_00199]
Container Name	NmGlobalProperties
Parent Container	NmGlobalConfig
Description	
Configuration Parameters	

Name	NmCycletimeMainFunction [ECUC_Nm_00205]		
Parent Container	NmGlobalProperties		
Description	The period between successive calls to the Main Function of the NM Interface in seconds.		
Multiplicity	01		
Туре	EcucFloatParamDef		
Range	]0 INF[		
Default Value		•	
Post-Build Variant Multiplicity	false		
Post-Build Variant Value	false		
Multiplicity Configuration Class	Pre-compile time	X	VARIANT-PRE-COMPILE
	Link time	Х	VARIANT-LINK-TIME
	Post-build time	-	
Value Configuration Class	Pre-compile time	X	VARIANT-PRE-COMPILE
	Link time	Х	VARIANT-LINK-TIME
	Post-build time	-	



Scope / Dependency	scope: local
	dependency: If NmCoordinatorSupportEnabled is set to TRUE, then the NmCycletimeMainFunction shall be configured.
	the rune yole internation and the official be configured.

Name	NmDevErrorDetect [ECUC_	NmDevErrorDetect [ECUC_Nm_00203]		
Parent Container	NmGlobalProperties			
Description	Switches the development e	Switches the development error detection and notification on or off.		
	true: detection and no	<ul> <li>true: detection and notification is enabled.</li> </ul>		
	<ul> <li>false: detection and notification is disabled.</li> </ul>			
Multiplicity	1			
Туре	EcucBooleanParamDef			
Default Value	false			
Post-Build Variant Value	false			
Value Configuration	Pre-compile time	Х	All Variants	
Class				
	Link time	-		
	Post-build time	-		
Scope / Dependency	scope: local	_		

Name	NmVersionInfoApi [ECUC_Nm_00204]			
Parent Container	NmGlobalProperties	NmGlobalProperties		
Description	Pre-processor switch for ena	Pre-processor switch for enabling Version Info API support.		
Multiplicity	1	1		
Туре	EcucBooleanParamDef	EcucBooleanParamDef		
Default Value	false			
Post-Build Variant Value	false			
Value Configuration Class	Pre-compile time	X	All Variants	
	Link time	-		
	Post-build time	_		
Scope / Dependency	scope: local			

### 10.3.4 NmGlobalFeatures

SWS Item	[ECUC_Nm_00200]	
Container Name	NmGlobalFeatures	
Parent Container	NmGlobalConfig	
Description		
Configuration Parameters		



Name	NmBusSynchronizationEnabled [ECUC_Nm_00208]			
Parent Container	NmGlobalFeatures			
Description	Pre-processor switch for enabling bus synchronization support of the <busnm>s. This feature is required for NM Coordinator nodes only.</busnm>			
Multiplicity	1			
Туре	EcucBooleanParamDef			
Default Value				
Post-Build Variant Value	false			
Value Configuration Class	Pre-compile time         X         All Variants			
	Link time	Link time –		
	Post-build time –			
Scope / Dependency	scope: local dependency: This parameter must be enabled if NmCoordinatorSupportEnabled is enabled.			

Name	NmCarWakeUpCallout [ECUC_Nm_00234]		
Parent Container	NmGlobalFeatures		
Description	Name of the callout function to be called if Nm_CarWakeUpIndication() is called. If this parameter is not configured, the Nm will call BswM_Nm_CarWakeUpIndication.		
Multiplicity	01		
Туре	EcucFunctionNameDef		
Default Value			
Regular Expression			
Post-Build Variant	false		
Multiplicity			
Post-Build Variant Value	false		
Multiplicity Configuration Class	Pre-compile time         X         VARIANT-PRE-COMPILE		
	Link time	Х	VARIANT-LINK-TIME
	Post-build time	-	
Value Configuration Class	Pre-compile time         X         VARIANT-PRE-COMPILE		
	Link time X VARIANT-LINK-TIME		
	Post-build time –		
Scope / Dependency	scope: local dependency: only available if NmCarWakeUpRxEnabled == TRUE		

Name	NmCarWakeUpRxEnabled [ECUC_Nm_00235]
Parent Container	NmGlobalFeatures
Description	Enables or disables CWU detection. FALSE - CarWakeUp not supported TRUE - CarWakeUp supported
Multiplicity	1
Туре	EcucBooleanParamDef
Default Value	false
Post-Build Variant	false
Value	



Value Configuration Class	Pre-compile time	Х	VARIANT-PRE-COMPILE
	Link time	Х	VARIANT-LINK-TIME
	Post-build time	—	
Scope / Dependency	scope: local		

Name	NmComControlEnabled [ECUC_Nm_00210]			
Parent Container	NmGlobalFeatures			
Description	Pre-processor switch for ena	ubling	the Communication Control support.	
Multiplicity	1			
Туре	EcucBooleanParamDef	EcucBooleanParamDef		
Default Value				
Post-Build Variant Value	false			
Value Configuration Class	Pre-compile time         X         All Variants			
	Link time –			
	Post-build time –			
Scope / Dependency	scope: local			

Name	NmCoordinatorSupportEnabled [ECUC_Nm_00206]			
Parent Container	NmGlobalFeatures			
Description	Pre-processor switch for ena	Pre-processor switch for enabling NM Coordinator support.		
Multiplicity	1	1		
Туре	EcucBooleanParamDef			
Default Value	false	false		
Post-Build Variant Value	false	false		
Value Configuration Class	Pre-compile time         X         All Variants			
	Link time	Link time –		
	Post-build time –			
Scope / Dependency	scope: local dependency: Only valid if at least one NM channel exists which has NmPassiveModeEnabled set to FALSE.			

Name	NmCoordinatorSyncSupport [ECUC_Nm_00240]				
Parent Container	NmGlobalFeatures				
Description	Enables/disables the coordir	nator	synchronisation support.		
Multiplicity	1	1			
Туре	EcucBooleanParamDef				
Default Value					
Post-Build Variant Value	false				
Value Configuration Class	Pre-compile time         X         VARIANT-PRE-COMPILE				
	Link time X VARIANT-LINK-TIME				
	Post-build time	-			



Scope / Dependency	scope: local dependency: NmCoordinatorSyncSupport shall only be valid if
	NmCoordinatorSupportEnabled is TRUE.

Name	NmGlobalCoordinatorTime [ECUC_Nm_00237]			
Parent Container	NmGlobalFeatures			
Description	This parameter defines the maximum shutdown time of a connected and coordinated NM-Cluster. Note:This includes nested connections.			
Multiplicity	01			
Туре	EcucFloatParamDef			
Range	[0 INF]			
Default Value				
Post-Build Variant Multiplicity	false			
Post-Build Variant Value	false			
Multiplicity Configuration Class	Pre-compile time         X         All Variants			
	Link time	-		
	Post-build time	-		
Value Configuration Class	Pre-compile time         X         All Variants			
	Link time –			
	Post-build time –			
Scope / Dependency	scope: local dependency: NmGlobalCoordinatorTime shall only be valid if NmCoordinatorSupportEnabled is TRUE.			

Name	NmPduRxIndicationEnabled [ECUC_Nm_00214]			
Parent Container	NmGlobalFeatures			
Description	Pre-processor switch for ena	bling t	he PDU Rx Indication.	
Multiplicity	1			
Туре	EcucBooleanParamDef	EcucBooleanParamDef		
Default Value				
Post-Build Variant	false			
Value				
Value Configuration	Pre-compile time	X	All Variants	
Class				
	Link time –			
	Post-build time	-		
Scope / Dependency	scope: local			



Name	NmRemoteSleepIndEnabled [ECUC_Nm_00207]		
Parent Container	NmGlobalFeatures		
Description	Pre-processor switch for enabling Remote Sleep Indication support. This feature is required for a Gateway or Nm Coordinator functionality. Note that this feature should not be used if all NM channels have Passive Mode enabled.		
Multiplicity	1		
Туре	EcucBooleanParamDef		
Default Value			
Post-Build Variant Value	false		
Value Configuration Class	Pre-compile time         X         All Variants		
	Link time –		
	Post-build time –		
Scope / Dependency	scope: local dependency: If NmCoordinatorSupportEnabled == TRUE then NmRemoteSleepIndEnabled = TRUE		

Name	NmStateChangeIndEnabled [ECUC_Nm_00215]		
Parent Container	NmGlobalFeatures		
Description	Pre-processor switch for enabling the Network Management state change notification.		
Multiplicity	1		
Туре	EcucBooleanParamDef		
Default Value			
Post-Build Variant Value	false		
Value Configuration	Pre-compile time	Х	All Variants
Class			
	Link time –		
	Post-build time –		
Scope / Dependency	scope: local		

Name	NmUserDataEnabled [ECUC_Nm_00211]			
Parent Container	NmGlobalFeatures			
Description	Pre-processor switch for ena	abling	User Data support.	
Multiplicity	1			
Туре	EcucBooleanParamDef	EcucBooleanParamDef		
Default Value				
Post-Build Variant	false			
Value				
Value Configuration	Pre-compile time	X	All Variants	
Class				
	Link time –			
	Post-build time –			
Scope / Dependency	scope: local			



# **10.4 Channel configurable parameters**

# 10.4.1 NmChannelConfig

SWS Item	[ECUC_Nm_00197]
Container Name	NmChannelConfig
Parent Container	Nm
Description	This container contains the configuration (parameters) of the bus channel(s). The channel parameter shall be harmonized within the whole communication stack.
Configuration Parameters	3

Name	NmActiveCoordinator [ECUC_Nm_00236]				
Parent Container	NmChannelConfig				
Description	This parameter indicates whether a NM channel - part of a Nm Coordination cluster - will be coordinated actively (NmActiveCoordinator = TRUE) or passively (NmActiveCoordinator = FALSE).				
Multiplicity	01				
Туре	EcucBooleanParamDef				
Default Value					
Post-Build Variant Multiplicity	false				
Post-Build Variant Value	false				
Multiplicity Configuration Class	Pre-compile time         X         All Variants				
	Link time –				
	Post-build time –				
Value Configuration Class	Pre-compile time         X         All Variants				
	Link time	_			
	Post-build time	-			
Scope / Dependency	scope: local dependency: If the NmCoordinatorSyncSupport is set to true this feature is available. Only one channel per Coordination cluster can have NmActiveCoordinator = FALSE. This parameter is mandatory if this channel belongs to a Coordination cluster (see ECUC_Nm_00221). Value cannot be set to FALSE in case BusNmType is set to NM_BUSNM_LOCALNM (i.e. no passive coordination for this type).				



Name	NmChannelSleepMaster [ECUC_Nm_00227]				
Parent Container	NmChannelConfig				
Description	This parameter shall be set to indicate if the sleep of this network can be absolutely decided by the local node only and that no other nodes can oppose that decision.				
	If this parameter is set to TRUE, the Nm shall assume that the channel is always ready to go to sleep and that no calls to Nm_RemoteSleepIndication or Nm_RemoteSleepCancellation will be made from the <busnm> representing this channel. If this parameter is set to FALSE, the Nm shall not assume that the network is ready to sleep until a call has been made to Nm_RemoteSleepCancellation.</busnm>				
Multiplicity	1				
Туре	EcucBooleanParamDef				
Default Value					
Post-Build Variant Value	false				
Value Configuration Class	Pre-compile time         X         VARIANT-PRE-COMPILE				
	Link time X VARIANT-LINK-TIME				
	Post-build time –				
Scope / Dependency	scope: local dependency: If the parameter NmCoordClusterIndex is not defined, this parameter is not valid.				

Name	NmComUserDataSupport [ECUC_Nm_00241]				
Parent Container	NmChannelConfig				
Description	This parameter indicates whether on a NM channel user data is accessed via Com signals or by SetUserData API.				
Multiplicity	01				
Туре	EcucBooleanParamDef				
Default Value	false				
Post-Build Variant Multiplicity	false				
Post-Build Variant Value	false				
Multiplicity Configuration Class	Pre-compile time         X         All Variants				
	Link time	Link time –			
	Post-build time	-			
Value Configuration Class	Pre-compile time	X	All Variants		
	Link time –				
	Post-build time –				
Scope / Dependency	scope: local dependency: NmComUserDataSupport shall be equal to <bus>NmComUserDataSupport</bus>				



Name	NmCoordClusterIndex [ECUC_Nm_00221]			
Parent Container	NmChannelConfig			
Description	If this parameter is undefined for a channel, the corresponding bus does not belong to an NM coordination cluster.			
Multiplicity	01			
Туре	EcucIntegerParamDef			
Range	0255			
Default Value				
Post-Build Variant Multiplicity	false			
Post-Build Variant Value	false			
Multiplicity Configuration Class	Pre-compile time         X         VARIANT-PRE-COMPILE			
	Link time X VARIANT-LINK-TIME			
	Post-build time	-		
Value Configuration Class	Pre-compile time         X         VARIANT-PRE-COMPILE			
	Link time X VARIANT-LINK-TIME			
	Post-build time –			
Scope / Dependency	scope: local			
	dependency: If NmCoordClusterIndex is defined than NmPassiveModeEnabled has to be FALSE for this channel.			

Name	NmPassiveModeEnabled [ECUC_Nm_00242]			
Parent Container	NmChannelConfig			
Description	This parameter indicates whether a NM channel is active,e.g. can request communication and keep the bus awake, or passive, e.g. can just be woken up and kept awake by other ECUs.			
Multiplicity	1	1		
Туре	EcucBooleanParamDef			
Default Value				
Post-Build Variant Value	false			
Value Configuration Class	Pre-compile time         X         All Variants			
	Link time	-		
	Post-build time –			
Scope / Dependency	scope: local dependency: if ComMNmVariant == FULL then NmPassiveModeEnabled = FALSE; NmPassiveModeEnabled shall be equal to <bus>NmPassiveModeEnabled</bus>			

Name	NmStateReportEnabled [ECUC_Nm_00231]
Parent Container	NmChannelConfig
Description	Specifies if the NMS shall be set for the corresponding network. false: No NMS shall be set true: The NMS shall be set
Multiplicity	1
Туре	EcucBooleanParamDef
Default Value	



Post-Build Variant Value	false			
Value Configuration Class	Pre-compile time     X     All Variants			
	Link time –			
	Post-build time	-		
Scope / Dependency	scope: local dependency: only available if NmStatChangeIndEnabled and NmComUserDataSupport are configured to TRUE.			

Name	NmCurshusni-ingNetuerly [ECHC, Nm, 00000]				
	NmSynchronizingNetwork [ECUC_Nm_00223]				
Parent Container	NmChannelConfig				
Description	If this parameter is true, then this network is a synchronizing network for the NM coordination cluster which it belongs to. The network is expected to call Nm_SynchronizationPoint() at regular intervals.				
Multiplicity	1				
Туре	EcucBooleanParamDef				
Default Value					
Post-Build Variant Value	false				
Value Configuration Class	Pre-compile time         X         VARIANT-PRE-COMPILE				
	Link time X VARIANT-LINK-TIME				
	Post-build time	-			
Scope / Dependency	scope: local dependency: If the parameter NmCoordClusterIndex is not defined, this parameter is not valid. Only one network can be configured as synchronizing network (NmSynchronizingNetwork = TRUE) per coordination cluster (same NmCoordClusterIndex value per channel). NmSynchronizingNetwork can only be set to true if NmActiveCoordinator is true for all networks which have the same NmCoordClusterIndex.				

Name	NmComMChannelRef [ECUC_Nm_00217]		
Parent Container	NmChannelConfig		
Description	Reference to the correspond	ling (	ComM Channel.
Multiplicity	1		
Туре	Symbolic name reference to ComMChannel		
	false		
Post-Build Variant Value			
Value Configuration Class	Pre-compile time         X         VARIANT-PRE-COMPILE		
	Link time X VARIANT-LINK-TIME		
	Post-build time	_	
Scope / Dependency	scope: local		



Name	NmStateReportSignalRef [ECUC Nm 00232]				
Parent Container	NmChannelConfig				
Description	Reference to the signal for setting the NMS by calling				
	Com_SendSignal for the res	Com_SendSignal for the respective channel.			
Multiplicity	01				
Туре	Symbolic name reference to	Con	nSignal		
Post-Build Variant	false	false			
Multiplicity					
Post-Build Variant	false				
Value					
Multiplicity	Pre-compile time	Pre-compile time X All Variants			
Configuration Class					
	Link time –				
	Post-build time	Post-build time –			
Value Configuration	Pre-compile time	Х	All Variants		
Class					
	Link time	Link time –			
	Post-build time	-			
Scope / Dependency	scope: local dependency: Signal must be configured in COM. Only available if NmStateReportEnabled == true				

Included Containers				
Container Name Multiplicity Scope / Dependency		Scope / Dependency		
NmBusType	1			



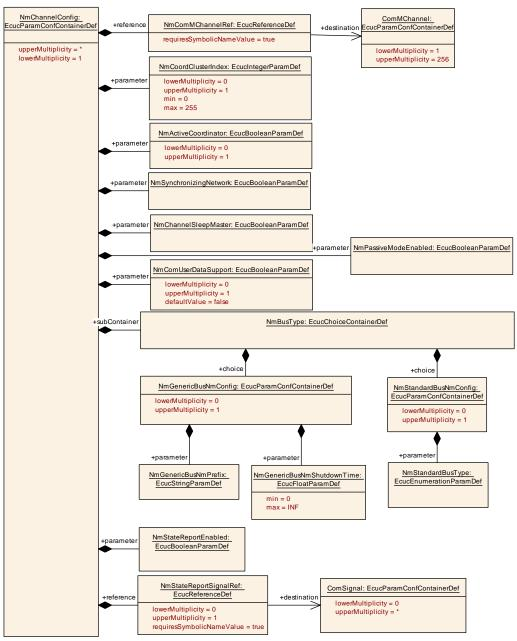


Figure 10.4: NmChannelConfig overview

# 10.4.2 NmBusType

SWS Item	[ECUC_Nm_00218]		
Container Name	NmBusType		
Parent Container	NmChannelConfig		
Description			
Configuration Parameters			



Container Choices				
Container Name	Multiplicity	Scope / Dependency		
NmGenericBusNmConfig	01			
NmStandardBusNm Config	01			

# 10.4.3 NmGenericBusNmConfig

SWS Item	[ECUC_Nm_00225]		
Container Name	NmGenericBusNmConfig		
Parent Container	NmBusType		
Description			
Configuration Parameters			

Name	NmGenericBusNmPrefix [ECUC_Nm_00219]		
Parent Container	NmGenericBusNmConfig		
Description	The prefix which identifies the generic <busnm>. This will be used to determine the API name to be called by Nm for the provided interfaces of the <busnm>. This string will used for the module prefix before the "_" character in the API call name.</busnm></busnm>		
Multiplicity	1		
Туре	EcucStringParamDef		
Default Value			
Regular Expression			
Post-Build Variant Value	false		
Value Configuration Class	Pre-compile time	X	VARIANT-PRE-COMPILE
	Link time	Х	VARIANT-LINK-TIME
	Post-build time	-	
Scope / Dependency	scope: local		

Name	NmGenericBusNmShutdownTime [ECUC_Nm_00239]			
Parent Container	NmGenericBusNmConfig			
Description	This parameter shall be used to calculate shutdown delay time.			
Multiplicity	1			
Туре	EcucFloatParamDef			
Range	[0 INF]			
Default Value				
Post-Build Variant	false			
Value				
Value Configuration	Pre-compile time	X	VARIANT-PRE-COMPILE	
Class				
	Link time	Х	VARIANT-LINK-TIME	
	Post-build time	_		
Scope / Dependency	scope: local			



### 10.4.4 NmStandardBusNmConfig

SWS Item	[ECUC_Nm_00226]	
Container Name	NmStandardBusNmConfig	
Parent Container	NmBusType	
Description		
Configuration Parameters		

Name	NmStandardBusType [ECUC_Nm_00220]			
Parent Container	NmStandardBusNmConfig			
Description	Identifies the bus type of the channel for standard AUTOSAR <busnm>s and is used to determine which set of API calls to be called by Nm for the <busnm>s. Note: The Ethernet bus' NM is UdpNm !</busnm></busnm>			
Multiplicity	1			
Туре	EcucEnumerationParamDef			
Range	NM_BUSNM_CANNM	CAN bus		
	NM_BUSNM_FRNM	FlexRay bus		
	NM_BUSNM_J1939NM	J1939 bus (address claiming)		
	NM_BUSNM_LOCALNM	Local Bus (e.g. LIN bus) Ethernet bus (using UDP)		
	NM_BUSNM_UDPNM			
Post-Build Variant Value	false			
Value Configuration Class	Pre-compile time	X	VARIANT-PRE-COMPILE	
	Link time	Х	VARIANT-LINK-TIME	
	Post-build time	-		
Scope / Dependency	scope: local dependency: Configuring value to NM_BUSNM_LOCALNM is only allowed if NmCoordClusterIndex for the corresponding channel is defined (i.e channel is coordinated).			

**No Included Containers** 

# 10.5 Published Information

For details refer to the chapter 10.3 "Published Information" in [2, SWS\_BSWGeneral].



# A Not applicable requirements

[SWS Nm 00999] Not applicable requirements [These requirements are not applicable to this specification. | (SRS Nm 00043, SRS Nm 00052, SRS Nm -00053, SRS Nm 00054, SRS Nm 00137, SRS Nm 00142, SRS Nm 00143, SRS Nm 00144, SRS Nm 00145, SRS Nm 00146, SRS Nm 00147, SRS Nm -00148, SRS Nm 02509, SRS Nm 02510, SRS Nm 02517, SRS Nm 02518, SRS Nm 02519, SRS Nm 02520, SRS Nm 02521, SRS Nm 02522, SRS Nm -02523. SRS Nm 02524. SRS Nm 02525. SRS Nm 02526. SRS Nm 02527. SRS Nm 02528, SRS Nm 02529, SRS Nm 02530, SRS Nm 02531, SRS Nm -02532, SRS Nm 02533, SRS Nm 02534, SRS BSW 00004, SRS BSW 00005, SRS BSW 00006, SRS BSW 00007, SRS BSW 00009, SRS BSW 00010, SRS -BSW 00158. SRS BSW 00160, SRS BSW 00161, SRS BSW 00162. SRS -BSW 00164. SRS BSW 00167, SRS BSW 00168. SRS BSW 00170. SRS -BSW 00172. SRS BSW 00300. SRS BSW 00302. SRS BSW 00304. SRS -BSW 00305. SRS BSW 00306. SRS BSW 00307. SRS BSW 00308. SRS -BSW\_00309, SRS\_BSW\_00310, SRS BSW 00312, SRS BSW 00314, SRS -SRS BSW 00321, BSW 00318. SRS BSW 00325. SRS BSW 00328. SRS -BSW 00331, SRS BSW 00334, SRS BSW 00335, SRS BSW 00336, SRS -BSW 00339, SRS BSW 00341, SRS BSW 00342, SRS BSW 00343, SRS -SRS BSW 00347, SRS BSW 00350, SRS BSW 00351. BSW 00346, SRS -BSW 00360. SRS BSW 00361. SRS BSW 00371. SRS BSW 00374. SRS -BSW 00375, SRS BSW 00377. SRS BSW 00378. SRS BSW 00379. SRS -BSW 00380, SRS BSW 00383. SRS BSW 00388. SRS BSW 00389. SRS -SRS BSW 00392, BSW 00390, SRS BSW 00393, SRS BSW 00394, SRS -BSW 00395, SRS BSW 00397, SRS BSW 00398, SRS BSW 00399, SRS -SRS BSW 00401. SRS BSW 00402. SRS BSW 00403. SRS -BSW 00400. BSW 00404, SRS BSW 00406, SRS BSW 00408, SRS BSW 00409, SRS -BSW 00410. SRS BSW 00411. SRS BSW 00413. SRS BSW 00415. SRS -BSW 00416. SRS BSW 00417. SRS BSW 00422. SRS BSW 00423. SRS -BSW 00424, SRS BSW 00426, SRS BSW 00427, SRS BSW 00428, SRS -BSW 00429, SRS BSW 00432, SRS BSW 00433, SRS BSW 00437, SRS -BSW 00438, SRS BSW 00439, SRS BSW 00440, SRS BSW 00441, SRS -BSW 00447, SRS BSW 00448. SRS BSW 00449. SRS BSW 00451. SRS -BSW 00452, SRS BSW 00453, SRS BSW 00454, SRS BSW 00456, SRS -BSW 00457, SRS BSW 00458, SRS BSW 00459, SRS BSW 00460, SRS -BSW 00461. SRS BSW 00462. SRS BSW 00463. SRS BSW 00464. SRS -BSW 00465, SRS BSW 00466, SRS BSW 00467. SRS BSW 00469. SRS -BSW 00470, SRS\_BSW\_00471, SRS BSW 00472, SRS BSW 00473, SRS -BSW 00396. SRS BSW 00477. SRS BSW 00479. SRS BSW 00480. SRS -BSW 00481)